



Looking ahead

Agenda of today

- Strategic update
- **2** CFO priorities
- **3** Financial update
- 4 Guidance
- 5 Q&A

The eyewear market and Mister Spex's position

Eyewear market



Concentration of the industry has continued

~200 stand alone opticians close every year²

Further polarization of the market towards economy and luxury, squeezing the midscale segment



Mister Spex

+6% Revenue growth (+12% in Prescription and Sun)

+1% in Orders and -2% in Units (+4% in Units for Prescription and Sun)

+7% in Average Order Value (+8% in Prescription and +10% in Sun)

Positive Adjusted EBITDA

+€ 9 million improvement YoY +435 bps in Adjusted EBITDA Margin improvement

>150 Brands and >2,700 Boutique and Own Brand SKUs



^{1.} Germany, net sales for prescription glasses and sunglasses, based on GfK 2. Refer to slide 33 for more information

Mister Spex is a unique brand with 15-year history and a strong competitive position



Omnichannel model

10 Countries and 75 Stores Network of >320 Partner Opticians

Brand expertise

>150 Brands 16% Own Brand share 18% Boutique share¹

Tech capabilities


Recommendation Tools ChatBot 3D Face Scanning

People

1,293 Employees 62 Nationalities 70 Optician trainees



The journey of Mister Spex in the last years...



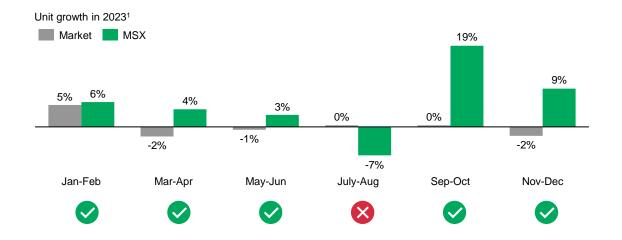
Building store network on top of robust IT platform, driving synergies and benefitting from high awareness

Focusing on our brand promise of perfect frame for every face and perfect lens for every eye

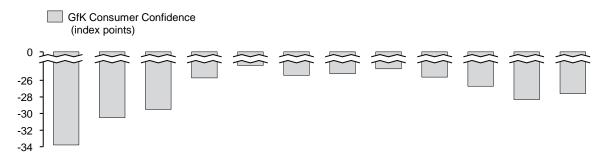
Embedding cost consciousness inside the organization without losing entrepreneurial spirit and ability to move fast



...drove consistent outperformance...

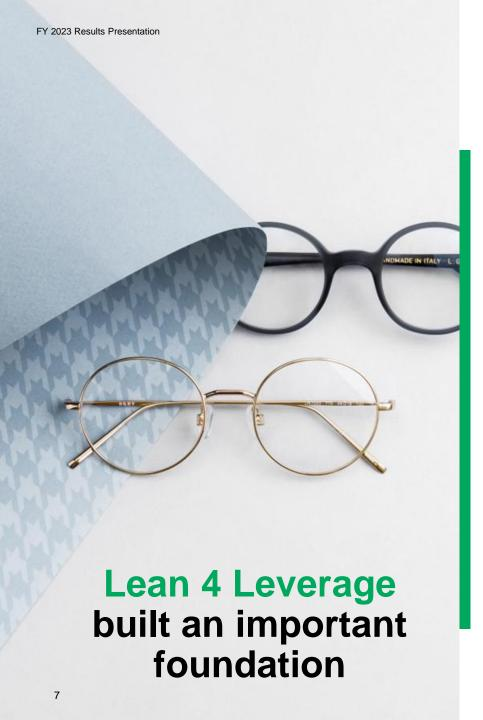


...despite continuously negative Consumer Sentiment



1. Market data for independent optical retail of frames, excluding lenses; MSX data including lenses Source: GfK Panel Report Optics Total DE (Last update: January 2024)





Drive growth in core

- +3% LfL Growth
- Higher labor flexibilization
- New personnel planning tool
- Sales training for all store employees

Gross margin focus

- Reduced **discounts by 140 bps** and selective price increases
- Actively steering for prescription and sunglasses
- Growing boutique share to 18%

What have we achieved in 2023 with Lean 4 Leverage

Leaner organization

- Lean management implemented
- >50% of Employees in the HQ trained
- Reduction in other operating expenses and especially external services

Personalization

- The iOS app on the App Store now enables precise face measurements
- Mister Spex EyeD (bespoke 3D printed frames) now in all German stores





Moving on to our next chapter of excellence

Four pillar strategy to drive longterm growth



Simplicity

organization supports

Customer centricity

Lean process within the Core of business model and brand efficient customer journeys

Optical expertise

Fuel our image with trust and expertise


Fashion and style

Curated assortment, strategic collaborations and personalized recommendations

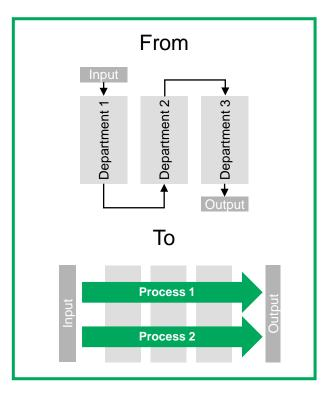


We have already started to simplify

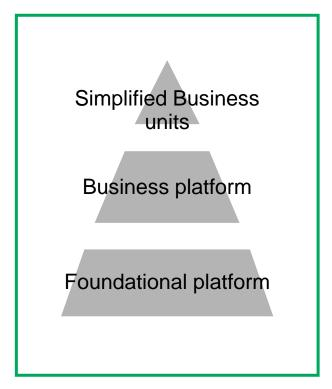
Customer led processes



Lean 4 Leverage process management



Platform operating model





Customer focus over 15 years results in ...

Overall superior experience

47%

Enjoy buying glasses at Mister Spex vs 36% for the market

" Very convenient and relaxed experience"

High repurchase intention and repurchase rate

59%

Will "definitely" purchase again at Mister Spex vs 54% with the next closest competitor

35%

Buy prescription glasses every 1-2 years vs 28% for the wider market

"Really stylish well-made glasses, I could not be more pleased"

Wide range of eyewear styles

48% vs 33% (Ø)

Consider that Mister Spex excels in offering wide selection of models, shapes and colors while allowing to do everything online

"I love my Glasses.
They are so **beautiful** and **unique** and also so light and comfortable"

Trustpilot



Optical expertise is at the core of our promise



Knowledgeable and trained employees

Innovative technology with wide lens offering

Clear, customer-focused communication with relevant product details



Advancing Fashionable Eyewear in the Market




Strategically bolster own brands while staying attuned to boutique and luxury trends

Staying ahead with fashion trends, providing personalized consultations

Exclusive eyewear collections and collaborations

20 collaborations in 2023





Key takeaways

With Mister Spex the customer gets...



...highest level of frame and lens personalization, including Mister Spex EyeD




...outstanding explanation and visualization to support in decision making



...comprehensive set of omnichannel features



...widest and most fashion forward eyewear assortment



Looking ahead

Agenda of today

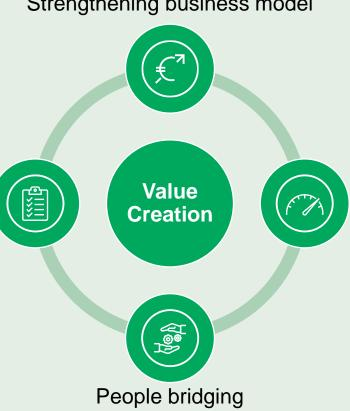
- Strategic update
- **2 CFO** priorities
- **3** Financial update
- 4 Guidance
- 5 Q&A

First impressions and priorities

Structure / Processes /

Efficiencies

Profitable Growth – Strengthening business model



Liquidity and strong balance sheet create financial headroom

Strategy and Execution

Delivering on promises despite external headwinds



NET REVENUE GROWTH

+6%

LfL: +3% +8 new stores



ADJUSTED EBITDA

€ 0.9m

Significant improvement in store profitability has been achieved



CASH & CASH EQUIVALENTS

€ 111m

Net working capital improvement



Net revenue driven by both channels

Net revenue

+6%

Online growth

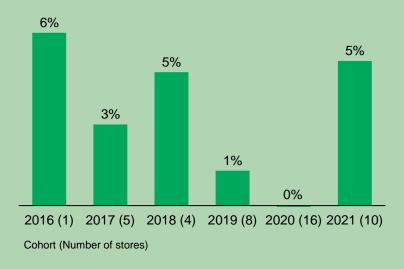
Positive

LFL Growth

+3%

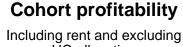


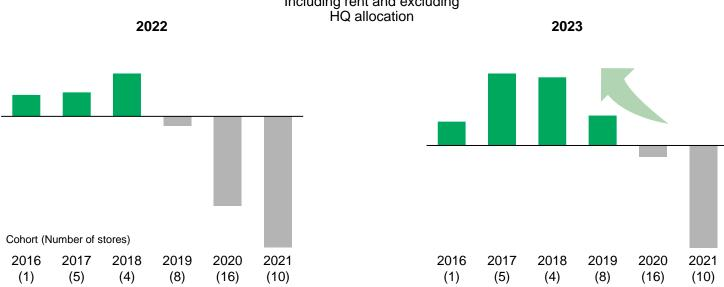
Store Cohort Revenue Growth in 2023



- Good momentum across majority of cohorts
- Despite a reduction of promotional activity and continued low consumer sentiment, Germany continued to deliver positive LFL growth of 2%
- The development is supported by strong brand momentum and increasing number of trainings
- International segment grew by 8%

Making strides in significantly improving profitability



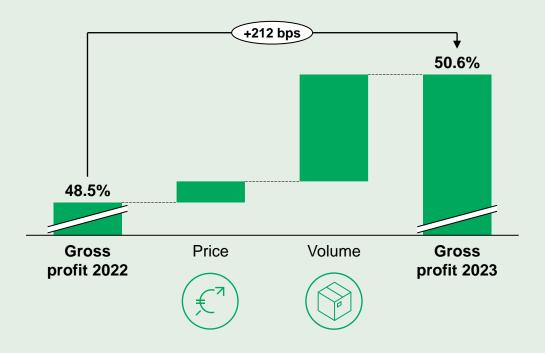


Focused Efforts: Enhancing Profitability of Newer Cohorts

- Drivers behind **profitability improvement**:
 - Sales increases and store maturity
 - Lean 4 Leverage measures like staff flexibilization, gross margin focus and lean management
 - Dedicated spot-on measures like adjusting store teams

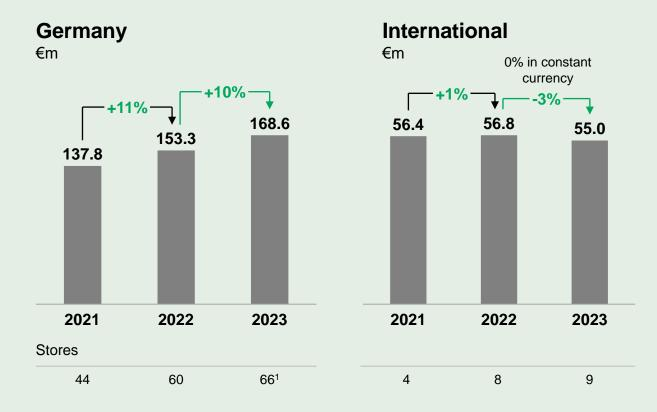
Gross margin focus

Gross Margin improved by 212 bps due to improved mix and substantial volume growth



Germany continues the double-digit growth

Net revenue



What we have delivered

- We have opened 7 stores in Germany and 1 in Austria
- In 2023, the online market in Germany declined by approximately 12%². However, we managed to achieve positive online growth for the year.

What is ahead of us

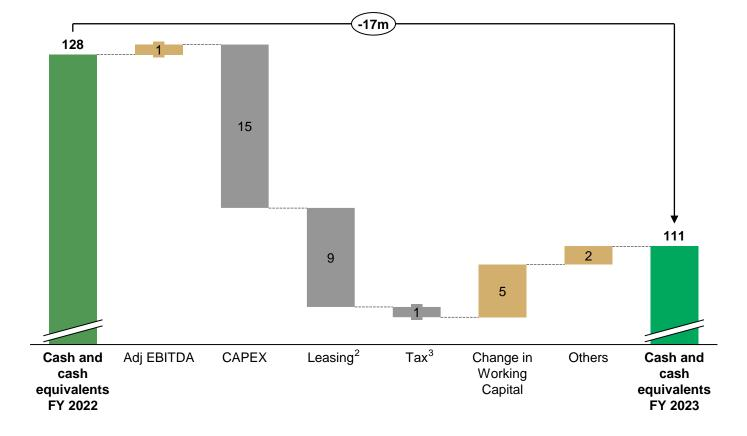
- Germany will remain to be in focus
- International portfolio will be continuously reviewed and analyzed

1. 1 store closure in Hamburg, all employees were relocated to another store. 2. Based on bevh - Der E-commerce Verband



Cash and equivalents of €111m

(In €m)



1. Free cash flow is defined as net cash generated from Operating activities less capital expenditures plus cash inflows from disposal of fixed assets and including cash outflows for lease principal payments and other lease related items. 2. incl. IFRS 16 and Sale- Leaseback 3. Capital gains from money market deposits 2023

- The company reached Free Cash Flow break-even in Q2, supported by strong trading and working capital management
- In 2023 Mister Spex has significantly improved free cash flow from € -25 million in 2022 to € -18¹ million in 2023

Improving gross margin and cost consciousness

	2022	2023	Change	Q4 2022	Q4 2023	Change
Gross Profit Margin	48.5%	50.6%	2.1pp	51.9%	56.4%	4.5pp
Personnel expense	(27.5)%	(27.7)%	(0.2)pp	(33.2)%	(31.2)%	2.0pp
Marketing expense	(12.2)%	(11.1)%	1.1pp	(10.2)%	(9.7)%	0.5pp
Other operating expense	(18.1)%	(16.7)%	1.4pp	(21.6)%	(20.4)%	1.1pp
EBITDA	(5.7)%	(2.1)%	3.6pp	(8.7)%	(2.7)%	6.0pp
Adjusted EBITDA	(3.9)%	0.4%	4.3pp	(8.5)%	0.0%	8.4pp

2023

Gross margin: strong increased driven by price increases and positive mix

Personnel: roughly flat despite new stores. In absolute terms, expense increased by 7%, including ~3% salary adjustment

Marketing: strong improvement carried from H1. The costs decreased by 3%

Other operating expenses: lower usage of external services because of lean management, trainings and better planning. Improved unit economics (AOV) supported freight and fulfillment costs

Adjusted EBITDA: ~€ 9 million improvement year-on-year



Targeting another year of profitable growth





The outlook is based on the assumption of a constant business portfolio and a stable exchange rate

Guidance assumptions

- Mister Spex closes 2023 with solid momentum and enters 2024 with a portfolio of growth initiatives
- The macroeconomic outlook for 2024 remains however uncertain continued low consumer sentiment impacts overall demand patterns
- Germany will be the primary driver of sales growth in 2024
- Continuation of the Lean 4 Leverage efficiency program. This will be the foundation for sustainable profitable growth

Growing margins and improving cash generation profile

Financial ratios	FY 2022	FY 2023	FY 2024	Comments
Revenue	€ 210m	€ 223m	Low to mid-single digit percentage range	Germany will be the primary driver of sales growth. International segment, is expected to be roughly at the level of 2023 overall.
Gross profit	48.5%	50.6%	Improve	Driven by pricing, product mix as well as boutique and own brand assortment
Personnel expense	-27.5%	-27.7%	Improve	Striking balance between expansion and store portfolio rationalization while continuing to increase staffing efficiencies
Marketing expense	-12.5%	-11.1%	Roughly flat	Focus on improving marketing efficiency while continuing to grow
Other operating expense	-18.5%	-16.7%	Roughly flat	 Revenue growth combined with strict cost consciousness to drive operating leverage
Adjusted EBITDA	-3.9%	0.4%	Low single-digit percentage range	 All measures above and Lean 4 Leverage will continue to improve profitability
Free Cash Flow	€ -25m	€ -18m	Improve	Aiming for sustainable positive free cash flow generation // Approaching positive FCF in the next two years
Capex	~19	~15	~13	 Up to 5 new stores in 2024 and selective store closures Reduced CAPEX Intensity
Inventory	30	32	~27	Further optimization
Cash and cash equivalents	128	111	>90	

Outlook is based on constant currency and no changes to the portfolio





Looking ahead

Reporting

8 May Q1 2024 financial results

29 August H1 2024 financial results

14 November Q3 2024 financial results

Conferences and roadshows

27 March Bryan Garnier roadshow (virtual)

28 March Company roadshow (virtual)

23 April 10. Quirin Champions Conference (Frankfurt)



Appendix



Latest store opening



Rostock - Kröpeliner Str. 57



Consolidated statement of profit or loss

Consolidated statement of profit or loss

in € k	Note	2023	2022	Change
Revenue	1.	223,530	210,067	6%
Other own work capitalized		4,826	6,845	-29%
Other operating income	3.	1,507	819	84%
Total operating performance		229,863	217,731	6%
Cost of materials	10.	-110,373	-108,182	2%
Personnel expenses	2., 14.	-61,970	-57,822	7%
Other operating expenses	3.	-62,213	-63,701	-2%
Earnings before interest, taxes, depreciation and amortization (EBITDA)		-4,693	-11,974	-61%
Depreciation, amortization and impairment and reversals of impairment	6., 7., 8., 16.	-43,026	-29,847	44%
Earnings before interest and taxes (EBIT)		-47,720	-41,821	14%
Finance income	4.	3,898	1,470	>100%
Finance costs	4.	-4,318	-4,065	6%
Financial result		-421	-2,595	-84%
Share of results of associates		0	-302	>100%
Earnings before taxes (EBT)		-48,141	-44,718	8%
Income taxes	5.	256	-209	>100%
Loss for the period		-47,884	-44,927	7%
Thereof loss attributable to the shareholders of Mister Spex SE		-47,884	-44,927	7%
Basic and diluted earnings per share (in €)	26.	-1.45	-1.33	-19%

Consolidated statement of comprehensive income

in € k	2023	2022	
Loss for the period	-47,884	-44,927	7%
Other comprehensive income/loss to be reclassified to profit or loss in subsequent periods			
Exchange differences on translation of foreign financial statements	-160	-307	-48%
Other comprehensive income/loss	-160	-307	-48%
Total comprehensive loss	-48,044	-45,234	6%
Thereof loss attributable to the shareholders of Mister Spex SE	-48,044	-45,234	6%





Consolidated statement of cash flows

Consolidated statement of cash flows

in€k	Note	2023	2022
Operating activities			
Loss for the period		-47,884	-44,927
Adjustments for:			
Finance income	4.	-3,898	-1,470
Finance costs	4.	4,313	4,065
Income tax income	5.	-256	209
Amortization and impairment of intangible assets	6.	7,468	7,932
Depreciation and impairment of property, plant and equipment	7.	8,402	6,335
Depreciation and impairment of right-of- use assets	16.	18,996	13,423
Impairment of goodwill	6.	8,160	2,158
Non-cash expenses for share-based payments and remeasurement of financial liabilities	15	2.215	1,246
Increase (+)/decrease (-) in non-current provisions	18.	275	1,213
Increase (-)/decrease (+) in inventories	10.	-2,457	-6,890
Increase (-)/decrease (+) in other assets	11.	4,362	2,957
Increase (+)/decrease (-) in trade payables and other liabilities	15.,17.	7,168	-5,855
Share of results of associates		0	302
Loss from the deconsolidation of associates		0	674
Income tax paid	5.	-908	-230
Interest paid		-3,263	-2,176
Interest received		3,344	192
Cash flows from operating activities		6,037	-20,842

Consolidated statement of cash flows

in € k	Note	2023	2022
Investing activities			
Purchase of investments in consolidated subsidiaries, net of cash acquired		0	-1,000
Sale of other financial assets		0	24,427
Investments in property, plant and equipment	7.	-7,464	-10,717
Investments in intangible assets	6.	-7,142	-8,959
Cash flows from investing activities		-14,606	3,751
Financing activities			
Cash received from capital increases, net of transaction costs	13.	277	439
Cash received from borrowings	15.	1,941	3,350
Cash outflows from repayment of borrowings	15.	-928	-267
Payment of principal portion of lease liabilities	16.	-9,860	-8,283
Cash flows from financing activities		-8,569	-4,761
Net change in cash		-17,138	-21,852
Cash and cash equivalents at the beginning of the period		127,792	149,644
Cash and cash equivalents at the end of the period		110,654	127,792





Consolidated statement of financial position

Consolidated statement of financial position

in € k	Note	31 Dec 2023	31 Dec 2022
Non-current assets		122.673	120,411
Goodwill	6.	4,669	12,829
Intangible assets	6.	21,412	21,738
Property, plant and equipment	7.	22,845	23,922
Right-of-use assets	16.	69,126	53,193
Other financial assets	9.	4,620	8,729
Current assets		157.751	172,821
Inventories		32,498	30,041
Right of return assets	1.	783	759
Trade receivables	9.	2,213	2,742
Other financial assets	9.	975	868
Other non-financial assets	11.	9,790	10,619
Tax refund claims		838	0
Cash and cash equivalents	12.	110,654	127,792

280,424

293,232

Consolidated	ctatement	of financia	l pocition
Consolidated	ı statemeni	oi iinancia	ai position

in € k	Note	31 Dec 2023	31 Dec 2022
Equity	13.	155,453	201,005
Subscribed capital		34,075	33,866
Capital reserves		329,951	327,668
Other reserves		-1,254	-1,094
Accumulated loss		-207,319	-159,435
Non-current liabilities		77,168	56,736
Provisions	18.	1,839	1,563
Lease liabilities	16.	70,161	50,376
Liabilities to banks	15.	1,120	1,120
Other financial liabilities	15.	3,059	2,462
Other non-financial liabilities	17.	21	42
Deferred tax liabilities	5.	969	1,173
Current liabilities		47,803	35,491
Provisions	18.	1,006	1,054
Trade payables	15.	17,935	12,857
Refund liabilities	15.	1,974	2,166
Lease liabilities	16.	15,328	10,159
Other financial liabilities	15.	2,157	1,433
Contract liabilities	1.	1,821	1,121
Other non-financial liabilities	17.	7,582	6,700
Total equity and liabilities		280,424	293,232



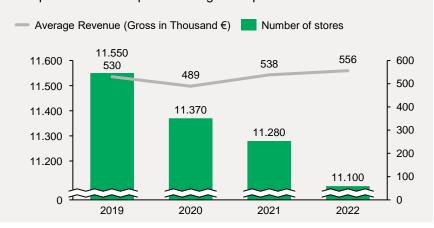


Total assets

Market data



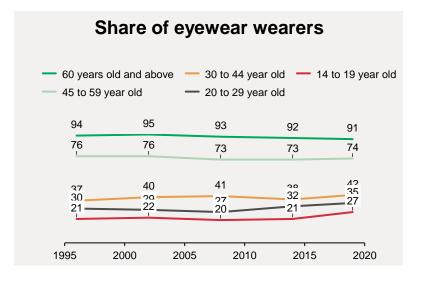
450 businesses have had to close in the last three years. During this time, chain stores have continued to make significant market share compared to the independent single independent retailers.



Number of stores Germany, 20221 Top 10 +338 new shops in 23% 2022 11,100 **Outlets** 77% Others Revenues Average net sales per shop: €1.1 m Others 49% ~€6 bn 51% Top 10 Revenue Net sales of ~€ 330k

Myopia management is increasingly important

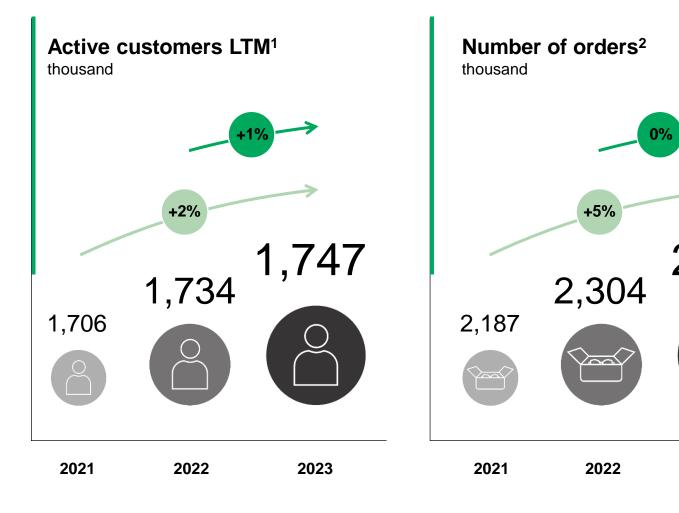
2010: 28% of the population has myopia By 2050 it is expected to be ~50%

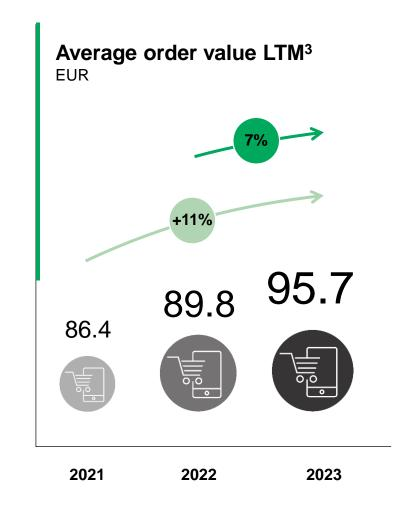




¹ Source: ZVA Branchereport Augernoptik: Märkte, Consumer und Trends 2022|2023

Revenue supported by resilient unit economics...





¹ Customers who ordered in the last 12 months excluding cancellations ² Orders after cancellations and after returns ³ Calculated as revenues divided by number of orders over the last 12 months

2023





