Investor Callon preliminary 2023 figures

Jörg Tewes (CEO) and Jan-Dirk Henrich (CFO)

February 21, 2024



Jörg Tewes, CEO



Jan-Dirk Henrich, CFO

Topics for today

- 1. Business Performance 2023
- 2. Financial Results 2023
- 3. Outlook 2024
- 4. Q&A

Disclaimer

This presentation contains future-oriented, forward-looking statements ("Forward- looking Statements"), estimates, opinions, projections and forecasts representing the current assessments and views with respect to anticipated future performance of Exasol AG. These assessments, views and Forward-looking Statements are subject to changes. There are uncertain conditions that are for the most part difficult to predict and are beyond the control of Exasol AG. Exasol AG is not under any obligation to publish any information resulting in changes in framework conditions or to publish revised information.

The information in this presentation as well as the Forward-looking Statements are of preliminary and abbreviated nature and may be subject to updating, revision and amendment, and such information may change materially. Neither Exasol AG nor any of its directors, officers, employees, agents or affiliates undertakes or is under any duty to update this presentation or to correct any inaccuracies in any such information which may become apparent or to provide any additional information.

The Forward-looking Statements can be identified by the use of forward-looking terminology, including the terms "believes", "estimates", "anticipates", "expects", "intends", "aims", "plans", "predicts", "may", "will" or "should" or, in each case, their negative, or other variations or comparable terminology. These Forward-looking Statements include all matters that are not historical facts. They appear in a number of places throughout this presentation and include statements regarding Exasol's intentions, beliefs or current expectations concerning, among other things, Exasol's prospects, growth, strategies, the industry in which it operates and potential or ongoing acquisitions. By their nature, Forward-looking Statements involve significant risks and uncertainties, because they relate to events and depend on circumstances that may or may not occur in the future. Forward-looking Statements should not be read as guarantees of future performance or results and will not necessarily be accurate indications of whether or not such results will be achieved.

Summary of key points

FINANCIALS 2023

(2023 figures are preliminary and unaudited)

ARR: 41.7 m€ (+18%)

Revenue: 35.4 m€ (+7%)

Adj. EBITDA: -5.4 m€ (2022: -13.4 m€)

Liquid Funds: 13.3 m€ (Dec 31, 2022: 12.7 m€)

- ARR up 18% year-on-year
- After a strong Q4, ARR came in at up at the upper end of guided range
- EBITDA loss reduced by 60% Breakeven in H1 2024
- Gross new ARR well above last year's figures, but also increased churn, particularly in EMEA
- Product launch of Espresso successful with first successes and gradually building of pipeline
- Espresso Al product launch
- Ongoing difficult market environment in EMEA will negatively affect ARR in H1 2024 with still higher churn rates; improvement in H2 based on Espresso and Espresso AI pipeline

Outlook 2024

ARR Growth: Up to 10%

Revenue growth: 10 – 15%

EBITDA: positive

Liquid Funds: > 10m€



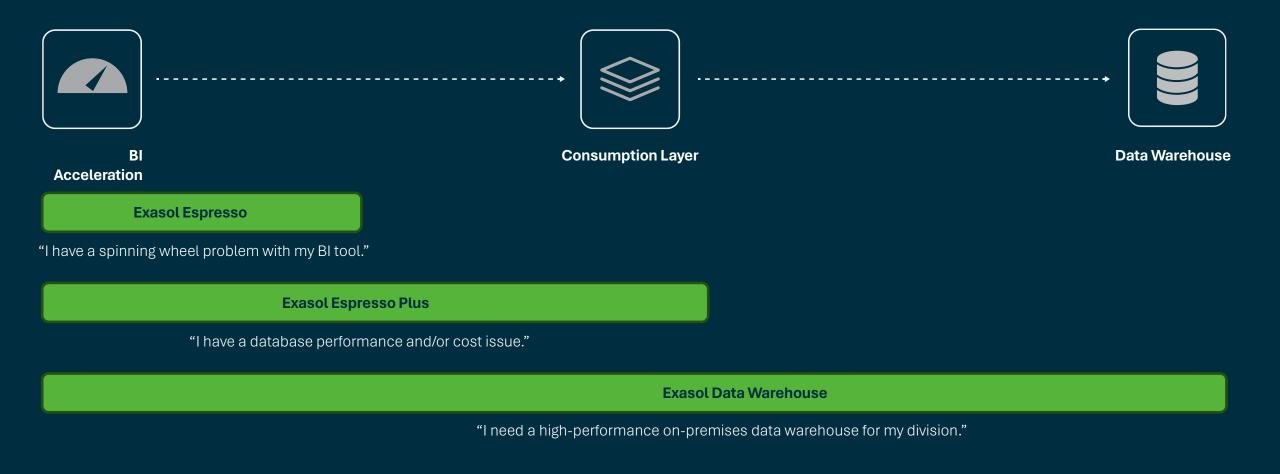
Company Strategy

<i>Mission</i> : What we do	Unlock better insights faster, more efficiently						
<i>Vision:</i> The Future we want to create	Be a leading company helping customers on their analytics journey into an Al-driven world						
Strategy	Focus on our differentiation (Espresso)		Excellence across individuals, teams and company			Expansion into new growth areas (AI and Yotilla)	
<i>Values:</i> How we do it	Build Trust	Love to gro	w Live Custom	er Centricity	Deliver F	Results	Take Ownership
Outcomes	ARR growth	Profitability	New logos	Customer Satisfa	nction Pe	ople engagement	Top talent retention



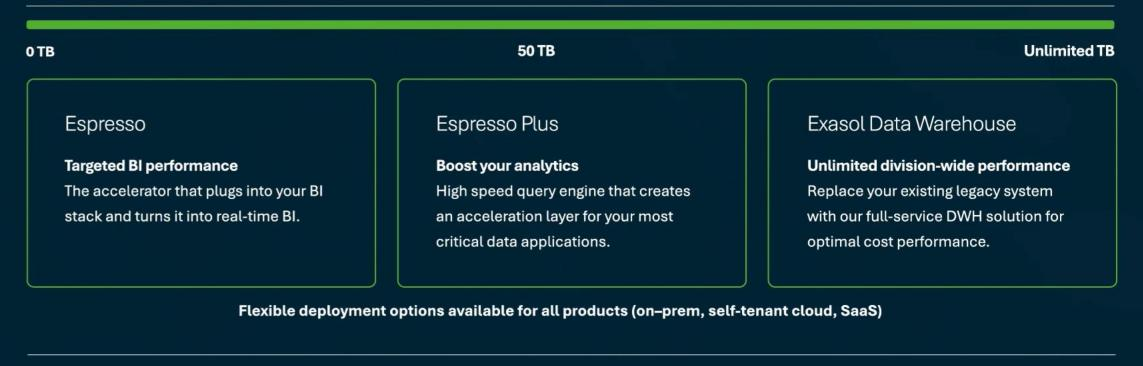
What's your pain point?

Exasol's offerings scale to address our customers' pain points. From BI acceleration to full data warehouse solutions, Exasol's products can help you achieve faster, deeper, and cheaper data analytics.



Analytics Journey

Data Volume





Espresso

No more spinning wheels

Designed for speed from the ground up, Espresso brings an inmemory, columnar database, Massively Parallel Processing (MPP) architecture and auto-tuning to turbocharge even the most complex queries and deliver better insights at blazing speed.

Typical Usage:

- 1 TB of Data Volume
- Number of users
- Types of users
- Silver support level

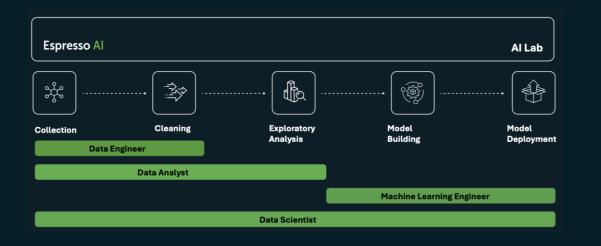
Sales is gaining traction – single biggest win in history

- Launch of Espresso campaign in November
- Already 13 new sales opportunities
- 5 deals won end of 2023 amounting to more than
 3 m€ new ARR in Q4 2023
- Largest single new business win in company ´s history at a seven-digit Euro value
- Financial industry biggest driver with two US customers and three from EMEA

Exasol's AI - Strategy

Which use cases are we addressing and why does Exasol have the right to play in the AI world?

- All enterprises are currently trying to understand how they can marry their structured and unstructured data with the power of GenAl to gain better insights and better decision-making support.
- Exasol's in-memory MPP architecture is a key building block that enables enterprises to gain AI-insights on large data sets



How does Exasol AI address these needs?

• <u>Short term (2024):</u>

Combine BI queries and AI-driven use cases for faster, deeper and cheaper insights:

- Augment BI reports through natural language queries and machine learning predictions (Cooperation with VeeZoo)
- Enable Data Scientists to leverage Exasol for Aluse cases
 - (Cooperation with TurinTech)
- Develop GenAl-powered Business Solutions (Cooperation with Deloitte)

• <u>Mid term (2025+):</u>

Extend the core Exasol engine to natively integrate and execute AI use cases with unmatched speed and scalability

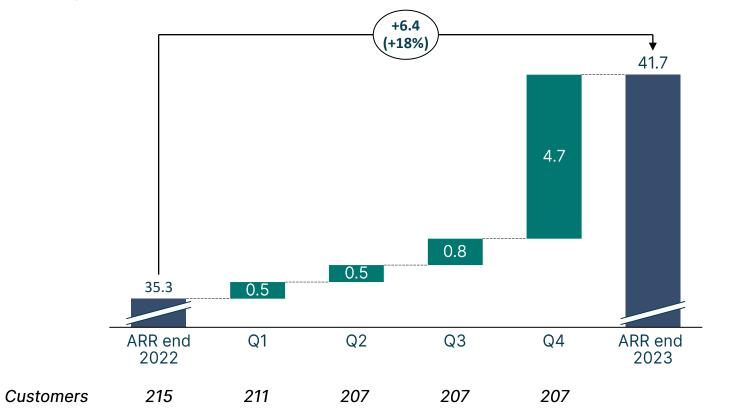
Financial Results 2023



Quarterly ARR development in 2023

In EUR million at const. Q4 2022 FX rates, in percent, # of customers

2023 figures are preliminary and unaudited



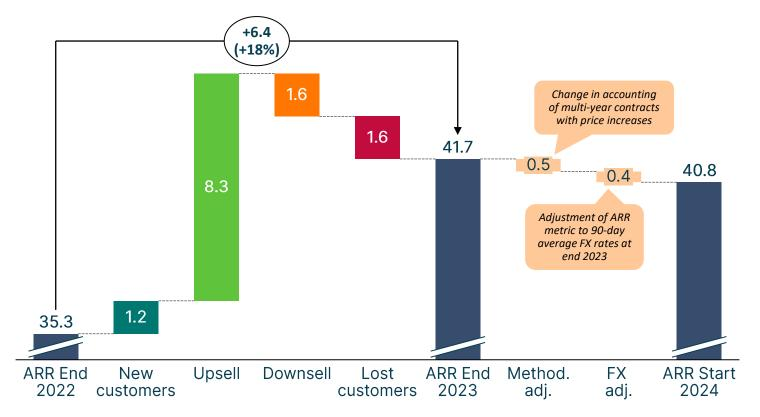
Comments

- Several larger deals closed in Q4, including the two biggest upsells in company history, contributing to the total net growth of 4.7m EUR
- Upsell is the dominant growth driver YTD, in line with historical pattern
- First successes of new market positioning visible, gradual building of pipeline, but sales cycles of 6-12 months

ARR development end 2023 – Global

In EUR million at const. Q4 2022 FX rates, in percent, # of customers

2023 figures are preliminary and unaudited



Comments

- Gross ARR retention rate at 123% (vs. 118% in PY)
- Net ARR retention rate at 115% (116% w/o XO) (vs. 115% in PY)
- ARR churn rate at 9% (8% w/o XO) (vs. 4% in PY)

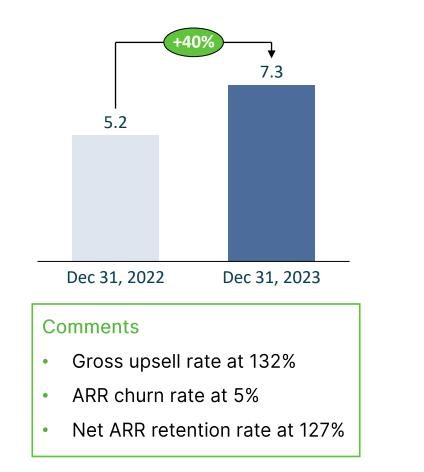
ARR development by region

In EUR million at const. Q4 2022 FX rates, in percent

2023 figures are preliminary and unaudited



North America



P&L 2023/22

In EUR million, in percent

2023 figures are preliminary and unaudited

8.4 8.3	9%	25.4		
83		35.4	33.2	7%
0.0	5%	34.1	31.5	8%
0.1	342%	1.3	1.7	-21%
8.0	22%	35.5*	31.5	13%
-7.0	17%	-29.7**	-28.7	3%
-0.2	-39%	-0.5	-0.6	-24%
-1.8	-73%	-2.9	-6.8	-57%
-0.5	12%	-2.3	-1.5	-57%
-3.0	-46%	-5.4	-7.3	-26%
-12.7	-14%	-40.8	-44.9	-9%
-4.7	-73%	-5.4	-13.4	-60%
_				

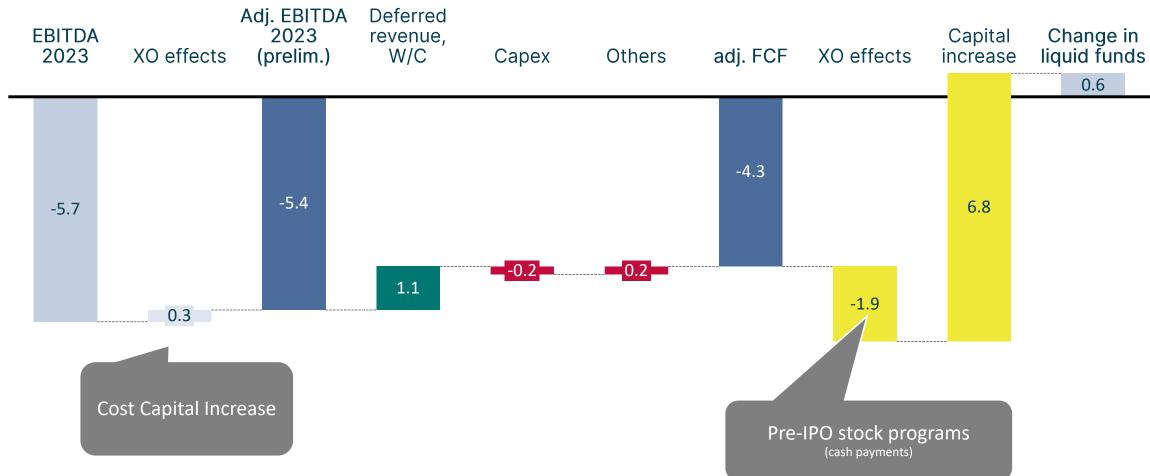
* incl. 1.8m EUR other operating income from granting of R&D subsidies by ministry of finance for FY2020/21

** incl. restructuring expenses of 0.9m EUR in Q4 2023, respectively, 1.5m EUR total 2023

EBITDA to cashflow reconciliation 2023

In EUR million

2023 figures are preliminary and unaudited

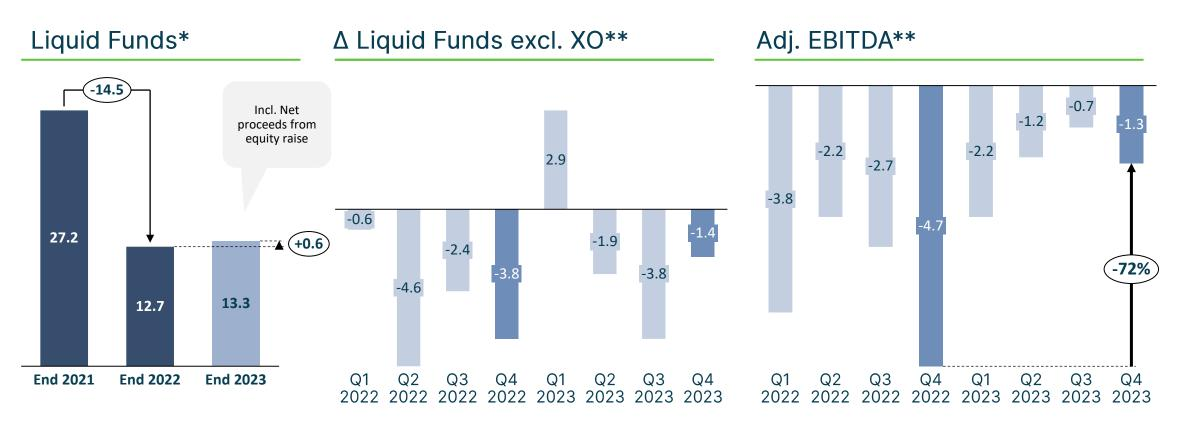




Liquid Funds and adj. EBITDA

In EUR million

2023 figures are preliminary and unaudited



* incl. short term financial assets

** excl. non-recurring effects from pre-IPO stock programs and excl. effects from capital increase in June/July 2023



2024 Outlook






Financial Outlook 2024

	2023 (preliminary)	2024
ARR growth	18%	Up to 10%
Revenue Growth	7%	10 - 15%
EBITDA	-5.4m€ (adj.)	positive
Liquid Funds	13.3m€	>10m€

Financial calendar

	February 8	HIT Conference (Hamburg)
	February 21	FY '23 preliminary results (Webcast & Roadshow)
	May 7	Annual Report 2023 & Q1 '24 trading update (Webcast & Roadshow)
2024	Мау	Spring Conference (Frankfurt)
2024	June 20	Annual General Meeting
	August 14	H1 '24 report (Webcast & Roadshow)
	November 13	Q3 '24 trading update (Webcast & Roadshow)
	November	EK-Forum (Frankfurt)





Thank you

