#### **UNITED STATES** SECURITIES AND EXCHANGE COMMISSION Washington, D.C. 20549

#### **FORM 10-K**

ANNUAL REPORT PURSUANT TO SECTION 13 OR 15(d) OF THE SECURITIES EXCHANGE ACT OF 1934 For the Fiscal Year Ended December 31, 2021 or

TRANSITION REPORT PURSUANT TO SECTION 13 OR 15(d) OF THE SECURITIES EXCHANGE ACT OF 1934 For the transition period from \_\_\_\_\_ to \_\_\_\_

**Commission File Number 001-33805** 

## SCULPTOR CAPITAL MANAGEMENT, INC. (Exact Name of Registrant as Specified in its Charter)

Delaware

(State of Incorporation)

26-0354783

(I.R.S. Employer Identification Number)

9 West 57th Street, New York, New York 10019 (Address of Principal Executive Offices) Registrant's telephone number: (212) 790-0000

Securities registered pursuant to Section 12(b) of the Act:

Title of each class	Trading symbols	Name of each exchange on which registered
Class A Shares	SCU	New York Stock Exchange

#### Securities registered pursuant to Section 12(g) of the Act: None

Indicate by check mark if the registrant is a well-known seasoned issuer, as defined in Rule 405 of the Securities Act. Yes 🗆 No 🗹

Indicate by check mark if the registrant is not required to file reports pursuant to Section 13 or Section 15(d) of the Act. Yes 🗆 No 🗹

Indicate by check mark whether the registrant: (1) has filed all reports required to be filed by Section 13 or 15(d) of the Securities Exchange Act of 1934 during the preceding 12 months (or for such shorter period that the registrant was required to file such reports), and (2) has been subject to such filing requirements for the past 90 days. Yes 🗹 No 🗌

Indicate by check mark whether the registrant has submitted electronically, every Interactive Data File required to be submitted pursuant to Rule 405 of Regulation S-T (§232.405 of this chapter) during the preceding 12 months (or for such shorter period that the registrant was required to submit such files). Yes 🗹 No 🗆

Indicate by check mark whether the registrant is a large accelerated filer, an accelerated filer, a non-accelerated filer, a smaller reporting company or an emerging growth company. See the definitions of "large accelerated filer," "accelerated filer," "smaller reporting company", or "emerging growth company" in Rule 12b-2 of the Exchange Act.

Large accelerated filer  $\Box$ Accelerated filer 🗹 Non-accelerated filer  $\Box$ Smaller reporting company Emerging growth company  $\Box$ 

If an emerging growth company, indicate by check mark if the registrant has elected not to use the extended transition period for complying with any new or revised financial accounting standards provided pursuant to Section 13(a) of the Exchange Act.  $\Box$ 

Indicate by check mark whether the registrant has filed a report on and attestation to its management's assessment of the effectiveness of its internal control over financial reporting under Section 404(b) of the Sarbanes-Oxley Act (15 U.S.C.7262(b)) by the registered public accounting firm that prepared or issued its audit report 🗹

Indicate by check mark whether the registrant is a shell company (as defined in Rule 12b-2 of the Exchange Act). Yes 🗆 No 🗹

The aggregate market value of the voting and non-voting common equity held by non-affiliates of the registrant as of June 30, 2021 was approximately \$600.4 million. As of February 17, 2022, there were 26,508,154 Class A Shares, 5,249,768 of Restricted Class A Shares and 33,613,029 Class B Shares outstanding.

**Documents Incorporated by Reference** 

Portions of the registrant's definitive proxy statement for the 2022 annual meeting of shareholders are incorporated by reference into Part III of this Annual Report on Form 10-K. The registrant's definitive proxy statement will be filed with the Securities and Exchange Commission within 120 days after the end of the fiscal year to which this report relates.

#### SCULPTOR CAPITAL MANAGEMENT, INC. TABLE OF CONTENTS

		Page
PART I		
<u>Item 1.</u>	Business	<u>8</u>
<u>Item 1A.</u>	Risk Factors	<u>23</u>
Item 1B.	Unresolved Staff Comments	<u>63</u>
<u>Item 2.</u>	Properties	<u>63</u>
<u>Item 3.</u>	Legal Proceedings	<u>63</u>
<u>Item 4.</u>	Mine Safety Disclosures	<u>63</u>
PART II		
<u>Item 5.</u>	Market for Registrant's Common Equity, Related Stockholder Matters and Issuer Purchases of Equity Securities	<u>64</u>
<u>Item 6.</u>	Selected Financial Data	<u>65</u>
<u>Item 7.</u>	Management's Discussion and Analysis of Financial Condition and Results of Operations	<u>66</u>
Item 7A.	Quantitative and Qualitative Disclosures About Market Risk	<u>103</u>
<u>Item 8.</u>	Financial Statements and Supplementary Data	<u>105</u>
<u>Item 9.</u>	Changes in and Disagreements with Accountants on Accounting and Financial Disclosure	<u>105</u>
<u>Item 9A.</u>	Controls and Procedures	<u>106</u>
<u>Item 9B.</u>	Other Information	<u>107</u>
PART III		
<u>Item 10.</u>	Directors, Executive Officers and Corporate Governance	<u>109</u>
<u>Item 11.</u>	Executive Compensation	<u>109</u>
<u>Item 12.</u>	Security Ownership of Certain Beneficial Owners and Management and Related Stockholder Matters	<u>109</u>
<u>Item 13.</u>	Certain Relationships and Related Transactions, and Director Independence	<u>109</u>
<u>Item 14.</u>	Principal Accountant Fees and Services	<u>109</u>
PART IV		
<u>Item 15.</u>	Exhibits and Financial Statement Schedules	<u>110</u>
<u>Item 16.</u>	Form 10-K Summary	<u>110</u>
Exhibit Index		<u>111</u>
Signatures	lidated Financial Statements	<u>120</u> F-1
mach to Collso	Idaded Financial Statements	<u>1-1</u>

i

#### **Defined** Terms

2007 Offerings	Refers collectively to our IPO and the concurrent private offering of approximately 3.81 million Class A Shares to DIC Sahir Limited, a wholly owned indirect subsidiary of Dubai Holdings LLC.				
Accrued but unrecognized incentive income	Accrued but unrecognized incentive income ("ABURI") is the amount of incentive income accrued at the fund level on longer-term AUM that has not yet been recognized in our revenues. These amounts may ultimately not be recognized as revenue by us in the event of future losses in the respective funds.				
	Executive managing directors who remain active in our business.				
active executive managing directors					
Advisers Act	Investment Advisers Act of 1940, as amended.				
Assets Under Management	Assets Under Management ("AUM") refers to the assets of the funds to which we provide investment management, advisory or certain other investment-related services. Specifically: a. AUM for our multi-strategy and opportunistic credit funds are generally based on the net asset value of				
	those funds plus any unfunded commitments, if applicable.				
	b. AUM for Institutional Credit Strategies are generally based on the amount of equity outstanding for CLOs and CBOs (during the warehouse period) and the par value of the collateral assets and cash held (after warehouse period). For aircraft securitization vehicles, AUM are based on the adjusted portfolio appraisal values for the aircraft collateral within the securitization. AUM are reduced for any investments in these CLOs and securitization vehicles held by our other funds.				
	c. AUM for our real estate funds are generally based on the amount of capital committed by our fund investors during the investment period and the amount of actual capital invested for periods following the investment period. AUM are reduced for unfunded commitments by our executive managing directors that will be funded through transfers from other funds.				
	d. AUM for the special purpose acquisition company ("SPAC") sponsored by us includes the proceeds raised in the initial public offering that are currently held in a trust for use in a business combination.				
	AUM includes amounts that are not subject to management fees, incentive allocation or other amounts earned on AUM, including without limitation, investments by the Company, its executive managing directors, employees and certain other related parties. Our calculation of AUM may differ from the calculations of other asset managers, and as a result, may not be comparable to similar measures presented by other asset managers. Our calculations of AUM are not based on any definition set forth in the governing documents of the investment funds and are not calculated pursuant to any regulatory definitions.				
Class A Shares	Our Class A Shares, representing Class A common stock of Sculptor Capital Management, Inc., which are publicly traded and listed on the NYSE.				
Class B Shares	Class B Shares of Sculptor Capital Management, Inc., which are not publicly traded, are currently held solely by our executive managing directors and have no economic rights but entitle the holders thereof to one vote per share together with the holders of our Class A Shares.				
CLOs	Collateralized loan obligations.				
the Company, Sculptor Capital, the firm, we, us, our	Refers, unless the context requires otherwise, to the Registrant and its consolidated subsidiaries, including the Sculptor Operating Group.				

Distribution Holiday Distribution Holiday Economic Income	The Sculptor Operating Partnerships initiated a distribution holiday (the "Distribution Holiday") on the Group A Units, Group E Units and Group P Units and on certain RSUs and RSAs that will terminate on the earlier of (x) 45 days after the last day of the first calendar quarter as of which the achievement of \$600.0 million of Distribution Holiday Economic Income is realized and (y) April 1, 2026. Holders of Group A Units, Group E Units and Group P Units and certain RSUs and RSAs, do not receive distributions during the Distribution Holiday. Distribution Holiday Economic Income is the cumulative amount of Economic Income earned since October 1, 2018, less any dividends paid to Class A Shareholders or on the now-retired Preferred Units. Distribution Holiday
	Economic Income is a non-GAAP measure that is defined in the agreements of limited partnership of the Sculptor Operating Partnerships and is being presented to provide an update on the progress made toward the \$600.0 million target required to exit the Distribution Holiday.
Economic Income	Economic Income is a non-GAAP measure of pre-tax operating performance that excludes the following from our results on a GAAP basis: noncontrolling interests, equity based compensation expense, net of cash settled RSUs, depreciation and amortization expenses, components of our other income (loss), non-cash interest expense accretion on debt, and amounts related to consolidated entities, in addition, expenses related to incentive income profit-sharing arrangements are generally recognized at the same time the related incentive income revenue is recognized. The fair value of RSUs that are settled in cash to employees or executive managing directors, where the number of RSUs to be settled in cash is not certain at the time of grant, is included as an expense at the time of settlement. Where the number of RSUs to be settled in cash is certain on the grant date, the expense is recognized during the performance period to which the award relates. Similarly, deferred cash compensation is expensed in full during the performance period to which the award relates for Economic Income, rather than over the service period for GAAP. Further, impairment of right-of-use lease assets is excluded from Economic Income at the time the impairment is recognized for GAAP and the impact is then amortized over the lease term for Economic Income. Additionally, rent expense is offset by subrental income as management evaluates rent expenses on a net basis.
Exchange Act	Securities Exchange Act of 1934, as amended.
executive managing directors	The current executive managing directors of the Company, and, except where the context requires otherwise, also includes certain executive managing directors who are no longer active in our business.
funds	The multi-strategy funds, dedicated credit funds, including opportunistic credit funds and Institutional Credit Strategies products, real estate funds and other alternative investment vehicles for which we provide asset management services, as well as the SPAC we sponsor.
GAAP	U.S. generally accepted accounting principles.
Group A Units	Refers collectively to one Class A operating group unit in each of the Sculptor Operating Partnerships. Group A Units are limited partner interests held by our executive managing directors.
Group A Units Group A-1 Units	
	Units are limited partner interests held by our executive managing directors. Refers collectively to one Class A-1 operating group unit in each of the Sculptor Operating Partnerships. Group A-
Group A-1 Units	Units are limited partner interests held by our executive managing directors. Refers collectively to one Class A-1 operating group unit in each of the Sculptor Operating Partnerships. Group A-1 Units are limited partner interests held by our executive managing directors. Refers collectively to one Class B operating group unit in each of the Sculptor Operating Partnerships. Group B

Group P Units	Refers collectively to one Class P operating group unit in each of the Sculptor Operating Partnerships. Group P Units are limited partner interests held by our executive managing directors.
Institutional Credit Strategies	Our asset management platform that invests in performing credits, including leveraged loans, high-yield bonds, private credit/bespoke financing and investment grade credit via CLOs, aircraft securitization vehicles, collateralized bond obligations, and other customized solutions.
IPO	Our initial public offering of 3.6 million Class A Shares that occurred in November 2007.
Longer-term AUM	AUM from investors that are subject to initial commitment periods of three years or longer. Investors with longer- term AUM may have less than three years remaining in their commitment period. This excludes AUM that had initial commitment periods of three years or longer and subsequently moved to shorter commitment periods at the end of their initial commitment period.
NYSE	New York Stock Exchange.
Partner Equity Units	Refers collectively to the Group A Units, Group E Units and Group P Units.
Preferred Units	One Class A cumulative preferred unit in each of the Sculptor Operating Partnerships collectively represents one "Preferred Unit." Certain of our executive managing directors collectively owned 100% of the Preferred Units. Preferred Units issued in 2016 and 2017 are, collectively, referred to as "2016 Preferred Units." Preferred Units issued in 2019 are referred to as "2019 Preferred Units." We redeemed in full the Preferred Units in the fourth quarter of 2020, and as of December 31, 2020 and 2021 there were no Preferred Units outstanding.
PSUs	Class A performance-based RSUs.
Recapitalization	Refers to the recapitalization of our business that occurred in February 2019. As part of the Recapitalization, a portion of the interests held by our active and former executive managing directors were reallocated to existing members of senior management. In addition, we restructured the previously outstanding senior debt and Preferred Units.
Registrant	Sculptor Capital Management, Inc., a Delaware corporation.
RSAs	Refers to restricted Class A Shares that were first granted in December 2021, and may be granted from time to time.
RSUs	Class A restricted share units.
Sculptor Corp	Sculptor Capital Holding Corporation, a Delaware corporation.
Sculptor Operating Group	Refers collectively to the Sculptor Operating Partnerships and their consolidated subsidiaries.
Sculptor Operating Group Units	Refers collectively to Sculptor Operating Group A, B, E, and P Units.
Sculptor Operating Partnerships	Refers collectively to Sculptor Capital LP, Sculptor Capital Advisors LP and Sculptor Capital Advisors II LP.
SEC	U.S. Securities and Exchange Commission.
Securities Act	Securities Act of 1933, as amended.

Refers to special purpose acquisition company.

Special Investments

**SPAC** 

Investments that we, as investment manager, believe lack a readily ascertainable market value, are illiquid or should be held until the resolution of a special event or circumstance.

#### **Available Information**

We file annual, quarterly and current reports, proxy statements and other information required by the Exchange Act with the SEC. We make available free of charge on our website (*www.sculptor.com*) our annual reports on Form 10-K, quarterly reports on Form 10-Q, current reports on Form 8-K, proxy statements and any amendments to those filings as soon as reasonably practicable after such material is electronically filed with or furnished to the SEC. We also use our website to distribute company information, including Assets Under Management by investment strategy, and such information may be deemed material. Accordingly, investors should monitor our website, in addition to our press releases, SEC filings and public conference calls and webcasts. The contents of our website are not, however, a part of this report.

Also posted on our website in the "Investor Relations—Corporate Governance" section are charters for our Audit Committee; Compensation Committee; Nominating, Corporate Governance and Conflicts Committee and Corporate Responsibility and Compliance Committee, as well as our Corporate Governance Guidelines and Code of Business Conduct and Ethics governing our directors, officers and employees. Information on, or accessible through, our website is not a part of, and is not incorporated into, this report or any other SEC filing. Copies of our SEC filings or corporate governance materials are available without charge upon written request to Sculptor Capital Management, Inc., 9 West 57th Street, New York, New York 10019, Attention: Office of the Secretary. Any materials we file with the SEC are also publicly available through the SEC's website (*www.sec.gov*).

No statements herein, available on our website or in any of the materials we file with the SEC constitute, or should be viewed as constituting, an offer of any fund.

#### **Forward-Looking Statements**

Some of the statements under "Item 1. Business," "Item 1A. Risk Factors," "Item 7. Management's Discussion and Analysis of Financial Condition and Results of Operations," which we refer to as "MD&A," "Item 7A. Quantitative and Qualitative Disclosures About Market Risk" and elsewhere in this annual report may contain forward-looking statements within the meaning of Section 27A of the Securities Act and Section 21E of the Exchange Act that reflect our current views with respect to, among other things, future events, our operations and our financial performance. We generally identify forward-looking statements by terminology such as "outlook," "believe," "expect," "potential," "continue," "may," "will," "should," "could," "seek," "approximately," "predict," "intend," "plan," "estimate," "anticipate," "opportunity," "comfortable," "assume," "remain," "maintain," "sustain," "achieve," "see," "think," "position" or the negative version of those words or other comparable words.

Any forward-looking statements contained herein are based upon historical information and on our current plans, estimates and expectations. The inclusion of this or other forward-looking information should not be regarded as a representation by us or any other person that the future plans, estimates or expectations contemplated by us will be achieved.

We caution that forward-looking statements are subject to numerous assumptions, estimates, risks and uncertainties, including but not limited to the following: global economic, business, market and geopolitical conditions, including the impact of public health crises, such as the ongoing COVID-19 pandemic; United States ("U.S.") and foreign regulatory developments relating to, among other things, financial institutions and markets, government oversight, fiscal and tax policy; the outcome of third-party litigation involving us; the consequences of the Foreign Corrupt Practices Act settlements with the SEC and the U.S. Department of Justice (the "DOJ") and any claims or negative publicity arising therefrom or from matters involving the Company's founding CEO; whether the Company realizes all or any of the anticipated benefits from the Recapitalization and other related transactions; whether the Recapitalization and other related transactions in any increased or unforeseen costs, indemnification obligations or have an impact on our ability to retain or compete for professional talent or investor capital; conditions impacting the alternative asset management industry; our ability to retain existing investor capital; our ability to successfully compete for fund investors, assets, professional talent and investment opportunities; our ability to retain our active executive managing directors, managing directors and other investment professionals; our successful formulation and execution of our business and growth strategies; our ability to appropriately manage conflicts of interest and tax and other regulatory factors relevant to our business; the anticipated benefits of changing the Registrant's tax classification from a partnership to a corporation; and assumptions relating to our operations, investment performance, financial results, financial condition, business prospects, growth strategy and liquidity.

If one or more of these or other risks or uncertainties materialize, or if our assumptions or estimates prove to be incorrect, our actual results may vary materially from those indicated in these statements. These factors are not and should not be construed as exhaustive and should be read in conjunction with the other cautionary statements and risks that are included in our filings with the SEC, including but not limited to those described in Item 1A. Risk Factors.

There may be additional risks, uncertainties and factors that we do not currently view as material or that are not known. The forward-looking statements contained in this report are made only as of the date of this report. We do not undertake to update any forward-looking statement because of new information, future developments or otherwise.

#### **Risk Factors Summary**

The following is a summary of the risks and uncertainties that could adversely affect our business and financial condition and should be read in conjunction with the complete discussion of risk factors set forth in "Item 1A. Risk Factors."

#### Risks Related to Our Business

- Difficult global market, economic or geopolitical conditions may materially adversely affect our business and cause significant volatility in equity and debt
  prices, interest rates, exchange rates, commodity prices and credit spreads.
- The United Kingdom's withdrawal from the European Union may adversely affect our business.
- · Poor investment performance of, or lack of capital flows into, the funds we manage could have a materially adverse impact on our revenues.
- Investors in our funds have the right to redeem their investments in our funds on a regular basis and could redeem a significant amount of Assets Under Management during any given quarterly period.
- Our business may be materially adversely impacted by the highly variable nature of our revenues, results of operations and cash flows.
- Competitive pressures in the asset management business could materially adversely affect our business.
- Damage to our reputation could harm our business.
- The uncertainty surrounding the ongoing COVID-19 pandemic, including the length and severity of its impact on global economic activity may adversely affect our business.
- Our indebtedness may restrict our current and future operations.
- The replacement of LIBOR with an alternative reference rate, may adversely affect our credit arrangements and our collateralized loan obligation transactions.
- Our business and financial condition may be materially adversely impacted by the loss of any of our key executive managing directors, particularly certain members of our Partner Management Committee.
- Our ability to retain and attract executive managing directors, managing directors and other investment professionals is critical to the success and growth of our business.
- We have experienced and may again experience periods of rapid growth and significant declines in Assets Under Management, which place significant demands on our legal, compliance, accounting, risk management, administrative and operational resources.
- We are highly dependent on information systems and other technology, including those used or maintained by third parties with which we do business. Any
  failure or breach in any such systems or infrastructure (including from a cyberattack) could materially impair our business, financial condition or results of
  operations.
- Private litigation could result in significant legal and other liabilities and reputational harm.
- Extensive regulation of our business affects our activities and creates the potential for significant liabilities and penalties.
- The FCPA settlements could have a material adverse effect on our ability to raise capital for our funds.
- Increased regulatory focus in the U.S. could result in additional burdens on our business.
- Risk retention regulations could adversely affect our business.
- A downturn in the global credit markets could adversely affect our CLO investments.
- Increasing ESG-related requirements and expectations could adversely affect our business.
- Regulatory changes in jurisdictions outside the U.S. could adversely affect our business.
- National policies in jurisdictions outside the United States could negatively impact our business.
- · Third-party investors in our funds could exercise their right to remove us as investment manager or general partner of our funds.
- Our failure to deal appropriately with conflicts of interest could damage our reputation.
- Misconduct by our executive managing directors, employees or agents could harm us by impairing our ability to attract and retain investors and subjecting us
  to significant legal liability, regulatory scrutiny and reputational harm.
- We may enter into new businesses, make future strategic investments or acquisitions or enter into joint ventures, each of which may result in additional risks and uncertainties in our business.

#### **Risks Related to Our Funds**

- Difficult market conditions can adversely affect our funds.
- The historical returns attributable to our funds should not be considered as indicative of the future results of our funds or any future funds we may raise.
- We are subject to counterparty default risks.
- Poor performance of our funds would cause a decline in our revenues, results of operations and cash flows and could materially adversely affect our ability to retain capital or attract additional capital.
- Our funds may determine to use leverage in investments, which could materially adversely affect our ability to achieve positive rates of return on those investments.
- The due diligence process that we undertake in connection with investments by our funds may not reveal all facts that may be relevant in connection with making an investment.
- Our funds may invest in relatively high-risk, illiquid assets, including structured products, and may fail to realize any profits from these activities for a considerable period of time or lose some or all of the principal investments.
- Valuation methodologies for certain assets in our funds are subject to significant subjectivity and the values established pursuant to such methodologies may never be realized, which could result in significant losses for our funds.
- Our funds make investments in companies that we do not control, exposing us to the risk of decisions made by others with whom we may not agree.
- Our funds make investments in companies that are based outside of the U.S.

- Tariffs, sanctions and other restrictions imposed by the U.S. government and potential for further regulatory reform, may create regulatory uncertainty and adversely affect our investment strategies and profitability of our funds.
- · Risk management activities may materially adversely affect the return on our funds' investments.
- If our risk management processes and systems are ineffective, we may be exposed to material unanticipated losses.
- · Our and our funds' investments in special purpose acquisition companies, or SPACs, may expose us and our funds to increased risks and liabilities.

#### **Risks Related to Our Organization and Structure**

- Our current and former executive managing directors' total combined voting power could influence major corporate decisions that could conflict with the interests of our Class A Shareholders.
- Our Certificate of Incorporation and By-Laws contain provisions limiting the liability of our officers and directors to us.
- Because our executive managing directors hold their economic interest in our business directly in the Sculptor Operating Group, conflicts of interest may arise between them and holders of our Class A Shares.
- Our ability to pay regular quarterly distributions to Class A Shareholders may be limited by our structure.
- The declaration and payment of any future distributions will be at the sole discretion of our Board of Directors.
- We will be required to pay amounts under our tax receivable agreement.
- If we are deemed an investment company under the 1940 Act it would have a material adverse impact on our business.

#### **Risks Related to Our Shares**

- The market price and trading volume of our Class A Shares has been and may continue to be highly volatile.
- The price of our Class A Shares may decline due to the large number of shares eligible for future sale and for exchange into Class A Shares.
- Our current and former executive managing directors' beneficial ownership of Class B Shares, the tax receivable agreement and anti-takeover provisions in our charter documents and Delaware law could delay or prevent a change in control.

#### **Risks Related to Taxation**

- Our structure involves complex provisions of U.S. federal income tax law for which no clear precedent or authority may be available.
- We expect to pay more corporate income taxes and may be required to make accelerated payments under the tax receivable agreement as a result of the Corporate Classification Change
- U.S. federal income tax reform could have uncertain effects.
- Our structure is subject to other potential legislative, judicial or administrative changes and differing interpretations, possibly on a retroactive basis.
- · Tax gain or loss on disposition of our Class A Shares could be more or less than expected.
- New rules regarding U.S. federal income tax liability arising from IRS audits of partnerships could adversely affect shareholders.
- Our ability to use net operating loss carryforwards to offset future taxable income may be subject to limitations.

#### PART I

#### Item 1. Business

#### **Business Description**

Sculptor Capital is a leading institutional alternative asset manager, with approximately \$37.9 billion in Assets Under Management as of February 1, 2022 and a global presence with offices in New York, London, Hong Kong, and Shanghai. We provide asset management services and investment products across Multi-Strategy, Credit, and Real Estate. We serve our global client base through our commingled funds, separate accounts, and specialized products. Our capabilities span all major geographies and asset classes. Our approach to asset management is based on the same fundamental elements that we have employed since Sculptor Capital was founded in 1994. Our distinctive investment process seeks to generate attractive and consistent risk-adjusted returns across market cycles through a combination of fundamental bottom-up research, a high degree of flexibility, a collaborative team, and integrated risk management. We currently serve a diverse global investor base with investment solutions across core capabilities in multi-strategy funds, dedicated credit funds, including opportunistic credit funds and Institutional Credit Strategies products and real estate funds.

**Multi-Strategy** - Our multi-strategy funds invest globally in high-conviction investment ideas across the depth and breadth of global equity, credit and convertible securities and derivatives markets with a mandate to generate strong and consistent risk-adjusted returns across market cycles with a focus on risk management and capital preservation. Our investment strategy benefits from flexible and dynamic capital allocations to the most attractive individual investment opportunities. The strategy primarily focuses on idiosyncratic opportunities where return drivers are less sensitive to the direction of broader financial markets. Through detailed, bottoms-up fundamental analysis and due diligence, we aim to identify investment opportunities where intermediate or long-term value is obscured by attributes such as complexity, corporate events, technical dislocations, or market misunderstandings. Our multi-strategy funds allocate capital across strategies and geographies opportunistically based on market conditions, with no predetermined capital allocations by strategy or asset class. Our investment strategies include Fundamental Equities, Merger Arbitrage, Corporate Credit, Structured Credit and Convertible & Derivative Arbitrage.

Credit - Our credit platform comprises both opportunistic credit and Institutional Credit Strategies. Opportunistic credit focuses on global corporate, structured and private credit markets, with the ability to source both undervalued and dislocated assets in times of market distress and pursue more complex process-driven opportunities during periods of relative calm. This includes investments in distressed businesses, restructurings and bankruptcies. Our investment proposition is a result of our disciplined underwriting of credit fundamentals, a value creation process generally focused on idiosyncratic situations that are less correlated to markets and having a thorough understanding of the market environment that permits the nimble flow of capital across security types dependent on the spread environment. Institutional Credit Strategies invests in performing credit via leveraged loans, high yield bonds, private financing and investment-grade credit and serves clients through CLOs, collateralized bond obligations ("CBOs"), aviation securitizations, commingled products and customized solutions.

**Real Estate** - Our real estate funds invest in opportunistic real estate private equity and real estate credit in both North America and Europe. Our opportunistic investment approach generates attractive risk-adjusted returns relative to positioning within the capital structure. Our Real Estate business adopts a broader investment mandate than most fund managers, having invested in 26 different traditional and non-traditional asset classes across the debt / equity spectrum. Our business emphasizes preservation of capital and downside protection by seeking to generate attractive current returns through interest income and fees. The real estate funds focus on proprietary sourcing, discretion in deal selection, thorough due diligence, intensive asset management, multiple defined exit strategies and structured downside protection to seek and manage investments.

#### **Our Assets Under Management**

Our primary sources of revenues are management fees, which are primarily based on the amount of our Assets Under Management, and incentive income, which is based on the investment performance of our funds. Accordingly, for any given period, our revenues will be driven by the combination of Assets Under Management and the investment performance of our

funds. Our Assets Under Management are a function of the capital that is allocated to us by the investors in our funds and the investment performance of our funds. For additional information regarding Assets Under Management, please see "Item 7. Management's Discussion and Analysis of Financial Condition and Results of Operations—Assets Under Management and Fund Performance."

#### **Overview of Our Funds**

#### Multi-Strategy

As of December 31, 2021, Assets Under Management in our multi-strategy funds totaled approximately \$11.1 billion, or 29% of our total Assets Under Management. These funds seek to consistently generate strong risk-adjusted returns across market cycles with a focus on risk management and capital preservation. We aim to achieve these objectives by investing in high-conviction investment ideas across asset classes, regions and strategies, with a primary focus on idiosyncratic opportunities where return drivers are less sensitive to direction of broader financial markets. Our investment strategy seeks to benefit from flexible and dynamic capital allocations to the most attractive individual investment opportunities. Sculptor's investment process combines expert bottom-up fundamental analysis, a dynamic approach to portfolio construction, and a sophisticated and fully integrated risk management effort. The primary investment strategies we employ in our multi-strategy funds include the following:

- **Fundamental Equities** seeks to generate returns through concentrated positions, both long and short, across global equity markets. The strategy employs a rigorous fundamental research process that draws on resources and knowledge from across the firm to generate investment ideas with medium to long-term time horizons. Our primary focus for long investments is situations where value is being obscured for an attributable reason with a path to value realization. Short positions generally focus on overvalued companies where earnings expectations in the future will be reduced as a result of secular challenges, cyclical headwinds, or a misjudgment of the fundamental earnings power of a business. The strategy's best-ideas framework is complemented with dynamic hedging at the portfolio level to allow few constraints on net directional exposure.
- Merger Arbitrage pursues a wide array of event-driven situations, with a focus on mergers and acquisitions in the U.S. and Europe. In addition to more-traditional merger arbitrage, the strategy also invests in favorably skewed risk/ reward opportunities in less-followed corporate actions, including exchange offers, unannounced deals, spin-offs, split-offs and hostile cross-border situations with regulatory and geopolitical complexity. Our flexible approach allows us to pursue strategies on a risk-adjusted basis and size them accordingly.
- **Corporate Credit** takes an opportunistic approach to corporate credit investing and includes investments in undervalued or dislocated securities and pursuing process-driven investments including investments in complex distressed businesses, restructurings and bankruptcies. We take a fundamental investment approach to identify investments that may be undervalued due to complexity, market inefficiencies or other investors' lack of scale, capability or mandate to pursue these investments. Our ability to participate in many of these types of investments is a direct function of our presence in the markets, scale, experience and reputation as a counterparty.
- Structured Credit invests in a wide breadth of structured products, with a primary focus in several credit categories, including residential, commercial, corporate, and consumer credit, among others. This strategy aims to provide idiosyncratic and highly differentiated returns through process-driven investments in which value can be extracted through active rights enforcement, litigation, liquidation or restructuring. Our scale, propriety sourcing, collateral underwriting, and ability to analyze complex structures provides a competitive advantage. The strategy also invests in opportunities in areas such as CLO mezzanine debt, CMBS and ABS, pursuing positions that exploit market inefficiencies, misunderstandings and technical factors.
- Convertible and Derivative Arbitrage seeks to exploit the price discrepancies between certain convertible bonds and derivative securities and the underlying equity or other securities to generate strong, stable, and uncorrelated returns. We explore opportunities in traditional convertible arbitrage, mandatory convertible investments, short convertible strategies and relative value opportunities. Within this strategy, we also opportunistically invest in third party SPACs.



The Sculptor Master Fund, our global multi-strategy fund, invests in high-conviction investment ideas across asset classes, regions and strategies, with a primary focus on idiosyncratic opportunities where return drivers are less sensitive to the direction of broader financial markets. The key limitations we consider when selecting and sizing investments are related to our fundamental and quantitative view on the risk/reward, liquidity and availability of the specific investment under evaluation. Sculptor Master Fund generally employs every strategy and geography in which our funds invest and constituted approximately 27% of our Assets Under Management as of December 31, 2021. The investment performance for our other funds may vary from those of the Sculptor Master Fund, and that variance may be material.

The table below sets forth, as of December 31, 2021, the net annualized return, volatility and Sharpe Ratio of the Sculptor Multi-Strategy Composite (as defined below), the HFRI Fund Weighted Composite Index, MSCI World Index and Balanced US 60/40 Index.

#### Past performance is no indication or guarantee of future results.

Net A musclined Detum theoryth December 21, 2021	1 Year	3 Years	5 Years	10 Years	Since Sculptor Multi-Strategy Composite Inception
Net Annualized Return through December 31, 2021					(April 1, 1994)
Sculptor Multi-Strategy Composite <sup>(1)</sup>	5.0%	13.5%	9.8%	8.3%	11.5%
HFRI Fund Weighted Composite Index <sup>(2)</sup>	10.2%	10.8%	7.1%	5.8%	7.9%
MSCI World Index <sup>(2)</sup>	24.7%	22.1%	15.1%	14.3%	8.7%
Balanced U.S. 60/40 Index <sup>(2)</sup>	10.6%	14.1%	9.5%	8.5%	5.7%
Volatility - Standard Deviation (Annualized) <sup>(3)</sup>					
Sculptor Multi-Strategy Composite <sup>(1)</sup>	7.7%	9.7%	8.3%	6.7%	6.1%
HFRI Fund Weighted Composite Index <sup>(2)</sup>	5.0%	8.7%	7.3%	5.9%	6.8%
MSCI World Index <sup>(2)</sup>	9.3%	16.4%	14.2%	12.3%	13.9%
Balanced U.S. 60/40 Index <sup>(2)</sup>	6.8%	11.3%	9.9%	8.3%	9.3%
Sharpe Ratio <sup>(4)</sup>					
Sculptor Multi-Strategy Composite <sup>(1)</sup>	0.63	1.29	1.02	1.13	1.47
HFRI Fund Weighted Composite Index <sup>(2)</sup>	2.01	1.12	0.79	0.85	0.78
MSCI World Index <sup>(2)</sup>	2.65	1.29	0.97	1.09	0.43
Balanced U.S. 60/40 Index <sup>(2)</sup>	1.55	1.17	0.83	0.92	0.33

<sup>(1)</sup> The returns shown represent the composite performance of all feeder funds that comprise the Sculptor Master Fund since the inception of the Sculptor Master Fund on January 1, 1998, and are calculated using the total return of all feeder funds net of all fees and expenses and include the reinvestment of all dividends and other income. Since our inception on April 1, 1994 through December 31, 1997, we managed other accounts in a substantially similar manner to the Sculptor Master Fund, and in accordance with our same multi-strategy mandate that was not subject to portfolio investment restrictions or other factors that limited our investment discretion (the "Multi-Strategy Accounts"). The presentation of historical performance information in this table includes the performance of the Multi-Strategy Accounts for those periods prior to January 1, 1998. Performance is calculated using the total return of all such Multi-Strategy Accounts net of all investment fees and expenses of such accounts and include the reinvestment of all dividends and other income. For the period from April 1, 1994 through December 31, 1997, the returns are gross of certain overhead expenses that were reimbursed by the Multi-Strategy Accounts. Such reimbursement arrangements were terminated at the inception of the Sculptor Master Fund. The size of the accounts comprising the composite during the time period shown vary materially. Such differences impacted our investment decisions and the diversity of the investment strategies we followed. Furthermore, the composition of the Sculptor Master Fund and Multi-Strategy Accounts as the "Sculptor Multi-Strategy Accounts returns of the Sculptor Master Fund and Multi-Strategy Accounts as the "Sculptor Multi-Strategy Composite." We believe that the inclusion of the historical performance of the Multi-Strategy Accounts provides a more complete representation of our historical multi-strategy performance. The returns exclude realized gains and losses attributable to currency hedging specific to certa

<sup>(2)</sup> These comparisons show the returns of the HFRI Fund Weighted Composite Index (HFRIFWI), the MSCI World Index (GDDLWI) and the Balanced US 60/40 Index (VBINX US Equity) and (collectively, the "Broader Market Indices") against the Sculptor Multi-Strategy Composite. These comparisons are intended solely for illustrative purposes to show a historical comparison of the Sculptor Multi-Strategy Composite to the broader equity markets, as represented by the Broader Market Indices, and should not be considered as an indication of how the Sculptor Master Fund or the feeder funds will perform relative to the Broader Market Indices in the future. The Broader Market Indices are not performance benchmarks of the Sculptor Master Fund or the feeder

funds. Neither the Sculptor Master Fund nor the feeder funds are managed to correlate in any way with the returns or composition of the Broader Market Indices, which are unmanaged. It is not possible to invest in an unmanaged index. You should not assume that there is any material overlap between the securities underlying the Sculptor Multi-Strategy Composite and those that comprise the Broader Market Indices. The HFRI Fund Weighted Composite Index is a global equal-weighted index of over 2,000 single-manager funds that report to the HFR Database. Constituent funds report monthly, net of all fees, performance in U.S. dollar and have a minimum of \$50.0 million under management or a twelve (12) month track record of active performance. The HFRI Fund Weighted Composite Index does not include Funds of Hedge Funds. The MSCI World Index is a free float-adjusted market capitalization weighted index owned and maintained by MSCI Inc. that is designed to measure the equity market performance of developed markets. The Balanced US 60/40 Index is a Vanguard Fund weighted Index. Returns of the Broader Market Indices have not been reduced by fees and expenses associated with investing in securities and include the reinvestment of dividends.

- (3) Standard Deviation is a statistical measure of volatility that measures the fluctuation of the monthly rates of return against the average return.
- (4) Sharpe Ratio represents a measure of the risk-adjusted return of the composite returns, or benchmark returns, as applicable. The Sharpe Ratio is calculated by subtracting the risk-free rate from the composite returns, or benchmark returns, as applicable, and dividing that amount by the standard deviation of the applicable returns. The risk-free rate of return used in computing the Sharpe Ratio is the one-month U.S. dollar London Interbank Offered Rate compounded monthly throughout the periods presented.

#### Credit

As of December 31, 2021, we managed approximately \$22.4 billion of Assets Under Management in our dedicated credit funds, or 59% of our total Assets Under Management. Our dedicated credit funds comprise our opportunistic credit funds and Institutional Credit Strategies products.

The tables below present returns for our flagship credit funds:

Net Annualized Return through December 31, 2021	1 Year	3 Years	5 Years	10 Years	Since Sculptor Credit Opportunities Master Fund Inception (November 1, 2011)
Sculptor Credit Opportunities Master Fund <sup>(1)</sup>	17.0%	5.2%	7.0%	10.3%	10.1%
BAML Global High Yield <sup>(3)</sup>	1.4%	7.6%	5.8%	6.5%	6.3%
HFRX Fixed Income Credit Index <sup>(3)</sup>	1.4%	6.2%	4.0%	3.3%	3.1%
Volatility - Standard Deviation (Annualized) <sup>(3)</sup>					
Sculptor Credit Opportunities Master Fund <sup>(1)</sup>	3.0%	14.1%	11.1%	8.7%	8.7%
BAML Global High Yield <sup>(3)</sup>	3.4%	10.2%	8.2%	7.3%	7.3%
HFRX Fixed Income Credit Index <sup>(3)</sup>	2.1%	5.8%	4.8%	4.2%	4.2%
Sharpe Ratio <sup>(4)</sup>					
Sculptor Credit Opportunities Master Fund <sup>(1)</sup>	5.63	0.30	0.52	1.09	1.08
BAML Global High Yield <sup>(3)</sup>	0.37	0.65	0.56	0.79	0.75
HFRX Fixed Income Credit Index <sup>(3)</sup>	0.63	0.90	0.56	0.60	0.56

Net Annualized Return through December 31, 2021	1 Year	3 Years	5 Years	10 Years	Since Customized Credit Focused Platform Inception (April 6, 2011)
Customized Credit Focused Platform (weighted average returns) <sup>(2)</sup>	17.2%	10.7%	11.0%	13.5%	12.7%
BAML Global High Yield <sup>(3)</sup>	1.4%	7.6%	5.8%	6.5%	6.5%
HFRX Fixed Income Credit Index <sup>(3)</sup>	1.4%	6.2%	4.0%	3.3%	2.9%
Volatility - Standard Deviation (Annualized) <sup>(3)</sup>					
Customized Credit Focused Platform	2.8%	10.8%	8.6%	7.0%	6.9%
BAML Global High Yield <sup>(3)</sup>	3.4%	10.2%	8.2%	7.3%	7.9%
HFRX Fixed Income Credit Index <sup>(3)</sup>	2.1%	5.8%	4.8%	4.2%	4.4%
Sharpe Ratio <sup>(4)</sup>					
Customized Credit Focused Platform	5.96	0.74	0.89	1.66	1.70
BAML Global High Yield <sup>(3)</sup>	0.37	0.65	0.56	0.79	0.74
HFRX Fixed Income Credit Index <sup>(3)</sup>	0.63	0.90	0.56	0.60	0.50
BAML Global High Yield <sup>(3)</sup>	0.37	0.65	0.56	0.79	0.74

(1) The returns for the Sculptor Credit Opportunities Master Fund exclude Special Investments. Special Investments in the Sculptor Credit Opportunities Master Fund are held by investors representing a small percentage of Assets Under Management in the fund. Inclusive of these Special Investments, the net returns of the Sculptor Credit Opportunities Master Fund were 17.3%, 5.3%, 6.7%, and 10.1% for the trailing one, three, five, and ten year periods, respectively; and 9.9% since the fund inception.

(2) Performance presented is for the opportunistic credit strategies in the Customized Credit Focused Platform. As of December 31, 2021, approximately 94% of the invested capital in the Customized Credit Focused Platform is invested in the Platform's opportunistic credit strategies. Weighted Average Returns reflect the total profit & loss divided by the weighted average capital base, which represents net asset value plus net contributions (distributions) for the period.

- (3) These comparisons show the returns of the BAML Global High Yield ("HW00") and HFRX Fixed Income Credit Index ("HFRXFIC"). The BAML Global High Yield Index tracks the performance of USD, CAD, GBP and EUR denominated below investment grade corporate debt publicly issued in the major domestic or Eurobond markets. The HFRX Fixed Income Credit Index is a credit Index which includes strategies with exposure to credit across a broad continuum of credit sub-strategies, including Corporate, Sovereign, Distressed, Convertible, Asset Backed, Capital Structure Arbitrage, Multi-Strategy and other Relative Value and Event Driven sub-strategies. Investment fixed income, commodities, currencies or other hybrid securities. The methodology is based on defined and predetermined rules and objective criteria to select and rebalance components to maximize representation of the Hedge Fund Universe.
- (4) Standard Deviation is a statistical measure of volatility that measures the fluctuation of the monthly rates of return against the average return.
- (5) Sharpe Ratio represents a measure of the risk-adjusted return of the composite returns, or benchmark returns, as applicable. The Sharpe Ratio is calculated by subtracting the risk-free rate from the composite returns, or benchmark returns, as applicable, and dividing that amount by the standard deviation of the applicable returns. The risk-free rate of return used in computing the Sharpe Ratio is the one-month U.S. dollar London Interbank Offered Rate compounded monthly throughout the periods presented.

#### **Opportunistic Credit Funds**

As of December 31, 2021, we managed approximately \$6.4 billion of Assets Under Management in our opportunistic credit funds. These products seek to generate risk-adjusted returns by capturing value in mispriced investments across disrupted, dislocated and distressed corporate, structured and private credit markets globally. As of December 31, 2021, Assets Under Management in the Sculptor Credit Opportunities Master Fund, our global opportunistic credit fund, totaled \$2.1 billion, and Assets Under Management in the Customized Credit Focused Platform totaled \$4.0 billion. The remainder of the Assets Under Management in our opportunistic credit products was made up of various open-end and closed-end funds, as well as customized solutions structured to meet our fund investors' needs.

#### Institutional Credit Strategies

As of December 31, 2021, we managed approximately \$16.1 billion of Assets Under Management in our Institutional Credit Strategies products. Institutional Credit Strategies is our asset management platform that invests in performing credits, including leveraged loans, high-yield bonds, private credit/bespoke financing and investment grade credit via CLOs, aircraft securitization vehicles, CBOs, and other customized solutions for clients. The Institutional Credit Strategies platform's fundamental approach is built on capital preservation and rigorous assessment of relative value, proactive portfolio management combined with diversification, cross asset collaboration and integrated risk management.

#### **Real Estate**

As of December 31, 2021, we managed approximately \$4.5 billion of Assets Under Management in our real estate funds, or 12% of our total Assets Under Management. Our real estate funds generally make investments in commercial and residential real estate, including real property, multi-property portfolios, real estate-related joint ventures, real estate operating companies and other real estate-related assets. Our opportunistic investment approach generates attractive risk-adjusted returns relative to positioning within the capital structure combined with a disciplined risk assessment process. These funds seek to diversify investments across geography, asset types and transaction structures to actively balance the portfolios within each of the funds. Our Real Estate business adopts a broader investment mandate than most fund managers, having invested in 26 different traditional and non-traditional asset classes across the debt/equity spectrum. Our two primary fund series are equity and credit opportunity funds (Sculptor Real Estate and Sculptor Real Estate Credit, respectively). As of December 31, 2021, our real estate funds have invested across 26 different real estate asset classes with 71% of the capital deployed in non-traditional asset classes.

Over time, and in response to changing investment environments, asset pricing bubbles, and significant capital flows driving valuations past peak levels for the traditional asset classes in the major real estate markets, we developed significant experience and capabilities in more non-traditional asset classes. As a result we adopted a broad investment mandate, investing across traditional and niche asset classes along the entire real estate and real estate debt spectrum. Our real estate credit strategy is focused on distressed debt recapitalizations, certain construction lending opportunities, inefficiencies in non-traditional asset classes and attractive risk-adjusted returns in certain sectors with strong fundamentals.

The below table presents returns for select real estate funds:

Life-to-Date Performance (as of December 31, 2021)	Fund I	Fund II	Fund III	Credit Fund I
Gross	25.5%	32.9%	28.0%	18.6%
Net	16.1%	21.7%	18.6%	13.5%

The performance tables provided throughout this "Overview of Our Funds" section are for illustrative purposes only and are not necessarily indicative of the future results of our funds. There can be no assurance that any fund will achieve comparable results. An investment in our Class A Shares is not an investment in any of our funds. See "Item 1A. Risk Factors—Risks Related to Our Business—An investment in our Class A Shares is not an alternative to an investment in any of our funds, and the returns of our funds should not be considered as indicative of any returns expected on our Class A Shares, although poor investment performance of, or lack of capital flows into, the funds we manage could have a materially adverse impact on our revenues and, therefore, the returns on our Class A Shares."

#### **Investment and Risk Management Process**

Our extensive experience and consistent approach to investing and risk management are an essential part of our strong performance history. Risk management is a core element of our investment philosophy and process and plays a crucial role in the strategy and operations of our business. Our investment and risk management processes benefit from our dedicated and experienced teams operating out of our offices worldwide.

Our approach to investing and managing risk is defined by certain common elements:

- Proactive risk management is built on the principles of constant vigilance, frequent dialog, and continuous improvement. We constantly monitor risk
  and have instituted a formal and consistent process to disseminate information, conduct informed debate, and take proactive or responsive action
  across our portfolios. Technology is at the core of Sculptor's risk management efforts, and we leverage our broad capabilities to develop proprietary
  solutions that fit the exact specifications of our investment approach. In addition to our formalized process, we conduct custom studies and
  optimizations for various groups on an as-needed, ad hoc basis such as bespoke hedge solutions, pre-trade what-if analysis, and portfolio rebalance
  alternatives.
- *Preservation of capital.* Preservation of capital is our top priority and guiding factor in our effort to deliver attractive returns to fund investors. Our goal is to preserve capital during periods of market decline and generate competitive investment performance in rising markets. We use sophisticated risk tools and active portfolio management to

govern exposures to market and other risk factors. We adhere strictly to each fund's mandate and provisions with respect to leverage. We are knowledgeable about the risks of fund leverage, respectful of its limits, and judicious in our application.

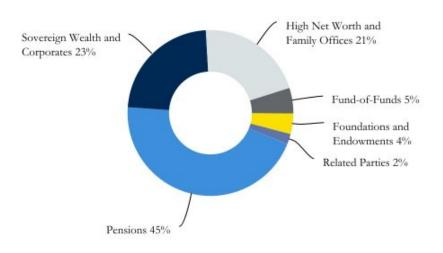
- Dynamic capital allocation. We allocate to individual investments based on a thorough analysis of the risk/reward for each opportunity under consideration and the investment objectives for each of our funds. This results in an overall capital allocation that is constantly fine-tuned based on our best ideas at each point in time.
- *Expertise across strategies and geographies.* The considerable expertise, tenure and collaboration among our diverse interdisciplinary investment team forms the basis of our ability to generate attractive risk-adjusted returns for our fund investors. We have fostered a culture that allows us to analyze and scrutinize investment opportunities on a firm-wide basis, focusing on the best ideas and opportunities available.

#### **Our Fund Investors**

We focus on developing and maintaining long-term relationships with a global base of institutional investors, which includes many of the largest, most sophisticated investors in the world. Excluding our securitization vehicles within Institutional Credit Strategies products, we currently have over 1,000 investors in our funds, including pensions, sovereign wealth and corporates, high net worth and family office, fund-of-funds, and foundations and endowments. We build transparent, thoughtful, and enduring partnerships with our investors that are grounded in a deep understanding of their objectives and expectations. Our investors value our funds' consistent performance history, our global investing expertise, our diverse investment strategies and our ability to develop investment capabilities in areas where we see opportunities evolve. As a result, a number of our fund investors invest in more than one of our funds.

Investments by our executive managing directors and employees collectively comprised approximately 2% of our total Assets Under Management as of January 1, 2022. The single largest unaffiliated investor in our funds accounted for approximately 17% of our total Assets Under Management as of January 1, 2022, and the top five unaffiliated fund investors accounted for approximately 42%. Approximately 31% of our Assets Under Management were from investors from outside North America as of January 1, 2022. These percentages, as well as those presented in the chart below, exclude Assets Under Management in our securitization vehicles, which are held by various types of investors.

The following chart presents the composition of our fund investors by type across our funds as of January 1, 2022:



#### FUND INVESTORS BY TYPE

#### **Competitive Environment**

The asset management industry is intensely competitive, and we expect that it will remain so. We compete globally and regionally with other investment managers, including hedge funds, public and private investment firms, distressed debt funds, mezzanine funds and other CLO issuers, real estate development companies, business development companies, investment banks and other financial institutions worldwide. We compete for both investors in our funds and attractive investment opportunities based on a number of factors, including investment performance, brand recognition, business reputation, pricing, innovation, the quality of services we provide to the investors in our funds, the range of products we offer, and our ability to attract and retain qualified professionals in all aspects of our business while managing our operating costs. We face competitors that are larger than we are and have greater financial, technical and marketing resources. Certain of our competitors may continue to raise capital to pursue investment strategies that may be similar to ours, which may create additional competition for investment opportunities. In addition, some of these competitors may have higher risk tolerances or make different risk assessments than we do, or may have lower return thresholds, allowing them to consider a wider variety of investments and establish broader networks of business relationships. They may also be subject to different regulatory requirements, which may give them greater flexibility to pursue investment opportunities or attract new capital to their funds. For additional information regarding the competitive risks that we face, see "Item 1A. Risk Factors—Risks Related to Our Business—Competitive pressures in the asset management business could materially adversely affect our business, financial condition or results of operations."

#### **Competitive Strengths**

Sculptor Capital is built on certain distinct fundamental elements that we believe are differentiating competitive strengths. We view these elements as a crucial part of our efforts to generate attractive and consistent long-term investment performance and to retain and attract new Assets Under Management.

• Performance. Our funds have continued to deliver strong investment performance and compound capital for our clients.

- *Resilience.* We have strengthened the balance sheet providing the firm with stability to weather potential downturns and opportunistically invest in our business to drive future returns for shareholders. We have increased our longer-duration AUM, creating longevity in our asset base and more stable earnings.
- Alignment of interests. Sculptor Capital's structure is designed to motivate and align the interests of our executive managing directors and employees with those of investors in our funds and our Class A Shareholders. Our 27 active executive managing directors and 57 managing directors (as of December 31, 2021) have a compensation structure that focuses on both individual and firm-wide performance. This structure includes granting a portion of bonus compensation in a combination of equity and deferred cash interests that vest over time.
- *One-firm philosophy*. Our "one-firm" philosophy promotes a collaborative environment that encourages internal cooperation and cross-functional sharing of information, expertise and transaction experience gained over our 25-year history. We believe this strong collaborative approach is a key differentiator that enhances the success of our firm as a whole and brings to bear our diverse resources and perspectives.
- Synergies among investment strategies. Our investment model is built off of and benefits from full collaboration among our investment team, fostering trust, diverse viewpoints, cross-disciplinary development and critical self-examination. Sculptor's investment team leadership comprises a group of 17 investment partners who have worked together for an average of 14 years. We believe this approach and the tenure of our investment partners is a central factor in our ability to identify, evaluate and pursue opportunities across a broad range of geographies and capital structures.
- *Global presence.* We are a global organization with an investment philosophy that opportunistically pursues "best ideas" investment opportunities wherever they arise. Our ability to invest worldwide allows us to evaluate the fullest range of investments by employing both on-the-ground expertise and the support of our global team and infrastructure. Our investment professionals in the U.S., Europe and Asia are seamlessly integrated with the global team and have a long history of investing on an international scale.
- *Experience*. Sculptor's one-firm philosophy and collaborative investment style is enabled by the long tenure and shared experience of our investment and executive teams. We have a history of hiring highly talented employees and developing them into senior roles as managing directors and executive managing directors across the firm.
- Focus on infrastructure. Since inception, Sculptor has been highly committed to building and maintaining a robust infrastructure with an emphasis on strong financial, operational and compliance controls. As of December 31, 2021, of our total 337 professionals, 203 were dedicated to global infrastructure, illustrating our commitment to this important part of our business.
- *Transparency*. We believe that our fund investors should be provided with qualitative and quantitative information about our investment process, operational procedures and portfolio exposures in order to fully understand and evaluate their partnership with Sculptor. We provide fund investors with comprehensive and transparent reporting on a regular basis, and our senior management and investment staff regularly meet with investors to provide updates and address questions.

#### **Our Structure**

#### Sculptor Capital Management, Inc.

Sculptor Capital Management, Inc. is a publicly traded holding company, and its primary assets are ownership interests in the Sculptor Operating Group entities, which are held indirectly through Sculptor Corp. We conduct our business through the Sculptor Operating Group. Sculptor Capital Management, Inc. currently has two classes of shares outstanding: Class A Shares and Class B Shares.

*Class A Shares*. Class A Shares represent Class A common stock in Sculptor Capital Management, Inc. The holders of Class A Shares are entitled to one vote per share held of record on all matters submitted to a vote of our shareholders and, as of

December 31, 2021, represent 40.8% of our total combined voting power. The holders of Class A Shares are entitled to any distribution declared by our Board of Directors, subject to any statutory or contractual restrictions on the payment of distributions and to any restrictions on the payment of distributions imposed by the terms of any outstanding preferred shares we may issue in the future. Additional Class A Shares are issuable upon the exercise of warrants, as well as exchange of Partner Equity Units, subject to certain vesting and other conditions as discussed below, and upon vesting of equity awards granted under our Amended and Restated 2007 Equity Incentive Plan or 2013 Incentive Plan. The Company also has warrants outstanding to issue an additional 4,338,015 of Class A Shares. See Note 8 for additional details on warrants.

We have also issued RSAs to certain active executive managing directors. RSAs are restricted Class A shares that are not transferable, and are subject to forfeiture, until vesting conditions are met. The RSAs entitle the holders of record to one vote per share on all matters submitted to a vote of our shareholders and, as of December 31, 2021, the RSAs represent 5.8% of our total combined voting power. The RSAs are held solely by active executive managing directors and have no economic rights until they vest upon satisfying a service condition and, when applicable, certain market performance conditions based on achievement of targeted total shareholder return on Class A Shares. RSAs without market performance vesting conditions accrue dividend equivalents in the form of additional RSAs, and RSAs with market performance vesting conditions do not begin to accrue dividend equivalents until the market performance conditions have been achieved.

*Class B Shares*. Class B Shares have no economic rights and are not publicly traded, but rather entitle the holders of record to one vote per share on all matters submitted to a vote of our shareholders and, as of December 31, 2021, the Class B Shares represent 53.4% of our total combined voting power. The Class B Shares are held solely by current and former executive managing directors and provide them with a voting interest in Sculptor Capital Management, Inc. commensurate with their economic interest in the Sculptor Operating Group in the form of Group A Units, Group A-1 Units (until a corresponding number of Group E Units (other than Group E-2 Units) have vested), Group E Units (once such Group E Units have vested) and Group P Units (assuming such Group P Units are participating). Each executive managing director holding Group A Units, Group A-1 Units (until a corresponding number of Group E Units) have vested), vested Group E Units or Group P Units holds an equal number of Class B Shares. Upon an issuance of Group A Units or Group P Units to an executive managing director or the vesting of such executive managing director's Group E Units, an equal number of Class B Shares is also issued to such executive managing director. Upon the exchange by an executive managing director of a Partner Equity Unit for a Class A Share as further discussed below, the corresponding Class B Share is canceled. Class B Shares that relate to our Group A-1 Units will be voted pro rata in accordance with the vote of the Class A Shares until a corresponding Group E Unit has vested.

#### Sculptor Operating Group Entities

We conduct our business through the Sculptor Operating Group. Historically, we have used more than one Sculptor Operating Group entity to segregate our operations for business, financial, tax and other reasons. We may increase or decrease the number of our Sculptor Operating Group entities and intermediate holding companies based on our views as to the appropriate balance between administrative convenience and business, financial, tax and other considerations.

The Sculptor Operating Group currently consists of Sculptor Capital LP, Sculptor Capital Advisors LP and Sculptor Capital Advisors II LP, and each of their consolidated subsidiaries (collectively, the "Sculptor Operating Partnerships" and collectively with their consolidated subsidiaries, the "Sculptor Operating Group"). Sculptor Capital Management, Inc. holds its interests in the Sculptor Operating Group indirectly through Sculptor Capital Holding Corporation ("Sculptor Corp"), a wholly owned subsidiary of Sculptor Capital Management, Inc. Sculptor Corp is the sole general partner of each of the Sculptor Operating Partnerships and, therefore, generally controls the business and affairs of such entities. The Sculptor Operating Group currently has the following units outstanding: Group A Units, Group B Units, Group E Units and Group P Units.

The Group A Units and Group B Units have no preference or priority over other securities of the Sculptor Operating Group (other than the Group E Units and Group P Units to the extent described below) and, upon liquidation, dissolution or winding up, will be entitled to any assets remaining after payment of all debts and liabilities of the Sculptor Operating Group.

Group A Units. Our current and former executive managing directors own 100% of the Group A Units, which as of December 31, 2021, represent a 28.0% equity interest in the Sculptor Operating Group. Currently, Group A Units are

exchangeable for our Class A Shares at the discretion of the Exchange Committee (which consists of the Chief Executive Officer and the Chief Financial Officer of Sculptor Capital Management, Inc.) (or the cash equivalent thereof), on a one-for-one basis, subject to vesting requirements by our executive managing directors, book-up requirements, transfer restrictions and certain exchange rate adjustments for splits, unit distributions and reclassifications. In connection with the Recapitalization, the Sculptor Operating Partnerships initiated a distribution holiday (the "Distribution Holiday"). Holders of Group A Units do not receive distributions on such units during the Distribution Holiday. Each of our executive managing directors may exchange his or her vested and booked-up Group A Units over a period of two years in three equal installments commencing upon the final day of the Distribution Holiday, from the later of the date on which they would have been exchangeable in accordance with the foregoing and the date on which they become vested and booked-up Group A Units) (and thereafter such units will remain exchangeable), in each case, subject to certain restrictions (including, among other things, in connection with the Company's insider trading policy in respect of affiliate holders and in certain circumstances where the exchange would be likely to impact the Company's ability to use net operating losses). On the date of the Recapitalization, each Group A Unit then outstanding was recapitalized into 0.65 Group A Units and 0.35 Group A-1 Units. See Note 3 to our consolidated financial statements included in this report for additional information.

*Group A-1 Units.* Group A-1 Units are interests into which 0.35 of each Group A Unit then outstanding was recapitalized in connection with the Recapitalization. The Group A-1 Units will be canceled at such time and to the extent that the Group E Units granted in connection with the Recapitalization and associated with such Group A-1 Units vest and achieve a book-up. Group A-1 Units are not eligible to receive distributions at any time. However, the holders of Group A-1 Units shall participate in any sale, change of control or other liquidity event. In the Recapitalization, the holders of the 2016 Preferred Units forfeited 749,813 Group A Units, which were also recapitalized into Group A-1 Units.

*Group B Units.* Sculptor Corp holds a general partner interest and Group B Units in each Sculptor Operating Partnership that it controls. Group B Units are issued in respect to Class A Shares and Sculptor Corp owns 100% of the Group B Units, which, as of December 31, 2021, represent a 47.8% equity interest in the Sculptor Operating Group. Except during the Distribution Holiday, the Group B Units are economically identical to the Group A Units and represent common equity interests in our business, but are not exchangeable for Class A Shares and are not subject to vesting, forfeiture or minimum retained ownership requirements.

*Group E Units.* Group E Units are limited partner profits interests issued to certain executive managing directors that are only entitled to future profits and gains. Each Group E Unit converts into a Group A Unit and becomes exchangeable for one Class A Share (or the cash equivalent thereof) to the extent there has been a sufficient amount of appreciation for a Group E Unit to achieve a book-up target and, subject to other conditions contained in the limited partnership agreements of the Sculptor Operating Partnerships, the Distribution Holiday has ended (or an earlier exchange date is established by the Exchange Committee). The Group E Units are entitled to share in residual assets upon liquidation, dissolution or winding up and become eligible to participate in any tag along right, in a change of control transaction or other liquidity event only to the extent of their relative positive capital accounts (if any). One Class B Share will be issued to each holder of Group E Units upon the vesting of each such holder's Group E Unit, at which time, with respect to all Group E Units (other than Group E-2 Units), a corresponding number of Class B Shares held by holders of Group A-1 Units will be canceled. The general partner of the Sculptor Operating Partnerships may conditionally issue additional Group E Units to active executive managing directors, in an aggregate number not to exceed the amount described in the Sculptor Operating Partnerships' limited partnership agreements. The Group E Units convert into Group A Units to the extent they become economically equivalent to Group A Units. As part of the Recapitalization, holders of Group E Units will not receive distributions during the Distribution Holiday. See Note 3 to our consolidated financial statements included in this report for additional information.

*Group P Units.* On March 1, 2017, we issued Group P Units to certain executive managing directors. In December 2021, we issued additional Group P Units to certain executive managing directors and many Group P Units that were previously held by executive managing directors were forfeited. Group P Units entitle holders to receive distributions of future profits of the Sculptor Operating Group, and each Group P Unit becomes exchangeable for one Class A Share (or the cash equivalent thereof), in each case upon satisfaction of certain service and market performance conditions at such time and, with respect to exchanges, to the extent there has been sufficient appreciation for a Group P Unit to achieve a book-up target and, subject to other conditions contained in the limited partnership agreements of the Sculptor Operating Partnerships, the Distribution Holiday has ended (or an earlier exchange date is established by the Exchange Committee). The Group P Units are entitled to share in residual assets upon liquidation, dissolution or winding up and become eligible to participate in any tag along right, in a change of control

transaction or other liquidity event only to the extent that certain market performance conditions are met and to the extent of their relative positive capital accounts (if any).

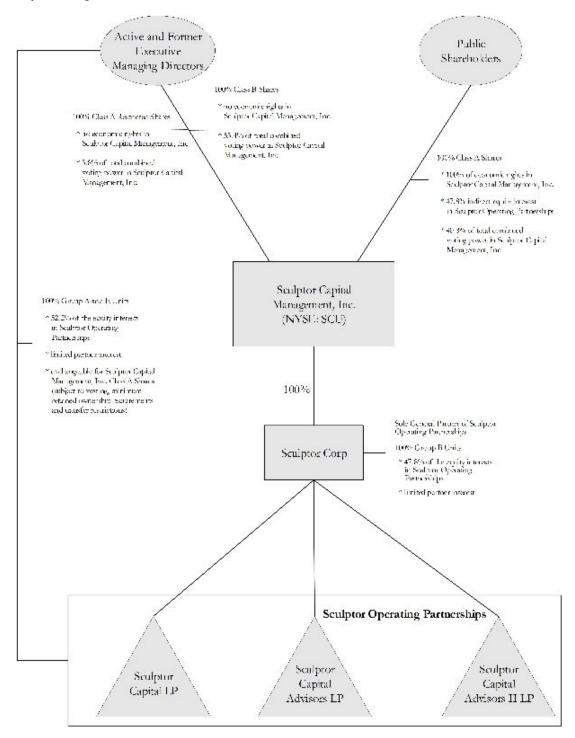
The terms of the Group P Units may be varied for certain executive managing directors. See Note 13 to our consolidated financial statements included in this report for additional information regarding the terms of the Group P Units.

#### **Restricted Share Units**

We grant RSUs as a form of compensation to our employees and executive managing directors. An RSU entitles the holder to receive a Class A Share, or cash equal to the fair value of a Class A Share at the election of the Board of Directors, upon completion of the requisite service period. We may grant, from time to time, RSUs that entitle the holder to receive cash equal to fair value of a Class A Share upon completion of the requisite service period. All of the RSUs granted to date accrue dividend equivalents equal to the dividend amounts paid on our Class A Shares. To date, these dividend equivalents have been awarded in the form of additional RSUs that also accrue additional dividend equivalents. Delivery of dividend equivalents on outstanding RSUs is contingent upon the vesting of the underlying RSUs. As part of the Recapitalization, certain RSUs held by directors and certain executive managing directors are limited in the amount of dividend equivalents they may receive during the Distribution Holiday. See Note 3 to our consolidated financial statements included in this report for additional information.

In 2018, we began granting PSUs. A PSU entitles the holder to receive a Class A Share, or cash equal to the fair value of a Class A Share at the election of the Board of Directors, upon completion of the requisite service period, as well as satisfying certain performance conditions based on achievement of targeted total shareholder return on Class A Shares. PSUs do not accrue dividend equivalents. See Note 13 to our consolidated financial statements included in this report for additional information regarding RSUs and PSUs.

The diagram below depicts our organizational structure as of December 31, 2021:



This diagram does not give effect to 4,338,015 Class A Shares that would be issued if all of our outstanding warrants were exercised. In addition, this diagram does not give effect to 3,336,249 RSUs that were outstanding as of December 31, 2021, which were granted to our executive managing directors, managing directors, other employees and the independent members of our Board of Directors. Also not presented in the diagram above are 5,455,715 Group P Units and 800,000 PSUs. The Group P Units and PSUs are not participating in the economics of Sculptor Operating Group, as the applicable Market Conditions (as defined in Note 13 to our consolidated financial statements) have not yet been met as of December 31, 2021. However, certain PSUs vested in the second quarter of 2021 at which time they were converted into Class A Shares. Further, not presented in the diagram above are Class C Non-Equity Interests, which are non-equity interests in the Sculptor Operating Group entities held by our executive managing directors. No holder of Class C Non-Equity Interests will have any right to receive distributions on such interests. Our executive managing directors hold all of the Class C Non-Equity Interests, which may be used for discretionary income allocations, including the cash element of any discretionary annual performance awards paid to our executive managing directors. References to bonuses throughout this annual report include any Class C Non-Equity Interests distributions.

#### Human Capital

As of December 31, 2021, our worldwide headcount was 337, including 27 active executive managing directors and 57 managing directors, consisting of 110 investment professionals, 203 global infrastructure professionals and 24 client partner group professionals. We have built an experienced cross-functional team with a well-established presence in the United States, Europe and Asia.

#### Diversity, Equity and Inclusion

Sculptor is strongly committed to cultivating and growing a culture of diversity and inclusion. We believe that a breadth of backgrounds, experiences and knowledge is a competitive advantage and enhances the well-being and effectiveness of our employees. Sculptor's diversity, equity and inclusion initiatives aim to recruit, retain, and promote diverse talent, as well as to engage and train employees with these goals in mind. We encourage employees to participate in and support one another through our affinity networks. Our current networks include affinity groups for Women, LGBTQ, Black & African American, Asian, and Hispanic & Latino employees. These groups assist in fostering diverse recruiting and retention efforts.

Recruiting and developing diverse talent is an ongoing focus for Sculptor. Sculptor targets a diverse candidate population through its recruiting efforts and partnerships with relevant organizations. Sculptor's developmental efforts include day-to-day mentoring, training and firm-wide events. We also seek to promote diverse talent, including into senior leadership roles, wherever appropriate, which supports retention of diverse employees.

Sculptor's annual employee performance review process is essential to establishing an equitable environment and to retaining our employees. The process ensures that employees receive detailed feedback on their performance on a formal basis at least once a year. Because compliance and ethics are a fundamental component of our firm's culture, compliance with these key principles is part of our performance review process. Our review process also includes an evaluation of employees' participation in promoting an inclusive firm culture. In connection with our goal to retain diverse talent and ensure an equitable environment, we regularly conduct pay equity reviews across all levels and groups within the firm.

#### Compensation and Benefits

We believe that equitable compensation and incentive programs are critical to hiring and retaining highly qualified people. We seek to provide a pay and benefits package that is competitive within the local marketplace for our industry to reward and retain our employees and attract new talent.

Our annual discretionary performance-based cash bonus program is a significant component of our compensation program and rewards employees based in part on firm performance which directly aligns our employees with our financial performance and strategic goals. To further align the interests of our employees and to cultivate a strong sense of ownership and commitment to our firm, certain employees are also eligible to receive awards of restricted stock units or participate in our other long-term incentive programs. Additionally, we provide our employees with a comprehensive benefits package which includes, among other benefits, support and coverage for physical and mental wellness. These offerings are consistent with our commitment to the health, safety and well-being of our employees.

#### **Regulatory Matters**

Our business is subject to extensive regulation, including periodic examinations and regulatory investigations, by governmental and self-regulatory organizations in the jurisdictions in which we operate around the world. Since 1999, we have been registered with the SEC as an investment adviser under the Advisers Act. We are also a company subject to the registration and reporting provisions of the Exchange Act, and therefore subject to regulation and oversight by the SEC. As a company with a class of securities listed on the NYSE, we are subject to the rules and regulations of the NYSE. In addition, among other rules and regulations, we are subject to regulation by the Department of Labor under the U.S. Employee Retirement Income Security Act of 1974, which we refer to as "ERISA." As a registered commodity pool operator and a registered commodity trading advisor, we are subject to regulation and oversight by the Commodity Futures Trading Commission, which we refer to as the "CFTC." We are also subject to regulation and oversight by the National Futures Association in the U.S., as well as other regulatory bodies.

Our European and Asian operations, and our investment activities around the globe, are subject to a variety of regulatory regimes that vary country by country, including the U.K. Financial Conduct Authority, and the Securities and Futures Commission in Hong Kong. Currently, governmental authorities in the U.S. and in the other countries in which we operate have proposed additional disclosure requirements and regulation of hedge funds and other alternative asset managers.

See "Item 1A. Risk Factors—Risks Related to Our Business—Extensive regulation of our business affects our activities and creates the potential for significant liabilities and penalties. Our reputation, business, financial condition or results of operations could be materially affected by regulatory issues," "—Increased regulatory focus in the U.S. could result in additional burdens on our business," and "—Regulatory changes in jurisdictions outside the U.S. could adversely affect our business".

#### **Global Compliance Program**

We have implemented a global compliance program to address the legal and regulatory requirements that apply to our company-wide operations. We have structured our global compliance program to address the requirements of each of our regulators, as described above, as well as the requirements necessary to support our global securities, futures, swaps, commodities and loan trading operations.

Our compliance program includes comprehensive policies and procedures that have been designed and implemented to monitor compliance with these requirements. All employees are required to complete certain annual trainings to ensure that they have the information and skills necessary to perform their duties in accordance with all applicable laws and regulations and Sculptor's requirements for the workplace. Mandatory annual compliance trainings are designed to reinforce our policies and procedures related to matters such as the handling of material non-public information, conflicts of interest and employee securities trading. Annual training specifically targeted at ensuring the understanding of and compliance with the FCPA and, as applicable, other foreign anti-corruption laws and regulations is mandatory for employees and executives responsible for structuring, supervising, ensuring compliance of and executing accounting functions for private deals, as well as for employees who interact with or provide reporting to investors. Annual trainings also cover areas relating to information security, as well as harassment prevention. In addition to a robust internal compliance framework, we have strong relationships with a global network of local attorneys specializing in compliance matters to help us quickly identify regulatory changes and address compliance issues as they arise.

#### Information about our Executive Officers

Set forth below is certain information regarding our executive officers as of the date of this filing.

James S. Levin, 39, is the Chief Investment Officer and Chief Executive Officer for Sculptor Capital. He is also a member of the Company's Partner Management Committee, a member of the Company's Board of Directors, an Executive Managing Director and a member of the Portfolio Committee. Prior to joining Sculptor Capital in 2006, Mr. Levin was an

Associate at Dune Capital Management LP. Prior to that, Mr. Levin was an analyst at Sagamore Hill Capital Management, L.P. Mr. Levin holds a B.A. in Computer Science from Harvard University.

**Dava Ritchea**, 37, is the Chief Financial Officer of Sculptor Capital. She is also an Executive Managing Director and a member of the Company's Partner Management Committee. Prior to joining Sculptor Capital in 2021, Ms. Ritchea served as Chief Financial Officer at Assured Investment Management (formerly known as BlueMountain Capital Management) from January 2017, and vice president of business management and strategy from October 2013 to January 2017. Prior to joining Assured Investment Management in 2013, Ms. Ritchea worked at Barclays Capital, Credit Suisse and Lehman Brothers in several investment banking and strategy roles. Ms. Ritchea received a B.S. in Business Administration with a minor in Mathematics from Carnegie Mellon University.

Wayne Cohen, 47, is the President and Chief Operating Officer for Sculptor Capital. He is also an Executive Managing Director, a member of the Company's Partner Management Committee and a member of the Company's Board of Directors. In this role, Mr. Cohen has a broad scope of responsibilities managing day-to-day operations of Sculptor Capital, including overseeing non-investment functions and leading strategic initiatives. Mr. Cohen joined the Company in 2005 working as an Attorney and General Counsel. Prior to joining Sculptor Capital, he was an Attorney at Schulte Roth & Zabel LLP. Mr. Cohen holds a B.A. in International Relations from Tulane University and a J.D. from New York University School of Law.

**David M. Levine**, 54, is the Chief Legal Officer for Sculptor Capital. He is also an Executive Managing Director and a member of the Company's Partner Management Committee. In this role, Mr. Levine oversees the Company's legal team and the management of its legal affairs. Mr. Levine has over 20 years practicing securities law. Prior to joining Sculptor Capital in January 2017, Mr. Levine spent 15 years at Deutsche Bank AG, where he served as Global Head of Litigation and Regulatory Enforcement. From 1993 through 2001, Mr. Levine worked at the SEC in both New York and in the Washington D.C. headquarters. During this time he served in a variety of roles including as the agency's Chief of Staff, as well as Senior Adviser to the Director of Enforcement. Mr. Levine holds a B.S. from SUNY Albany, and a J.D. Degree from Hofstra University School of Law where he was valedictorian and an editor of the law review.

Hap Pollard, 43, is an Executive Managing Director and Chief Accounting Officer for Sculptor Capital. In this role, Mr. Pollard oversees the Public Entity, Corporate Finance and Accounting teams. He is responsible for the global corporate accounting function, which includes fund accounting, monthly and quarterly close processes, SEC filings, management reporting, expense management, treasury, compensation and regulatory reporting. Prior to joining Sculptor Capital in 2007, Mr. Pollard was a Senior Manager of Financial Accounting and Control within the Asset Management Division at Morgan Stanley. Prior to that, he was an Auditor at KPMG and McGladrey & Pullen. Mr. Pollard holds a Bachelor of Science in Accounting from the University of Richmond. He is a Certified Public Accountant certified in the State of Virginia.

#### Item 1A. Risk Factors

In the course of conducting our business operations, we are exposed to a variety of risks that are inherent to or otherwise impact the alternative asset management business. Any of the risk factors we describe below have affected or could materially adversely affect our business, results of operations, financial condition and liquidity. The market price of our Class A Shares could decline, possibly significantly or permanently, if one or more of these risks and uncertainties occur. Certain statements in "Risk Factors" are forward-looking statements. See "Forward-Looking Statements." In addition, the continuation or a resurgence of the COVID-19 pandemic could heighten many other risks described below and elsewhere in this annual report.

#### **Risks Related to Our Business**

Difficult global market, economic or geopolitical conditions may materially adversely affect our business and cause significant volatility in equity and debt prices, interest rates, exchange rates, commodity prices and credit spreads. These factors can materially adversely affect our business in many ways, including by reducing the value or performance of the investments made by our funds and by reducing the ability of our funds to raise or deploy capital, each of which could materially adversely affect our financial condition and results of operations.

The success and growth of our business are highly dependent upon conditions in the global financial markets and economic and geopolitical conditions throughout the world that are outside of our control and difficult to predict. Factors such as equity prices, equity market volatility, asset or market correlations, interest rates, counterparty risks, availability of credit, inflation rates, economic uncertainty, changes in laws or regulation (including laws relating to the financial markets generally or the taxation

or regulation of the hedge fund industry), trade barriers and tariffs, disease, commodity prices, currency exchange rates and controls, and national and international political circumstances (including governmental instability or dysfunction, wars, terrorist acts or security operations) can have a material impact on the value of our funds' portfolio investments or our general ability to conduct business. Difficult market, economic and geopolitical conditions can negatively impact those valuations and our ability to conduct business, which in turn would reduce or even eliminate our revenues and profitability, thereby having a material adverse effect on our business, financial condition or results of operations. As a global alternative asset manager, we seek to generate consistent, positive, absolute returns across all market cycles for the investors in our funds. Our ability to do this has been, and in the future may be, materially impacted by conditions in the global credit or equity financial markets and economic and geopolitical conditions worldwide.

Unpredictable or unstable market, economic or geopolitical conditions have resulted and may in the future result in reduced opportunities to find suitable risk-adjusted investments to deploy capital and make it more difficult to exit and realize value from our existing investments, which could materially adversely affect our ability to raise new funds and increase our Assets Under Management and, therefore, may have a material adverse effect on our business, financial condition or results of operations. In addition, during such periods, financing and merger and acquisition activity may be greatly reduced, making it harder and more competitive for asset managers to find suitable investment opportunities and to obtain funding for such opportunities. If we fail to react appropriately to difficult market, economic and geopolitical conditions, our funds could incur material losses.

## The United Kingdom's withdrawal from the European Union and the implications thereof on United Kingdom, European and global macroeconomics conditions could adversely affect our business.

The United Kingdom (the "UK") left the European Union (the "EU") on January 31, 2020 (commonly referred to as "Brexit"). During an 11 month transition period, the UK and the EU agreed to a Trade and Cooperation Agreement which sets out the agreement for certain parts of the future relationship between the EU and the UK from January 1, 2021. The Trade and Cooperation Agreement does not provide the UK with the same level of rights or access to all goods and services in the EU as the UK previously maintained as a member of the EU and during the transition period. In particular the Trade and Cooperation Agreement does not include an agreement on financial services which is yet to be agreed. Accordingly, uncertainty remains in certain areas as to the future relationship between the UK and the EU. In any case, as of January 1, 2021, our UK FCA-authorized affiliate, Sculptor Capital Management Europe Limited ("SCME"), ceased to be entitled to exercise single market passport rights to provide investment services in or into the EEA on a cross-border services basis.

From January 1, 2021, EU laws ceased to apply in the UK. However, many EU laws have been transposed into English law and these transposed laws will continue to apply until such time that they are repealed, replaced or amended. Depending on the terms of any future agreement between the EU and the UK on financial services, substantial amendments to English law may occur, and it is impossible to predict the consequences on our funds, their investments, and our business. Such changes could be materially detrimental to investors.

Although one cannot predict the full effect of Brexit, it could have a significant adverse impact on the UK, European and global macroeconomic conditions and could lead to prolonged political, legal, regulatory, tax and economic uncertainty. This uncertainty is likely to continue to impact the global economic climate and may impact opportunities, pricing, availability and cost of bank financing, regulation, values or exit opportunities of companies or assets based, doing business, or having service or other significant relationships in, the UK or the EU, which may negatively impact our business, including companies or assets held or considered for prospective investment by our funds.

Brexit may result in an adverse effect on the management of market risk and, in particular, asset and liability management due in part to redenomination of financial assets and liabilities, an adverse effect on our ability, and the ability of our affiliates to manage, operate and invest in our funds and increased legal, regulatory or compliance burden for us, our affiliates and/or our funds, each of which may have a negative impact on the operations, financial condition, returns or prospects of our funds, which may have a negative impact on our business.

Areas where the uncertainty created by the UK's withdrawal from the EU is relevant include, but are not limited to, trade within Europe, foreign direct investment in Europe, the scope and functioning of European regulatory frameworks (including with respect to the regulation of alternative investment fund managers and the distribution and marketing of alternative

investment funds), industrial policy pursued within European countries, immigration policy pursued within EU countries, the regulation of the provision of financial services within and to persons in Europe and trade policy within European countries and internationally. The volatility and uncertainty caused by the withdrawal may adversely affect the value of our funds' investments and the ability to achieve the investment objective of our funds, as well as the investment objectives of our business.

# An investment in our Class A Shares is not an alternative to an investment in any of our funds, and the returns of our funds should not be considered as indicative of any returns expected on our Class A Shares, although poor investment performance of, or lack of capital flows into, the funds we manage could have a materially adverse impact on our revenues and, therefore, the returns on our Class A Shares.

The returns on our Class A Shares are not directly linked to the historical or future performance of the funds we manage or the manager of those funds. Even if our funds experience positive performance and our Assets Under Management increase, holders of our Class A Shares may not experience a corresponding positive return on their Class A Shares.

However, poor performance of the funds we manage will cause a decline in our revenues from such funds, and may therefore have a negative effect on our performance and the returns on our Class A Shares. If we fail to meet the expectations of our fund investors or otherwise experience poor investment performance, whether due to difficult economic and financial conditions or otherwise, our ability to retain existing Assets Under Management and attract new investors and capital flows could be materially adversely affected. In turn, the management fees and incentive income that we would earn would be reduced and our business, financial condition or results of operations would suffer, thus negatively impacting the price of our Class A Shares. Furthermore, even if the investment performance of our funds is positive, our business, financial condition or results of operations and the price of our Class A Shares could be materially adversely affected if we are unable to attract and retain additional Assets Under Management consistent with our past experience, industry trends or investor and market expectations.

## Investors in our funds have the right to redeem their investments in our funds on a regular basis and could redeem a significant amount of Assets Under Management during any given quarterly period, which would result in significantly decreased revenues.

Subject to any specific redemption provisions applicable to a fund, investors in our multi-strategy and opportunistic credit funds may generally redeem their investments in our funds on an annual or quarterly basis following the expiration of a specified period of time (typically between one and three years), although certain investors generally may redeem capital during such specified period upon giving proper notice. In a declining market, during periods when the alternative asset management industry generally experiences outflows, or in response to specific events that occur at the Company, we could experience increased redemptions and a consequent reduction in our Assets Under Management. Furthermore, investors in our funds may also invest in funds managed by other alternative asset managers that have restricted or suspended redemptions or may in the future do so. Such investors may redeem capital from our funds, even if our performance is superior to such other alternative asset managers' performance if they are restricted or prevented from redeeming capital from those other managers. We may experience elevated redemption levels if economic and market conditions remain uncertain or worsen. The decrease in revenues that would result from significant redemptions in our funds could have a material adverse effect on our business, financial condition or results of operations.

# Our business, financial condition or results of operations may be materially adversely impacted by the highly variable nature of our revenues, results of operations and cash flows. In a typical year, a substantial portion of our incentive income and a large portion of our annual discretionary cash bonus expense is determined and recorded in the fourth quarter each year, which means that our interim results are not expected to be indicative of our results for a full year, which can cause increased volatility in the price of our Class A Shares.

Our revenues are influenced by the combination of the amount of Assets Under Management and the investment performance of our funds. Asset flows, whether inflows or outflows, can be highly variable from month-to-month and quarter-to-quarter. Furthermore, our funds' investment performance, which affects the amount of Assets Under Management and the amount of incentive income we may earn in a given year, can be volatile due to, among other things, general market and economic conditions. Accordingly, our revenues, results of operations and cash flows are all highly variable. This variability is exacerbated during the fourth quarter of each year, primarily due to the fact that a substantial portion of our revenues historically has been and we expect will continue to be derived from incentive income from our funds. Such incentive income is contingent on the investment performance of the funds as of the relevant incentive period, which generally is as of the end of each calendar year;

however, as of December 31, 2021, with respect to 68% of Assets Under Management, the initial commitment period can be three years or longer depending on how the assets are invested. The expiration of these commitment periods may occur on dates other than December 31, which, in certain circumstances, may cause increased volatility in our results. Moreover, in a typical year, we determine a large portion of our annual discretionary cash bonus during the fourth quarter based on fund performance for the year. Because this bonus is variable and discretionary, it can exacerbate the volatility of our results. We may also experience fluctuations in our results from quarter to quarter due to a number of other factors, including changes in management fees resulting from changes in the management fee rates we charge our fund investors or due to changes in the values of our funds' investments, as well as capital inflows or outflows. Changes in our operating expenses, unexpected business developments and initiatives and, as discussed above, general economic and market conditions may also cause fluctuations in our results from quarter to quarter. Such variability and unpredictability may lead to volatility or declines in the price of our Class A Shares and cause our results for a particular period not to be indicative of our performance in a future period or particularly meaningful as a basis of comparison against results for a prior period.

The amount of incentive income that may be generated by our funds is uncertain until it is actually crystallized. The commitment period for most of our multi-strategy Assets Under Management is for a period of one year on a calendar-year basis, and therefore we generally crystallize incentive income annually on December 31. We may also recognize incentive income related to fund investor redemptions at other times during the year, as well as on Assets Under Management subject to commitment periods that are longer than one year. We may also recognize incentive income from tax distributions relating to assets with longer-term commitment periods. As a result of these and other factors, our interim results may not be indicative of historical performance or any results that may be expected for a full year.

In addition, all of our hedge funds have "perpetual high-water marks." This means that if a fund investor experiences losses in a given year, we will not be able to earn incentive income with respect to such investor's investment unless and until our investment performance surpasses the perpetual high-water mark. For example, the incentive income we earn is dependent on the net asset value of each fund investor's investment in the fund. However, failure to earn incentive income as a result of any high-water marks that do arise may adversely impact our business, financial condition or results of operations and our ability to make distributions to our Class A Shareholders.

As a result of quarterly fluctuations in, and the related unpredictability of, our revenues and profits, the price of our Class A Shares can experience significant volatility.

#### Competitive pressures in the asset management business could materially adversely affect our business, financial condition or results of operations.

The asset management business remains intensely competitive, with competition based on a variety of factors, including investment performance, the quality of service and level of desired information provided to fund investors, brand recognition and business reputation. We compete for fund investors, highly qualified talent, including investment professionals, and for investment opportunities with a number of hedge funds, private equity firms, specialized funds, traditional asset managers, commercial banks, investment banks and other financial institutions.

A number of factors create competitive risks for us:

- We compete in an international arena and, to remain competitive, we may need to further expand our business into new geographic regions or new business areas where our competitors may have a more established presence or greater experience and expertise.
- A number of our competitors have greater financial, technical, marketing and other resources and more personnel than we do.
- Several of our competitors have raised and continue to raise significant amounts of capital, and many of them have or may pursue investment objectives that are similar to ours, which would create additional competition for investment opportunities and may reduce the size and duration of pricing inefficiencies that many alternative investment strategies seek to exploit.

- Some of our competitors may have higher risk tolerances or different risk assessments, which could allow them to consider a wider variety of
  investments and to bid more aggressively than us for investments that we may want to make.
- Some of our competitors may be subject to less extensive regulation and thus may be better positioned to pursue certain investment objectives and/or be subject to lower expenses related to compliance than us.
- Other industry participants will from time to time seek to recruit our active executive managing directors, investment professionals and other professional talent away from us.

We may lose fund investors in the future if we do not match or provide more attractive management fees, incentive income arrangements, structures and terms than those offered by competitors. However, we may experience decreased revenues if we match or provide more attractive management fees, incentive income arrangements, structures and terms offered by competitors. In addition, changes in the global capital markets could diminish the attractiveness of our funds relative to investments in other investment products. This competitive pressure could materially adversely affect our ability to make successful investments and limit our ability to raise future successful funds, either of which would materially adversely impact our business, financial condition or results of operations.

If our investment performance, including the level and consistency of returns or other performance criteria, does not meet the expectations of our fund investors, it will be difficult for our funds to retain or raise capital and for us to grow our business. Additionally, even if our fund performance is strong, it is possible that we will not be able to attract additional capital. Further, the allocation of increasing amounts of capital to alternative investment strategies over the long term by institutional and individual investors may lead to a reduction in profitable investment opportunities, including by driving prices for investments higher and increasing the difficulty of achieving consistent, positive, absolute returns.

Competition for fund investors is based on a variety of factors, including:

- Investment performance.
- · Investor liquidity and willingness to invest.
- Investor perception of investment managers' ability, drive, focus and alignment of interest with them.
- Investor perception of robustness of business infrastructure and financial controls.
- Transparency with regard to portfolio composition.
- Investment and risk management processes.
- Quality of service provided to and duration of relationship with investors.
- Business reputation, including the reputation of a firm's investment professionals.
- Level of fees and incentive income charged for services.

If we are not able to compete successfully based on these and other factors, our Assets Under Management, earnings and revenues may be significantly reduced and our business, financial condition or results of operations may be materially adversely affected. Furthermore, if we are forced to compete with other alternative asset managers on the basis of fees, we may not be able to maintain our current management fee and incentive income structures, which drive our revenues and earnings. We have historically competed for fund investors primarily on the investment performance of our funds and our reputation, and not on the level of our fees or incentive income relative to those of our competitors. However, as the alternative asset management sector continues to mature and addresses current market and competitive conditions, there is increasing downward pressure on management fees and a risk that incentive income rates will decline, without regard to the historical performance of a manager. Management fee or incentive income rate reductions on existing or future funds, particularly without corresponding increases in

Assets Under Management or decreases in our operating costs, could materially adversely affect our business, financial condition or results of operations. In addition to the competitive pressures described above, as we diversify by offering new or enhanced products and investment platforms, the average management fee rate we earn on our Assets Under Management may fall as a result of a larger proportion of our Assets Under Management being invested in products that earn lower management fee rates. Our average management fee will vary from period to period based on the mix of products that comprise our Assets Under Management.

Even if we are able to compete successfully based on the factors noted above, it is possible we could lose Assets Under Management to our competitors. It is possible that similar circumstances could cause us to experience unusually high redemptions or a decrease in inflows, even if our investment performance and other business attributes are otherwise competitive or superior.

#### Damage to our reputation could harm our business.

Our business is highly competitive and we benefit from being highly regarded in our industry. Maintaining our reputation is critical to attracting and retaining fund investors and for maintaining our relationships with our regulators. Negative publicity regarding our company could give rise to reputational risk which could significantly harm our existing business and business prospects.

The uncertainty surrounding the ongoing COVID-19 pandemic, including the length and severity of its impact on global economic activity, caused a substantial disruption to many benchmark market indices and significantly increased volatility in equity and debt prices, interest and exchange rates, commodity prices and the ratings and cash flows of collateral in the CLOs that we manage. These factors may adversely impact our business in the future, which could adversely impact our business, financial condition, results of operations and liquidity. Additionally, we face various potential operational challenges due to the ongoing COVID-19 pandemic.

The degree to which COVID-19 may continue to impact our business, results of operations, financial condition and liquidity will depend on future developments, which are highly uncertain, difficult to predict and outside of our control, including the continued global spread of COVID-19, the severity and the duration of the pandemic, the deployment and success of the COVID-19 vaccine, further actions that may be taken by governmental authorities, businesses or individuals and how quickly and to what extent normal economic and operating conditions can resume. Risks that could be brought by the continuation of the COVID-19 pandemic include, but are not limited to, dislocations in market prices for investments in our funds, substantial market uncertainty which could lead to a decline in Assets Under Management and other negative effects that could flow from an overall economic downturn. As a result, the further impact on our business, results of operations, financial condition and liquidity cannot be reasonably estimated at this time, but the impact could be significant.

To ensure the safety of our employees and in response to mandated precautions, where applicable, a portion of our employees are working remotely to mitigate the risks associated with COVID-19. While we have been successful in operating our business remotely, unexpected operational challenges may arise in the future. If we or any of our key service providers were to experience material disruptions in the ability for our or their employees to work remotely, our ability to operate our business could be materially adversely impacted. If our employees, including our executive managing directors and key investment professionals, were to become seriously ill, our ability to operate our business could be materially disrupted. Any such disruptions to our business operations could have a material adverse impact on our business, results of operation, financial condition or liquidity.

In addition, the continuation or a resurgence of the COVID-19 pandemic could heighten many other risks described in this annual report.

#### Our indebtedness may restrict our current and future operations, particularly our ability to respond to certain changes or to take future actions.

On September 25, 2020, Sculptor Capital LP, as borrower, (the "Borrower"), and certain other subsidiaries of the Company, as guarantors, entered into a credit and guaranty agreement (the "2020 Credit Agreement"), consisting of (i) a senior secured term loan facility in an initial aggregate principal amount of \$320.0 million (the "2020 Term Loan") and (ii) a senior secured revolving credit facility in an initial aggregate principal amount of \$25.0 million (the "2020 Revolving Credit Facility"). The funding of the 2020 Term Loan occurred on November 13, 2020 (the "Closing Date"). The 2020 Term Loan and the 2020

Revolving Credit Facility mature on the seventh and sixth anniversary of the Closing Date, respectively. In the year ended December 31, 2021, we repaid \$224.4 million of the 2020 Term Loan, leaving a balance of \$95.0 million. The 2020 Revolving Credit Facility remains undrawn.

The 2020 Credit Agreement contains a number of restrictive covenants that collectively impose operating and financial restrictions on the Sculptor Operating Group, including restrictions that may limit their ability to engage in acts that may be in our long-term best interests, including but not limited to:

- Incur certain additional indebtedness or issue certain equity interests.
- Create liens.
- Pay dividends or make other restricted payments.
- Make payments on, or redeem, repurchase or retire, subordinated debt.
- Merge, consolidate, or sell or otherwise dispose of all or any part of their assets.
- Engage in certain transactions with shareholders or affiliates.
- Engage in substantially different lines of business.
- Amend their organizational documents in a manner materially adverse to the lenders.

If we are unable to repay or refinance the debt at or prior to maturity, our business, financial condition and liquidity could be adversely effected.

In addition, the 2020 Credit Agreement requires us to comply with a minimum fee-paying Assets Under Management covenant. A failure to comply with the covenants and other obligations specified in the 2020 Credit Agreement could result in an event of default under 2020 Credit Agreement, which would give the lenders under the 2020 Credit Agreement the right to declare all amounts outstanding under the 2020 Credit Agreement, including accrued and unpaid interest and fees, to be immediately due and payable. If the indebtedness outstanding under 2020 Credit Agreement were to be accelerated, we may not have sufficient cash on hand or be able to sell sufficient assets to repay this indebtedness at such time, which may have a material adverse effect on our business, results of operations and financial condition.

For a description of the 2020 Credit Agreement, please see Note 8 to our consolidated financial statements included in this annual report

#### The replacement of LIBOR with an alternative reference rate, may adversely affect our credit arrangements and our collateralized loan obligation transactions.

LIBOR and certain other "benchmarks" are the subject of recent national, international, and other regulatory guidance and proposals for reform. Given these reforms, LIBOR will likely cease to exist in the future and its benchmark settings may perform differently than in the past or have other consequences which cannot be predicted.

In July 2017, the UK Financial Conduct Authority (the "FCA") announced that it would phase out LIBOR as a benchmark by the end of 2021. The U.S. Federal Reserve, in conjunction with the Alternative Reference Rates Committee ("ARRC"), a steering committee comprised of large U.S. financial institutions, has proposed replacing U.S. dollar LIBOR with a new index calculated by short-term repurchase agreements, backed by Treasury securities called the Secured Overnight Financing Rate ("SOFR"). The first publication of SOFR was released in April 2018. The Bank of England followed suit on April 23, 2018 by publishing its proposed alternative rate, the Sterling Overnight Index Average ("SONIA").

On November 30, 2020, ICE Benchmark Administration Limited ("IBA") announced its intention to cease the publication of (i) all GBP, EUR, CHF and JPY LIBOR settings, and the 1 Week and 2 Month USD LIBOR settings immediately

following the LIBOR publication on December 31, 2021, and (ii) the Overnight and 1, 3, 6 and 12 Month USD LIBOR settings immediately following the LIBOR publication on June 30, 2023, subject to any rights of the FCA to compel IBA to continue publication. On March 5, 2021, the FCA released an announcement confirming that such LIBOR settings would cease to be provided by any administrator and would no longer be representative as of the dates specified in the IBA proposal, and confirmed that the FCA does not expect any LIBOR setting will become unrepresentative before such dates. Concurrent with the announcement made by the IBA, the Federal Reserve Board, the Office of the Comptroller of the Currency, and the Federal Deposit Insurance Corporation released a statement that (i) encouraged banks to cease entering into new contracts that use U.S. dollar LIBOR as a reference rate as soon as practicable and in any event by December 31, 2021, (ii) indicated that new contracts entered into before December 31, 2021 should either utilize a reference rate other than U.S. dollar LIBOR or have robust fallback language that includes a clearly defined alternative reference rate after U.S. dollar LIBOR's discontinuation and (iii) explained that extending the publication of certain U.S. dollar LIBOR tenors until June 30, 2023 would allow most legacy US dollar LIBOR contracts to mature before LIBOR experiences disruptions. The FCA subsequently confirmed that U.S. Dollar LIBOR tenors would either cease to exist or no longer be representative following June 30, 2023. On July 29, 2021, ARRC announced that it recommended Term SOFR, a similar forward-looking term rate which will be based on SOFR, for business loans. Whether or not SOFR and Term SOFR attain market traction as the primary LIBOR replacement remains unclear.

On April 6, 2021, the state of New York enacted legislation (the "New York LIBOR Legislation") addressing the phase-out of LIBOR as a benchmark rate in contracts governed by New York law. The New York LIBOR Legislation provides a statutory remedy for contracts that reference USD LIBOR as a benchmark interest rate but do not include effective fallback provisions that address or operate adequately through a permanent cessation of LIBOR. Under the New York LIBOR Legislation, LIBOR references in such contracts would be replaced with SOFR plus any applicable spread adjustment and any conforming changes selected or recommended by the Federal Reserve Board, the Federal Reserve Bank of New York or by the ARRC. The New York LIBOR Legislation also establishes a safe harbor from liability for the selection and use of the recommended benchmark interest rate.

These announcements mean that LIBOR referencing contracts maturing after June 30, 2023 will need to be amended to reference alternative rates unless they are otherwise subject to contemplated regulatory or legislative remediation. These developments and uncertainties around further legislative or regulatory developments may adversely affect the market for LIBOR-based financial instruments, including interest rates on certain of our floating rate obligations, loans, deposits, derivatives, and other financial instruments tied to LIBOR rates, as well as the revenue and expenses associated with those financial instruments.

The Company commenced an enterprise-wide initiative to identify and help mitigate associated with the expected discontinuance of LIBOR. An internal LIBOR transition working group meets regularly, engages with industry working groups, and leverages regulatory best practice guidelines to help effectuate the transition. As of December 31, 2021, the Company had direct exposure to U.S. Dollar LIBOR-linked interest rate settings through its 2020 Credit Agreement, and certain CLO Investments Loans. To address a potential cessation of LIBOR, the 2020 Credit Agreement provides for an agreed upon methodology to establish a new floating rate reference plus new applicable spreads. For our latest generation of CLOs, we have been incorporating provisions to address a potential transition from LIBOR, however certain older CLOs may not currently have been amended to contain clear LIBOR transition procedures. For these older CLOs, legislative remedy such as outlined by the New York LIBOR Legislation may be relied upon.

At this point in time, it remains unclear if there will be further legislative or regulatory developments that might impact LIBOR's replacement in certain contracts. Given characteristic differences between LIBOR and the regulatory endorsed alternative reference rates, there is no guarantee that said reference rates will behave or perform in a manner similar to LIBOR in the future. Given this, it is not possible to predict the effect of LIBOR cessation and adoption of alternative reference rates, including any impact on our LIBOR-linked credit agreements and CLOs. There is no guarantee that a transition from LIBOR to an alternative will not result in broader financial market disruptions, significant increases in benchmark rates, or borrowing costs to borrowers, any of which could have a material adverse effect on our business, result of operations, financial condition, and price of our Class A Shares. Please see "Item 7. Management's Discussion and Analysis of Financial Condition and Results of Operations—Liquidity and Capital Resources—Risks to Our Liquidity" for additional information.



## Our business and financial condition may be materially adversely impacted by the loss of any of our key executive managing directors, particularly certain members of our Partner Management Committee.

The success of our business depends on the efforts, judgment and personal reputations of our key executive managing directors, particularly certain members of our Partner Management Committee. Our key executive managing directors' reputations, expertise in investing and risk management, relationships with investors in our funds and third parties on which our funds depend for investment opportunities and financing are each critical elements in operating and expanding our business. The loss of any of these individuals – including James Levin, who as of April 1, 2021 has assumed the role of Chief Executive Officer in addition to Chief Investment Officer – could harm our business and jeopardize our relationships with our fund investors and members of the business community. We believe our performance is highly correlated to the performance of these individuals. Accordingly, the retention of our key executive managing directors is crucial to our success, but none of them is obligated to remain actively involved with us. In addition, if any of our key executive managing directors could choose to invest with that competitor rather than in our funds. The loss of the services of any of our key executive managing directors could have a material adverse effect on our business, financial condition or results of operations, including on the performance of our funds, our ability to retain and attract fund investors and highly qualified employees and our ability to raise new funds.

In addition, investors in most of our funds have certain key person provisions that are triggered upon the loss of services of one or more key investment professionals and could, upon the occurrence of such event, provide the investors in the funds with certain rights such as earlier redemption rights (including by conversion to interests providing for more frequent liquidity) or rights providing for the termination or suspension of the funds' investment periods and/or wind-down of the funds. Accordingly, the loss of such key investment professionals could result in significant or earlier redemptions from our funds or disruption of the funds' investment activities, which could have a material adverse impact on our business, financial condition or results of operations, and could harm our ability to maintain or grow our Assets Under Management in existing funds or raise additional funds in the future. Withdrawals exercised pursuant to key person provisions could lead to a liquidation of certain funds and a corresponding elimination of our management fees and potential to earn incentive income beyond the withdrawal dates with respect to such funds.

## Our ability to retain and attract executive managing directors, managing directors and other investment professionals is critical to the success and growth of our business.

Our investment performance and ability to successfully manage and expand our business, including into new geographic areas, is largely dependent on the talents and efforts of highly skilled individuals, including our active executive managing directors, managing directors and other investment professionals. Accordingly, our future success and growth depend on our ability to retain and motivate our active executive managing directors and other key personnel and to strategically recruit, retain and motivate new talent. We may not be successful in our efforts to recruit, retain and motivate the required personnel as the global market for qualified investment professionals is extremely competitive, particularly in cases where we are competing for qualified personnel in geographic or business areas where our competitors have a significantly greater presence or more extensive experience. We compete intensely with businesses both within and outside the alternative asset management industry for highly talented and qualified personnel. Accordingly, in order to retain and attract talent, our total compensation and benefits expense could increase to a level that may materially adversely affect our profitability and reduce our cash available for distribution to our executive managing directors and Class A Shareholders.

It may be difficult for us to retain and motivate our active executive managing directors after their interests in our business are fully vested and they are permitted to exchange their interests for Class A Shares that they can sell. All of the Group A units granted to executive managing directors since then are now also fully vested. The Group E Units granted to our active executive managing directors in connection with the Recapitalization generally vest in the future subject to vesting conditions. Sculptor Operating Group common units otherwise granted to our executive managing directors, including awards granted under our Incentive Program established in 2017 (the "2017 Incentive Program"), continue to vest over time. The holder of any Group A Units generally has the right to exchange each of his or her Group A Units for one of our Class A Shares (or, at our option, the cash equivalent thereof), subject to vesting and book-up requirements and transfer restrictions under the Sculptor Operating Partnerships' limited partnership agreements and the Class A Unit Exchange Agreement (as defined below). Beginning on the final day of the Distribution Holiday, each of our executive managing directors may exchange his or her vested and booked-up Group A Units over a period of two years in three equal installments commencing upon the final day of the Distribution Holiday



and on each of the first and second anniversary thereof (or, for units that become vested and booked-up Group A Units after the final day of the Distribution Holiday, from the later of the date on which they would have been exchangeable in accordance with the foregoing and the date on which they become vested and booked-up Group A Units) (and thereafter such units will remain exchangeable), in each case, subject to certain restrictions. For more detail regarding exchange rights of our active executive managing directors, see "—The price of our Class A Shares may decline due to the large number of shares eligible for future sale and for exchange into Class A Shares." See Note 13 to our consolidated financial statements included in this report for additional information on the 2017 Incentive Program and Note 3 to our consolidated financial statements included in this report for additional information.

If we are unable to retain the services of any of our active executive managing directors, the loss of their services could have a material adverse effect on our business, financial condition or results of operations, including by harming our ability to maintain or grow Assets Under Management in existing funds or raise additional funds in the future.

In any year where our funds experience losses and we do not earn incentive income, bonuses for that year (and in subsequent years until such losses are recouped) may be significantly reduced. Reduced bonuses, particularly during subsequent years, could have a material adverse impact on our ability to motivate and retain our investment professionals and other employees.

Furthermore, our active executive managing directors and investment professionals possess substantial experience and expertise in investing, are responsible for locating and executing our funds' investments, have significant relationships with the institutions that are the source of many of our funds' investment opportunities, and in certain cases have strong relationships with our fund investors. Therefore, if our active executive managing directors or investment professionals join competitors or form competing businesses, we could experience a loss of investment opportunities and existing fund investor relationships, which if significant, would have a material adverse effect on our business, financial condition or results of operations.

The Sculptor Operating Partnerships' limited partnership agreements and other agreements entered into with our executive managing directors provide that the ownership interests in our business that are held by our executive managing directors are subject to various transfer restrictions and vesting and forfeiture conditions. In addition, the RSUs that have been awarded to our managing directors, certain executive managing directors and certain other employees are also subject to certain vesting and forfeiture requirements. Further, all of our active executive managing directors and managing directors are subject to certain restrictions with respect to competing with us, soliciting our employees and fund investors and disclosing confidential information about our business. These restrictions, however, may not be enforceable in all cases and can be waived by us at any time. There is no guarantee that these requirements and agreements, or the forfeiture provisions of the Sculptor Operating Partnerships' limited partnership agreements (which are relevant to our executive managing directors) or the agreements we have with our managing directors will prevent any of these professionals from leaving us, joining our competitors or otherwise competing with us. Any of these events could have a material adverse effect on our business, financial condition or results of operations.

## We have experienced and may again experience periods of rapid growth and significant declines in Assets Under Management, which place significant demands on our legal, compliance, accounting, risk management, administrative and operational resources.

Rapid changes in our Assets Under Management may impose substantial demands on our legal, compliance, accounting, risk management, administrative and operational infrastructures. The complexity of these demands, and the time and expense required to address them, is a function not simply of the size of the increase or decrease, but also of significant differences in the investing strategies employed within our funds and the time periods during which these changes occur. For example, expanding our product offerings and entering into new lines of business places additional demands on our infrastructure. Furthermore, our future growth will depend on, among other things, our ability to maintain and develop highly reliable operating platforms, management systems and financial reporting and compliance infrastructures that are also sufficiently flexible to promptly and appropriately address our business needs, applicable legal and regulatory requirements and relevant market and other operating conditions, all of which can change rapidly.

Addressing the matters described above may require us to incur significant additional expenses and to commit additional senior management and operational resources, even if we are experiencing declines in Assets Under Management.



There can be no assurance that we will be able to manage our operations effectively without incurring substantial additional expense or that we will be able to grow our business and Assets Under Management, and any failure to do so could materially adversely affect our ability to generate revenues and control our expenses.

# We are highly dependent on information systems and other technology, including those used or maintained by third parties with which we do business. Any failure or breach in any such systems or infrastructure (including from a cyberattack) could materially impair our business, financial condition or results of operations.

Our business is highly dependent on information systems and technology. We rely heavily on our financial, accounting, trading, risk management and other data processing and information systems to, among other things, execute, confirm, settle and record a very large number of transactions, which can be highly complex and involve multiple parties across multiple financial markets and geographies, and to facilitate financial reporting and legal and regulatory compliance all in an extremely time-sensitive, efficient and accurate manner. We must continually update these systems to properly support our operations and growth, which creates risks associated with implementing new systems and integrating them into existing ones. We also use and rely upon third-party information systems and technology to perform certain business functions. Such third-party technology may be integrated with our own. Therefore, we face additional significant risks that would arise from the failure, disruption, termination or constraints (including, in all respects, via a security breach or other tampering) in the information systems and technology we use. Any of these information systems or technology infrastructures could fail, become disrupted (including by unauthorized security breaches) or otherwise not operate properly or as intended.

In addition, our systems may be subject to cyberattacks. Breaches of our network security systems could involve attacks that are intended to obtain unauthorized access to our proprietary information, destroy data or disable, degrade or sabotage our systems, often through the introduction of computer malware, cyberattacks and other means and could originate from a wide variety of sources, including employees, foreign governments and other unknown third parties outside the firm. The increased use of mobile technology can heighten these and other operational risks. Although we take various measures to ensure the integrity of our systems, there can be no assurance that these measures will always provide sufficient protection. The costs related to cyber or other security threats or disruptions may not be fully insured or indemnified by other means. In addition, cybersecurity has become a top priority for regulators around the world. Many jurisdictions in which we operate have laws and regulations relating to data privacy, cybersecurity and protection of personal information, including, in the EU, the General Data Protection Regulation ((EU) 2016/679) (the "GDPR"), which came into effect on May 25, 2018, as supplemented by various national laws, and further implemented through binding guidance from the European Data Protection Board, and the UK Data Protection Act of 2018 (the "UK Data Protection Act"). The California Consumer Privacy Act, which came into operation on January 1, 2020, provides enhanced consumer protections for California residents, including a private right of action for some data breaches, and imposes civil penalties for violations. The California Privacy Rights Enforcement Act was passed by ballot initiative in November 2020 and will further expand the privacy rights of California residents when most of its substantive provisions go into operation on January 1, 2023. Some jurisdictions, including all 50 U.S. states, have also enacted laws requiring companies to notify individuals of data security breaches involving certain types of personal data. Breaches in security could potentially jeopardize our, our employees' or our fund investors' or counterparties' confidential and other information processed and stored in, and transmitted through, our computer systems and networks, or otherwise cause interruptions or malfunctions in our, our employees', our fund investors', our counterparties' or third parties' operations, which could result in significant losses, increased costs, disruption of our business, liability to our fund investors and other counterparties, regulatory intervention or reputational damage. Furthermore, if we fail to comply with the relevant laws and regulations, it could result in regulatory investigations and penalties, which could lead to negative publicity and may cause our fund investors and clients to lose confidence in the effectiveness of our security measures. Any of these failures, particularly those that directly affect us, could materially impair our business, financial condition or results of operations.

Traditionally we have depended on our headquarters in New York and our London and Hong Kong offices, where most of our personnel are located. Although, we have taken important precautions to limit the impact of failures or disruptions in the information systems and technology infrastructures that we use, as well as the impact of physical disruptions to our New York headquarters, London and Hong Kong offices, these precautions, including our disaster recovery programs, may not be sufficient to adequately mitigate the harm that may result from such a disaster or disruption. However, to ensure the safety of our employees and in response to mandated precautions, where applicable, a portion of our employees are working remotely at this time to mitigate the risks associated with COVID-19. While we believe we have been successful in operating our business

remotely, unexpected operational challenges may arise in the future. If we or any of our key service providers were to experience material disruptions in the ability for our or their employees to work remotely, our ability to operate our business could be materially adversely impacted. In addition, insurance and other safeguards might only partially reimburse us for any losses, if at all.

### Private litigation could result in significant legal and other liabilities and reputational harm, which could materially adversely affect our business, financial condition or results of operations.

We face significant risks in our business that may subject us to private litigation and legal liability. In general, we will be exposed to litigation risk in connection with any allegations of misconduct, negligence, dishonesty or bad faith arising from our management of any fund or by actions taken in the running of our parent company or operating partnerships. We may also be subject to litigation arising from investor dissatisfaction with the performance of our funds, including certain losses due to the failure of a particular investment strategy or improper trading activity, if we violate restrictions in our funds' organizational documents or from allegations that we improperly exercised control or influence over companies in which our funds have large investments. In addition, we are exposed to risks of litigation relating to claims that we have not properly addressed conflicts of interest. Any litigation arising in such circumstances is likely to be protracted, expensive and surrounded by circumstances that could be materially damaging to our reputation and our business. Moreover, in such cases, we would be obligated to bear legal, settlement and other costs, which may be in excess of any available insurance coverage. In addition, although we are indemnified by our funds, our rights to indemnification may be challenged. If we are required to incur all or a portion of the costs arising out of any litigation or investigation as a result of inadequate insurance proceeds, if any, or fail to obtain indemnification from our funds, our business, financial condition or results of operations could be materially adversely affected. In the event any fund-related litigation scenarios described above materialize, it is possible we are made a party to any such litigation. As with the funds, while we maintain insurance, there can be no assurance that our insurance will prove to be adequate. If we are required to incur all or a portion of the costs arising out of litigation, our business, financial condition or results of operations could be materially adversely affected. Furthermore, any such litigation could be protracted, expensive and highly damaging to our reputation, which could result in a significant decline in our Assets Under Management and revenues, even if the underlying claims are without merit. In addition, we may participate in transactions that involve litigation (including the enforcement of property rights) from time to time, and such transactions may expose us to reputational risk and increased risk from countersuits.

### Extensive regulation of our business affects our activities and creates the potential for significant liabilities and penalties. Our reputation, business, financial condition or results of operations could be materially affected by regulatory issues.

Our business is subject to extensive and complex regulation, including periodic examinations and regulatory investigations, by governmental and selfregulatory organizations in the jurisdictions in which we operate and trade around the world. As an investment adviser registered under the Advisers Act and a company subject to the registration and reporting provisions of the Exchange Act, we are subject to regulation and oversight by the SEC. As a company with a class of securities listed on the NYSE, we are subject to the rules and regulations of the NYSE. As a registered commodity pool operator and a registered commodity trading advisor, we are subject to regulation and oversight by the U.S. Commodity Futures Trading Commission ("CFTC") and the National Futures Association. In addition, we are subject to regulation by the Department of Labor under ERISA. In the UK, our UK sub-adviser is subject to regulation by the FCA. Our Asian operations, and our investment activities around the globe, are subject to a variety of other regulatory regimes that vary country by country, including the Securities and Futures Commission in Hong Kong.

The regulatory bodies with jurisdiction over us have the authority to grant, and in specific circumstances to cancel, permissions to carry on our business and the authority to conduct investigations and administrative proceedings. Such investigations and administrative proceedings can result in fines, suspensions of personnel or other sanctions, including censure, the issuance of cease-and-desist orders or the suspension or expulsion of an investment adviser from registration or memberships. For example, a failure to comply with the obligations imposed by the Exchange Act or Advisers Act, including recordkeeping, advertising and operating requirements, disclosure obligations and prohibitions on fraudulent activities, or a failure to maintain our funds' exemption from compliance with the Investment Company Act of 1940 (the "1940 Act") could result in investigations, sanctions and reputational damage, which could adversely affect our business, financial condition or results of operations. Our funds are involved regularly in trading activities that implicate a broad number of U.S. and foreign securities law regimes, including laws governing trading on inside information, market manipulation, anti-corruption, including the FCPA, and a broad number of technical trading requirements that implicate fundamental market regulation policies. Even if an investigation or proceeding does not result in a sanction or the sanction imposed against us or our personnel by a regulator were small in

34

monetary amount, the adverse publicity relating to the investigation, proceeding or imposition of these sanctions could harm our reputation and cause us to lose existing investors or to fail to gain new investors. Furthermore, the legal, technology and other costs associated with regulatory investigations could increase to such a level that they could have a material impact on our business, financial condition or results of operations.

These global financial services regulators affect us not only with their regulations, but also with their examination, inspection and enforcement functions as well. We are routinely subject to examination and inspection and, although we make reasonable efforts to maintain effective compliance programs, there can be no assurances that any such inquiry would not result in a finding or sanction that would adversely affect our business, financial condition or results of operations. Likewise, enforcement investigations and administrative inquiries can be sweeping in nature. Cooperating with these investigations, as is our practice, can be expensive and time-consuming and could distract us from our business operations. In particular, U.S. regulators routinely investigate potentially serious matters such as possible insider trading, market manipulation, misleading disclosure, conflicts of interest, fraud, foreign corruption, including under the FCPA; lesser potential violations, such as books and records inaccuracies, weaknesses in internal controls; and compliance with general reporting and advertising regulations. For the past several years, we have cooperated with a number of ongoing regulatory investigations and examinations, both domestically and internationally, and we expect to be the subject of investigations and examinations in the future. There can be no assurances that ongoing or future investigations will not adversely affect our business, financial condition or results of operations. Enforcement actions and administrative proceedings can result in fines, or other sanctions, including censure, the issuance of a cease-and-desist order, suspension or expulsion of persons or firms from the industry. Such sanctions can harm our reputation and cause and settlements could have a material adverse effect on our business, financial condition or results of operations and related fines and settlements could have a material adverse effect on our business, financial condition or results of operations and related fines

In addition, we regularly rely on exemptions or exclusions from various requirements of the Securities Act, the Exchange Act, the 1940 Act, the Commodity Exchange Act and ERISA in conducting our asset management activities. These exemptions or exclusions are sometimes highly complex and may, in certain circumstances, depend on compliance by third parties whom we do not control. If for any reason these exemptions or exclusions were to become unavailable to us, we could become subject to regulatory action or third-party claims and our business, financial condition or results of operations could be materially adversely affected. Certain of the requirements imposed under the 1940 Act, the Advisers Act, ERISA and by non-U.S. regulatory authorities are designed primarily to ensure the integrity of the financial markets and to protect investors in our funds and are not designed to protect holders of our Class A Shares. At any time, the regulations applicable to us may be amended or expanded by the relevant regulatory authorities. If we are unable to correctly interpret and timely comply with any amended or expanded regulatory requirements, our business, financial condition or results of operations could be adversely impacted in a material way.

We may also be adversely affected if additional legislation or regulations are enacted, or by changes in the interpretation or enforcement of existing rules and regulations imposed by the SEC, other U.S. or foreign governmental regulatory authorities or self-regulatory organizations that supervise the financial markets and their participants. See "*—Increased regulatory focus in the U.S. could result in additional burdens on our business*" and "*—Regulatory changes in jurisdictions outside the U.S. could adversely affect our business*" for additional information. It is impossible to determine the extent of the impact of any new laws, regulations or initiatives that may be proposed, or whether any of the proposals will become law. Compliance with additional new laws or regulations could be difficult and expensive and affect the manner in which we conduct business, and we may be unable to correctly interpret and timely comply with any amended or expanded regulatory requirements, which could have adverse impacts on our business, financial condition or results of operations.

### The FCPA settlements could have a material adverse effect on our ability to raise capital for our funds.

In September 2016, we reached settlements with the DOJ and the SEC, resolving their investigations into our former private investment business in Africa and a 2007 investment by the Libyan Investment Authority in certain of our funds. As part of the settlements, we entered into a Deferred Prosecution Agreement ("DPA") with the DOJ, and our subsidiary, OZ Africa, agreed to plead guilty to one count of conspiracy to violate the anti-bribery provisions of the FCPA. In November 2020, Oz Africa paid approximately \$138.0 million to former shareholders of Africo Resources Ltd. to settle the matter of U.S. v. Oz Africa Management GP, LLC, Cr. No. 16-515 (NGG) (EDNY) and the DPA was terminated shortly thereafter.

The potential negative impact of the FCPA settlements on our ability to raise or retain capital for our funds could adversely affect our business, financial condition or results of operations.

### Increased regulatory focus in the U.S. could result in additional burdens on our business.

The financial industry has become more highly regulated. Legislation has been introduced in recent years in the U.S. relating to financial markets and institutions, including alternative asset management firms, which would result in increased oversight and taxation. There has been, and may continue to be, a related increase in regulatory investigations of the trading and other investment activities of alternative investment funds, including our funds. Such investigations may impose additional expenses on us, may require the attention of senior management and may result in fines if any of our funds are deemed to have violated any regulations.

We are subject to numerous regulations under the Dodd-Frank Wall Street Reform and Consumer Protection Act (the "Dodd-Frank Act"). Title VII of the Dodd-Frank Act (the "Derivatives Title") imposes a comprehensive regulatory regime on over-the-counter ("OTC") derivatives and the operations of the markets for, and the activities of the dealers in and users of, OTC derivatives. The Derivatives Title, among other things: (i) could require certain OTC derivatives, including "swaps" (such as rate, credit, equity and commodity swaps) and "security-based swaps" (swaps and security-based swaps, collectively, "Swaps"), to be traded on a regulated exchange and cleared through a regulated clearing entity, potentially increasing significantly the collateral costs associated with such activities; (ii) imposes initial and variation margin requirements on certain entities whose derivatives are not cleared through a regulated clearing entity; (iii) creates several new classes of CFTC and SEC registrants, including "swap dealers," "security-based swap dealers," "major swap participants" and "major security-based swap participants," that are subject to comprehensive regulation, including minimum net capital, margin, disclosure, reporting and recordkeeping requirements, conflicts of interest policies and procedures, new business conduct standards and other regulatory requirements; and (iv) expands the CFTC's authority to impose speculative position limits with respect to derivative instruments, including Swaps on certain physical commodities (such as Swaps based on oil, gas, precious metals and agricultural commodities) and aggregate position limits for those instruments (including futures and options contracts and other listed instruments that are economically equivalent to such contracts) based on the same underlying physical commodity.

We are and may be directly and indirectly affected by the Derivatives Title and its rules, including but not limited to potential results such as increased clearing and margin costs and decreasing liquidity. The SEC requirements have largely yet to be made effective, but the CFTC requirements are largely in place. The regulatory requirements under the Derivatives Title continue to be developed and there may be further modifications that could impact materially and adversely the funds we manage, the markets in which these funds trade and the counterparties with which these funds engage in transactions. At this time we still cannot fully predict what impact the Derivatives Title will have on us, the funds we manage, our counterparties, the financial services industry or the markets, although we have already seen meaningful impacts on the financial services industry and the markets, both positive and negative.

The Financial Stability Oversight Council (the "Council") has the authority under the Dodd-Frank Act to review nonbank financial companies predominantly engaged in financial activities for potential designation as systematically important financial institutions ("SIFI"). In December 2019, the Council voted to change its methodology for assessing financial stability from its previous entity-specific approach to designation to a products and activities-based approach to designation. This reduces the risk of an entity-level designation, however it remains too early to predict the direction of the forthcoming regulatory environment and the Council retains the authority to designate an entity if an activities-based approach does not adequately address potential risks. If we or any of our funds were to be designated as a SIFI, or otherwise designated by the Council as presenting systemic risk, we would be subject to limitations on our ability to conduct certain activities, along with increased costs of doing business in the form of fees and assessments associated with such designation as well as by virtue of increased regulatory compliance costs, all of which would be likely to adversely affect our competitive position.

On December 10, 2013, U.S. financial regulators adopted final regulations to implement the statutory mandate of the "Volcker Rule" contained in Section 619 of the Dodd-Frank Act. The Volcker Rule limits the ability of certain banking entities to acquire as principal, directly or indirectly, ownership interests in certain private investment funds (referred to in the Volcker Rule as "covered funds"). As a result, the Volcker Rule may cause banking entities and their affiliates that would otherwise invest in our funds to not invest in our funds or CLOs, to invest less capital in our funds or CLOs, reduce or eliminate such investments, or require modifications to the documents governing our funds or CLOs that may adversely affect their performance or

36

attractiveness to other investors or that otherwise may be adverse to our business and the value of our Class A Shares. The Volcker Rule also includes a general prohibition on certain banking entities engaging in activities defined as "proprietary trading." Applicable regulators have proposed amendments and invited comments to the Volcker Rule and the requirements of the Volcker Rule may change over time. The Volcker Rule (including any changes thereto) and its effects could negatively impact our business, financial condition or results of operations.

The Dodd-Frank Act also requires increased disclosure of executive compensation and provides shareholders with the right to a non-binding vote on executive compensation. In addition, the Dodd-Frank Act empowers federal regulators to prescribe regulations or guidelines to prohibit any incentive-based payment arrangements that the regulators determine encourage covered financial institutions to take inappropriate risks by providing officers, employees, directors or principal shareholders with excessive compensation or that could lead to a material financial loss by such financial institutions. Proposed regulations were published in April and May 2016 but it remains unclear when, if at all, federal regulators will adopt final regulations. Until all of the relevant regulations and guidelines have been established, we cannot predict what effect, if any, these developments may have on our business or the markets in which we operate.

Furthermore, the Dodd-Frank Act required the SEC and the CFTC to implement more expansive regulations concerning whistleblowers. The SEC and the CFTC have each adopted rules under this requirement, establishing reward programs for persons who bring information to the SEC or the CFTC. To receive a reward under these programs, the information must lead to the successful enforcement or resolution of a judicial or administrative action brought by the SEC or CFTC that results in a monetary sanction of more than \$1.0 million for a violation of the securities laws or the Commodity Exchange Act, respectively. These rules may result in increased regulatory inquiries or investigations by the SEC or the CFTC. Such inquiries or investigations could impose significant additional expense on us, require the attention of senior management and result in negative publicity and harm to our reputation.

Effective September 23, 2013, and pursuant to a mandate under the Dodd-Frank Act, the SEC adopted amendments to Rule 506 that disqualify issuers, such as our funds, from relying on the exemption from registration provided by Rule 506 in connection with a securities offering structured as a private placement if any "covered persons" are deemed to be "bad actors." Specifically, an issuer generally will be precluded from conducting offerings that rely on the registration exemption provided by Rule 506 if a "covered person" has been subject to a relevant criminal conviction, regulatory or court order or other disqualifying event that occurred on or after September 23, 2013. For these purposes, the "covered persons" of an issuer include directors, certain officers, various entities related to the issuer, solicitors and promoters of the issuer and 20% beneficial owners of the issuer's voting securities. For more detail about risks relating to the FCPA settlement and the related disqualification event which prevents certain of our funds that did not receive a waiver of disqualification from raising capital using Rule 506, see "—The FCPA settlements could have a material adverse effect on our ability to raise capital for our funds."

These and other outstanding rulemakings mandated by the Dodd-Frank Act will be completed by various regulatory bodies and other groups over the next several years, and the Dodd-Frank Act mandates multiple agency reports and studies (which could result in additional legislative or regulatory action). As a result of the regulatory and other action yet to be taken, we do not know what the remaining final regulations under the Dodd-Frank Act will require and it is difficult to predict how significantly the Dodd-Frank Act will affect us. The Dodd-Frank Act will likely increase our administrative costs and could impose additional restrictions on our business.

#### Risk retention regulations could adversely affect our business.

Jurisdictions including the U.S., the EU and UK have adopted risk retention regulations applicable to securitizations and similar transactions, including CLOs and other transactions that we manage or may manage in the future. As a result of these regulations, we may be required to retain, and historically have retained, a portion of the securities or other interests issued in some of these CLOs and other transactions, whether in order to satisfy compliance obligations directly applicable to us or in response to investor demands based on regulatory requirements imposed on such investors. Accordingly, this has required us to utilize capital that could otherwise be deployed in another manner, and we expect that we will need to continue to do so in the future for certain CLOs and other transactions that we may manage in the future. In addition, retaining interests in these transactions increases our exposure to the performance of these transactions and changes in the value of those interests. We have also incurred, and expect to continue to incur, costs and expenses in connection with our efforts to comply with these regulations or related investor demands. We have historically financed the majority of the interests we retain as a result of these regulations,

and expect to continue to do so. Such financing arrangements may impose limitations or restrictions on our business that could adversely affect our business and the price of our Class A Shares.

These risk retention regulations have changed and may continue to change over time, and may be introduced in other jurisdictions, and their interpretation and applicability at any given point in time may be uncertain. For example, as of January 1, 2019, new EU and UK risk retention regulations replaced previously existing EU and UK risk retention regulations for applicable transactions that issue securities on or after January 1, 2019. In addition, in the U.S., a court has held that certain regulators exceeded their statutory authority by requiring managers of "open-market" CLOs to hold risk retention interests in those CLOs under U.S. risk retention regulations. Regulatory uncertainty of this nature may cause us to continue to incur costs and expenses in our efforts to comply with risk retention regulations or in response to the efforts of others to comply with risk retention regulations, and there can be no assurance that those costs and expenses, or the amount of capital we invest in connection with these risk retention regulations, will not increase in the future. Nor can there be any assurance that applicable governmental or regulatory authorities agree with our compliance approaches to these risk retention regulations, which may expose us to liability, including to third parties to whom we have made representations, warranties or covenants regarding such compliance. In the event that we adopt compliance approaches that are subsequently determined to not be required (such as with U.S. "open-market" CLOs), or are less capital-efficient than other approaches subsequently determined to be possible under applicable law, there can be no assurance that we will be able to recover or redeploy capital that we've previously committed (and we may be contractually prohibited from disposing of the related risk retention interests), and we will generally not be able to recover any costs or expenses that we have already incurred.

In addition to any direct effects on us, risk retention regulations may adversely affect markets relevant to our business, such as leveraged loan markets or credit markets generally, which may in turn adversely affect the transactions we manage and our business generally. There can be no assurance that risk retention regulations will not materially and adversely affect our business and operations, and the price of our Class A Shares.

#### A downturn in the global credit markets could adversely affect our CLO investments.

CLOs are subject to credit, liquidity, interest rate and other risks. From time to time, liquidity in the credit markets is reduced, sometimes significantly, resulting in an increase in credit spreads and a decline in ratings, performance and market values for leveraged loans. We have exposure to these markets through our investments in our CLOs. In some cases, we may be required to maintain such exposure as a result of applicable risk retention regulations. CLOs invest on a leveraged basis in loans or securities that are themselves highly leveraged investments in the underlying collateral, which increases both the opportunity for higher returns as well as the magnitude of losses when compared to unlevered investments. As a result of CLOs' leveraged position, CLOs and their investors are at greater risk of suffering losses. Any failure by our CLOs to meet certain overcollateralization and interest coverage tests will result in reduced cash flows that may have been otherwise available for distribution to us. This could reduce the value of our investment. There can be no assurance that market conditions giving rise to these types of consequences will not occur, subsist or become more acute in the future.

In addition, in the first quarter of 2020, we experienced significant unrealized losses on our risk retention investments held in certain of the CLOs that we manage as a result of the market and economic impacts of the ongoing COVID-19 pandemic. As of December 31, 2021, those unrealized losses had been recovered due to improved market conditions. Although this has not had a material impact on the interest income generated from our CLO investments to date, it may have a material impact on the amount of interest income we may earn from these investments in the future.

#### Increasing ESG-related requirements and expectations could adversely affect our business and results of operations.

Regulation relating to the consideration of environmental, social and governance ("ESG") factors by investment managers and related disclosure requirements is rapidly evolving in many countries in which we do business. Compliance with these requirements will increase our compliance costs and could require changes to our investment policies and processes, which could adversely affect our business and results of operations.

For example, on March 10, 2021, portions of the European Union's Sustainable Finance Disclosure Regulation ("SFDR") took effect. SFDR applied broadly to many financial market participants and advisers, including fund managers and investment advisers. It is also likely SFDR will apply (in some or all respects) to non-European Union managers marketing their

products in the European Union, such as Sculptor. From time to time, SFDR may apply (in some or all respects) to affiliates of the Company that manage alternative investment funds. To the extent applicable, the SFDR will require both manager level and pre-contractual product-specific disclosures, including among other things on how managers integrate sustainability risks into their investment decision-making process and remuneration decisions and the results of the assessment of the likely impacts of sustainability risks. Additional requirements apply for products which promote environmental or social characteristics or have a sustainable objective, ongoing reporting obligations and in some situations requirements to disclose a statement on due diligence polices with respect to principal adverse impacts of investment decisions on sustainability factors. The SFDR is still evolving and its extent, scope and detailed requirements are still unclear. However, it is likely it will have an impact on our business and our funds. Additional EU-wide legislation also has been proposed that would, among other things, require subject managers to take sustainability risks into account and ensure the manager has necessary resources and expertise to effectively integrate sustainability risks.

In the U.S. the Biden administration has included rules recently adopted by the Department of Labor in its list of agency actions required to be reviewed by agency heads for a potential conflict with the administration's environmental policies. These DOL rules require investments by ERISA funds to be made based solely on appropriately weighted pecuniary factors, which are certain material financial factors. Some of our investors are ERISA funds, and their investment processes may differ from our other funds as a result of these rules. If these rules are repealed or modified, it may change how some of our investors allocate capital. New regulations also may be adopted that require specified ESG-related disclosures by investment managers or public companies, which could increase our compliance costs.

In addition, asset owner expectations and requirements concerning managers' integration of ESG factors into investment decisions and ongoing engagement are increasing, including due to requirements in some jurisdictions that asset owners integrate consideration of ESG factors into their investment decisions. Asset owner expectations, at both the manager and fund level, concerning voluntary ESG disclosures and membership and participation in and adherence to voluntary standards, codes, principles and initiatives also are increasing. Compliance with these expectations and requirements may increase our costs and in some cases limit our investment options. Asset owner expectations concerning how managers manage ESG factors at the firm level also are increasing. Failure to meet any of the foregoing ESG-related expectations or requirements of investors and prospective investors, either at the fund or firm level, may adversely impact our ability to raise new funds and result in redemptions by existing investors.

### Regulatory changes in jurisdictions outside the U.S. could adversely affect our business.

Similar to the U.S., jurisdictions outside the U.S. in which we operate, in particular the EU and the UK, have become subject to further regulation. Regulators and other governmental authorities in the EU and the UK have proposed or implemented a number of initiatives and additional rules and regulations that could adversely affect our business.

The EU's Alternative Investment Fund Managers Directive (2011/61/EU) (including all national, implementing or supplementary measures, laws and regulations the "AIFMD") and the UK Alternative Investment Fund Managers Regulations 2013 as amended from time to time, including by the Alternative Investment Fund Managers (Amendment) (EU Exit) Regulations 2019, (the "AIFM Law") may have an adverse effect on the continued operation of our funds where interests are offered to or placed with investors in the European Economic Area (the "EEA") and the UK. The AIFMD and the AIFM Law are complex and key aspects of it remain subject to further consultation and interpretation.

The AIFMD and the AIFM Law impose significant regulatory requirements on alternative investment fund managers ("AIFMs"), operating within the EEA and the UK, as well as prescribing certain conditions with regard to regulatory standards, cooperation and transparency that need to be satisfied for non-EU and non-UK AIFMs to market alternative investment funds ("AIFs") into EEA Member States and the UK. Should any member of our group be treated as an AIFM operating within the EEA or the UK, AIFMD and the AIFM Law would impose significant additional costs on the operation of our business in the EEA and the UK and limit our operating flexibility. In any event, in order to market one of our AIFs to investors in the EEA or the UK, the non-EEA and non-UK investment adviser of that AIF will be required to comply with the marketing conditions in the AIFMD or the AIFM Law and any additional national restrictions (such as a requirement to appoint a depositary), assuming that national private placement is available. The AIFMD and the AIFM Law conditions are that the AIFM complies with specific notification or registration requirements and certain additional transparency requirements requiring disclosures to investors in the AIF and to EEA or UK regulators, such as annual reporting and regulatory filing requirements; the AIFM also complies with

requirements relating to the acquisition of substantial stakes in EEA or UK companies; and the jurisdictions in which the non-EEA or non-UK AIFM and the relevant AIF are organized satisfy certain conditions with regard to regulatory standards, cooperation and transparency. Compliance with these requirements may result in additional costs to our funds reducing the returns for investors. The need to comply with the registration requirements may also delay the capital raising process for our funds, in turn reducing the speed with which an investment manager could deploy the capital raised.

Furthermore, the extent to which an investment adviser of an AIF or any person acting on their behalf can market a fund in an EEA Member State or the UK may be more restricted than was the case before the AIFMD or the AIFM Law came into force. This could limit a fund's ability to attract investors based in those EEA Member States or the UK, resulting in a reduction in the overall amount of capital raised by a fund which limits, in turn, the range of investment strategies and investments that a fund is able to pursue and make.

There is still some uncertainty as to the manner in and extent to which the AIFMD or the AIFM Law is being implemented in various EEA Member States and the UK. This uncertainty increases the risk of a breach by an investment adviser in an EEA Member State or the UK of the requirements imposed by the AIFMD or the AIFM Law. Such a breach may result in a regulatory authority or court in that or another EEA Member State or the UK requiring an investment adviser to return any capital or other funds to investors or otherwise seeking to take other enforcement or remedial action against an investment adviser or our funds. This may result in a reduction in the overall amount of capital available to our funds, which limits, in turn, the range of investment strategies and investments that our funds are able to pursue and make or otherwise result in a loss to our funds. Furthermore, there is a risk that the AIFMD or the AIFM Law will be interpreted differently by each EEA Member State or the UK. This may have an adverse effect on the marketing and/or operation of our funds and may result in additional costs, reducing the returns for investors.

A non-EEA or non-UK investment adviser, such as Sculptor Capital LP, is not required to comply with all of the requirements set out in the AIFMD or the AIFM Law. Accordingly, and subject to the below, investors in our funds may not receive the full protections or benefits available under AIFMD or the AIFM Law, which would otherwise be available to investors in an AIF managed by an EEA AIFM or UK AIFM.

Notwithstanding the above, in certain or all EEA Member States and the UK, we may choose not to market our funds at our own initiative or otherwise take any action that would result in the AIFMD or the AIFM Law applying to our investment advisers or our funds. In this respect, an investment adviser will only accept investors where an investment adviser concludes that such investors approached the investment adviser, our funds or someone acting on their behalf at their own initiative or that AIFMD or the AIFM Law would not otherwise apply to the investment adviser, our funds or any persons acting on their behalf. There is a risk that an EEA Member State or UK regulatory or governmental authority may reach a different conclusion than the investment adviser and find that the relevant measures taken in order to give effect to or supplement the AIFMD or the AIFM Law in one or more EEA Member States or the UK do apply to the investment adviser or our funds. Such a finding may result in a regulatory or governmental authority or court in one or more EEA Member States or the UK requiring an investment adviser or our funds. This may result in a regulatory or governmental authority or court in one or more EEA Member States or the UK requiring an investment adviser or our funds. This may result in a reduction in the overall amount of capital available to our funds, which limits, in turn, the range of investment strategies and investments that our funds are able to pursue and make or otherwise result in a loss to our funds. If an investor approaches an investment adviser or someone acting on their behalf at the investor's own initiative, a non-EEA or non-UK manager registered under the AIFMD or the AIFM Law with which a non-EEA or a non-UK manager registered under the AIFMD or the AIFM Law is otherwise required to comply, and investors will not receive the protections or benefits available under the AIFMD or the AIFM Law is otherwise required to comply, and investors will not receive the protections or benefits available un

If the AIFMD's marketing passport is made available to non-EEA AIFMs, it is possible that national private placement regimes will be phased out, in which case such non-EEA AIFMs would, thereafter, need to comply with substantially all of the obligations under the AIFMD in order to be able to continue to market their AIFs within the EEA. Again, such rules could, if they start to apply in full to our business, potentially impose significant additional costs on the operation of our business in the EEA and could limit our operating flexibility and our ability to raise funds within the EEA. There is also no requirement for EEA Member States or the UK to make the private placement regimes available to non-EEA or non-UK AIFMs and consequently, individual EEA Member States and the UK could, theoretically, seek to apply the rules set out in the AIFMD or the AIFM Law in

40

full to non-EEA and non-UK AIFMs at any time, even before the marketing passport is made available to such non-EEA or non-UK AIFMs.

The European Commission recently published a proposed directive (known as "AIFMD II") to amend the AIFMD as it applies in the EEA. AIFMD II (which is not expected to come into force before 2024 at the earliest) includes significant proposals in respect of, among other things, delegation, loan origination, liquidity risk management, data reporting, depositaries and public disclosure via the European Single Access Point. At this stage, it cannot be ruled that the changes currently set out in AIFMD II will not change further or that new changes will not be introduced (each of which could again have a material impact upon the operation of our business in the EEA and could limit our operating flexibility and our ability to raise funds within the EEA) as the proposals are considered by the European Parliament and the European Council as part of the EU legislative process.

Separately to the AIFMD, the EU has also introduced significant changes to its regulation of EU securities and derivatives markets through "MiFID II" which came into force on January 3, 2018. MiFID II replaces the original MiFID I regime which had been in force since November 2007. MiFID II, which is comprised of the Markets in Financial Instruments Directive (2014/65/EU), the Markets in Financial Instruments Regulation ((EU)600/2014) and a number of regulatory and implementing technical standards that take the form of EU Delegated Acts, is the foundational legislation for investment firms operating in the EU. MiFID II forms part of UK law by virtue of national implementing legislation, sections 2 and 3 of the European Union (Withdrawal) Act 2018, the Markets in Financial Instruments (Amendment) (EU Exit) Regulations 2018 and a number of regulators' EU Exit Instruments ("UK MiFID II") and will apply to investment firms operating in the UK, including our UK affiliates SCME and Sculptor Europe Loan Management Limited ("SELM"), both of which are authorized and regulated in the UK as MiFID investment firms.

MiFID II and UK MiFID II have imposed significant organizational, conduct, governance, operational and reporting requirements on SCME and SELM, including requirements around the receipt of inducements and the use of soft dollars / dealing commissions, enhanced transaction reporting and pre- and post-trade transparency requirements, formal telephone taping requirements, and best execution rules. Further, MiFID II and UK MiFID II rules may restrict the ability of other Sculptor entities domiciled outside of the EEA or the UK (known as "third-country firms") to provide investment services to clients domiciled in the EEA or the UK, respectively. Other changes resulting from MiFID II and UK MiFID II may have an impact on any Sculptor entity or client that trades on EEA or UK markets or trading venues, or does business with EEA of UK-regulated banks or brokers. These impacts may include venue trading requirements for certain categories of shares and derivatives, restrictions on so-called "dark pool" trading, product banning powers, algorithmic trading restrictions, and enhanced requirements around the provision of direct market access / direct electronic access services.

In addition to the AIFMD and MiFID II, the EU has implemented, or is in the process of implementing, a number of measures in response to the financial crisis or as part of an ongoing program of legislative change, which may or may not form part of the UK law. These include, but are not limited to:

- The European Markets Infrastructure Regulation ((EU) No 648/2012) (known as EMIR), which, together with EU Delegated Acts (including the Regulation and EU Delegated Acts as they form part of UK law by virtue of section 3 of the European Union (Withdrawal) Act 2018, the Over the Counter Derivatives, Central Counterparties and Trade Repositories (Amendment, etc., and Transitional Provision) (EU Exit) Regulations 2019 and a number of regulators' EU Exit Instruments), imposes clearing, risk mitigation, margining and trade reporting requirements on derivatives counterparties.
- The Solvency II directive (including the directive as it forms part of UK law by virtue of national implementing legislation, section 2 of the European Union (Withdrawal) Act 2018 and the Solvency 2 and Insurance (Amendment etc.) (EU Exit) Regulations 2019), which applies capital charges on insurers in respect of their fund investments.
- The Market Abuse Regulation ((EU) No. 596/2014) (known as MAR) (including the regulation as it forms part of UK law by virtue of section 3 of the European Union (Withdrawal) Act 2018 and the Market Abuse (Amendment) (EU Exit) Regulations 2019) and a directive (including the directive as it forms part of UK law by virtue of national implementing legislation and section 2 of the European Union (Withdrawal) Act 2018) designed to harmonize criminal sanctions for market abuse (called CSMAD). MAR came into force in July 2016 and extended the EU's



market abuse regime to behavior in respect of financial instruments traded on a wider variety of trading venues and EU emission allowances, refined the definition of inside information, introduced a new offense of "attempted market manipulation" and strengthened regulatory authorities' investigative and sanctioning powers.

- The Securitisation Regulation ((EU) 2017/2402) (known as the Securitisation Regulation) (including the regulation as it forms part of UK law by virtue of section 3 of the European Union (Withdrawal) Act 2018 and the Securitisation (Amendment) (EU Exit) Regulations 2019) establishes due diligence, risk retention and transparency requirements for parties involved in securitisations. Among other requirements, the Securitisation Regulation imposes a duty on "institutional investors", which includes AIFMs investing in securitisations on behalf of their funds, to ensure that any investment in a "securitization" position is only undertaken following due diligence sufficient to verify, amongst other matters, that (i) the credit assets being securitised were originated on the basis of sound and well-defined criteria and (ii) the originator, sponsor or original lender retains on an ongoing basis a material net economic interest of at least 5% in the securitisation. The definition of "securitisation" is broad within the meaning of the Securitisation Regulation and includes structures which may not be "commercially" considered a securitisation but have the relevant characteristics.
- The Sustainable Finance Disclosure Regulation ((EU 2019/2088) (known as SFDR) establishes requirements on a broad range of investment firms, including certain of our affiliates, and firms providing investment advice to publish certain disclosures related to sustainability matters on their website and in pre-contractual disclosure documents provided to investors. Additional requirements may apply to firms that promote funds or financial products with sustainable objectives or that promote environmental or social characteristics.
- The EU Cross-border Distribution of Funds Directive (EU 2019/1160) and Regulation (EU2019/1156) (known as the CBDF) have introduced new rules on pre-marketing and marketing within the EEA. There is uncertainty as to the manner in and extent to which the CBDF is being implemented in various EEA Member States and how it applies to third country managers. This uncertainty increases the risk of a breach by an investment adviser of the requirements imposed by the CBDF. Such a breach may result in a regulatory authority or court in that or another EEA Member State seeking to take enforcement or remedial action against an investment adviser or our funds. This may result in a reduction in the overall amount of capital available to our funds, which limits, in turn, the range of investment strategies and investments that our funds are able to pursue and make or otherwise result in a loss to our funds. Furthermore, there is a risk that the CBDF will be interpreted differently by each EEA Member State. This may have an adverse effect on the marketing and/or operation of our funds and may result in additional costs, reducing the returns for investors and may also limit our ability to raise funds within the EEA.
- The General Data Protection Regulation (EU) 2016/679 (including the regulation as it forms part of UK law by virtue of section 3 of the European Union (Withdrawal) Act 2018 and the Data Protection Privacy and Electronic Communications (Amendments etc) (EU Exit) Regulations 2019 and 2020) (together, the "GDPR") and the UK Data Protection Act expanded the scope of the EU and UK data protection laws, include, in certain cases, to foreign companies processing personal data of EEA or UK individuals (e.g., investor and employee data), imposed a more stringent data protection compliance regime, and included new data subject rights (e.g., the right to erasure, commonly known as "the right to be forgotten"). The GDPR and the UK Data Protection Act may have a significant impact on those who act as data controllers and processors and those who intend to transfer personal data outside the EEA or the UK, including the introduction of severe administrative fines of up to the greater of 4% of total worldwide annual turnover or €20.0 million/£17.5 million (as well as the right to compensation for financial or non-financial damages claimed by any individuals under Article 82 GDPR). Additionally, non-compliance may lead to reputational damages claimed by individuals under Article 82 GDPR.
- In July 2020, the Court of Justice of the European Union (the "CJEU") issued a ruling regarding the validity of the primary mechanism that investors, suppliers and other third parties use to safeguard transfers of personal data to us, namely, the European Commission-approved standard contractual clauses. Following the CJEU's ruling, those parties may be unable in certain cases to transfer personal data outside of the EEA and UK without a defined lawful mechanism under the GDPR or UK Data Protection Act, or may require Sculptor Capital LP to demonstrate that it



has appropriate technical measures in place to ensure the legality of such transfers. It currently is unclear how data protection regulators, courts and counterparties of Sculptor Capital LP will view or enforce such potential non-compliance or any failure on our part to demonstrate such measures.

The EU has proposed to replace the European e-Privacy Directive (Directive 2002/58/EC as amended by Directive 2009/136/EC), which obliges the EU member states to introduce certain national laws regulating privacy in the electronic communications sector, with a new e-Privacy Regulation. The text of the proposal for the e-Privacy Regulation is not yet final and the formal EU legislative process in relation to the e-Privacy Regulation has not yet begun. As the text of the e-Privacy Regulation is still under development and in draft form, and as further guidance is issued and interpretations of both the e-Privacy Regulation and the GDPR develop, it is difficult to assess the impact of the proposed e-Privacy Regulation on our business or operations, but it may require us to modify our data practices and policies (e.g. in relation to the management of cookies and marketing messages sent through different media) and we could incur substantial costs as a result. Each or all of these measures could have direct and indirect effects on our business.

In the UK, the Senior Managers and Certification Regime (the "SMCR") was extended on December 9, 2019 to "solo-regulated" firms (i.e. those firms that are only regulated by the FCA and not jointly by the FCA and the Prudential Regulation Authority) such as SCME and SELM. The SMCR replaces the existing FCA approved person regime and imposes new, more burdensome requirements on certain SCME and SELM staff as well as increasing the documentation and record-keeping needed to demonstrate compliance with the new regime.

The U.S. Congress, the Organization for Economic Co-operation and Development (the "OECD") and other government agencies in jurisdictions in which we and our affiliates invest or do business have maintained a focus on issues related to the taxation of multinational companies, such as Sculptor. The OECD has made changes to numerous long-standing tax principles through its base erosion and profit shifting ("BEPS") project, which looks at various different ways in which domestic tax rules around the world, and the bilateral double tax treaties that govern the interplay between them, could be amended to address perceived profit shifting among affiliated entities. Several of the proposed measures under the BEPS project, including measures covering treaty abuse (including an anti-abuse "principal purpose" test that would deny treaty benefits to the extent that obtaining such benefit was one of the principal purposes of any arrangement or transaction that resulted directly or indirectly in such benefit), the deductibility of interest expense, local nexus requirements, transfer pricing and hybrid mismatch arrangements are potentially relevant to some of our structures and could have an adverse tax impact on our funds, investors and/or our portfolio companies. Some member countries have been moving forward on the BEPS agenda but, because timing of implementation and the specific measures adopted will vary among participating states, significant uncertainty remains regarding the impact of the BEPS proposals project. In addition to national implementation of the BEPS project, the European Council has adopted Anti-Tax Avoidance Directives that address many of the same issues. The measures included in the Anti-Tax Avoidance Directives should be implemented into the national law of each EU Member State, with the effective date of the new laws being either January 1, 2019, January 1, 2020 or January 1, 2022 depending on the EU Member State and provision in question. If implemented, these and other proposals could result in in



#### National policies in jurisdictions outside the United States could negatively impact our business.

On June 30, 2020, the National People's Congress of China passed a national security law (the "National Security Law"), which criminalizes certain offenses related to the Chinese government. Although the extra-territorial reach of the National Security Law remains unclear, there is a risk that its application to conduct outside the Hong Kong Special Administrative Region of the People Republic of China ("Hong Kong") by non-permanent residents of Hong Kong could limit the activities of or negatively impact us or our funds. The United States, the United Kingdom and several EU countries have expressed concerns regarding the National Security Law and the implementation of the National Security Law has created additional U.S.-China tensions and could potentially increase the risks associated with the business and operations of U.S.-based companies in China and Hong Kong. Any alterations to our business strategy or operations made in order to adapt to or comply with any such changes would be time-consuming and expensive, and certain of our competitors may be better suited to withstand or react to these changes. The aforementioned risks, including an expansionary application of the National Security Law in unpredictable circumstances by the Chinese authorities, and any downturn in Hong Kong's economy could negatively impact the industries in which we participate, negatively impact our, our funds' operations and have a material adverse effect on our results of operations, financial condition and cash flow.

#### If third-party investors in our funds exercise their right to remove us as investment manager or general partner of the funds, we would lose the Assets Under Management in such funds, which would eliminate our management fees and incentive income derived from such funds.

The governing agreements of most of our funds provide that, subject to certain conditions, third-party investors in those funds have the right, without cause, to vote to remove us as investment manager or general partner of the fund by a simple majority vote, resulting in the elimination of the Assets Under Management by those funds and the management fees and incentive income derived from those funds. In addition to having a significant negative impact on our business, financial condition or results of operations, the occurrence of such an event would likely result in significant reputational damage to us.

In addition, because our funds generally have an adviser that is registered under the Advisers Act, the management agreements of all of our funds would be terminated upon an "assignment" of these agreements without investor consent, which assignment may be deemed to occur in the event these advisers were to experience a change of control. We cannot be certain that consents required to assignments of our investment management agreements will be obtained if a change of control occurs. "Assignment" of these agreements without investor consent could cause us to lose the fees we earn from such funds.

### Our failure to maintain effective internal control over financial reporting in accordance with Section 404 of the Sarbanes-Oxley Act could have a material adverse effect on our business, financial condition or results of operations.

The Sarbanes-Oxley Act and the related rules require our management to conduct annual assessments of the effectiveness of our internal control over financial reporting and require a report by our independent registered public accounting firm, as well as an independent audit of our internal control over financial reporting. If our independent registered public accounting firm is unable to opine on the effectiveness of our internal control over financial reporting for any reason or we are unable to report our financial information on a timely basis due to matters impacting our internal controls, as has occurred in the past, we may become subject to adverse regulatory or other consequences, including sanctions or investigations by the SEC, and some of these consequences could have a material adverse effect on our business, financial condition or results of operations.

### Our failure to deal appropriately with conflicts of interest could damage our reputation and materially adversely affect our business, financial condition or results of operations.

As we expand the scope of our business, we increasingly confront potential conflicts of interest relating to our funds' investment activities. Certain of our funds have overlapping investment objectives and potential conflicts may arise with respect to our decisions regarding how to allocate investment opportunities among or even within those funds. For example, a decision to acquire material non-public information about a company while pursuing an investment opportunity for a particular fund gives rise to a potential conflict of interest when it results in our having to restrict the ability of other funds to buy or sell securities in the public markets. In addition, fund investors and holders of our Class A Shares may perceive conflicts of interest regarding investment decisions for funds in which our executive managing directors and employees, who have and may continue to make significant personal investments, are personally invested.

44

It is possible that actual, potential or perceived conflicts could give rise to investor dissatisfaction or litigation or regulatory enforcement actions. Appropriately dealing with conflicts of interest is complex and difficult and our reputation could be damaged if we fail, or appear to fail, to deal appropriately with one or more potential or actual conflicts of interest. Regulatory scrutiny of, or litigation in connection with, conflicts of interest would have a material adverse effect on our reputation, which would materially adversely affect our business, financial condition or results of operations in a number of ways, including an inability to raise additional funds and a reluctance of counterparties to do business with us.

### Misconduct by our executive managing directors, employees or agents could harm us by impairing our ability to attract and retain investors and subjecting us to significant legal liability, regulatory scrutiny and reputational harm.

There is a risk that our executive managing directors, employees, joint venture partners, consultants or agents could engage in misconduct that materially adversely affects our business. We are subject to a number of obligations and standards arising from our asset management business and our authority over the assets we manage, as well as our status as a public company with securities listed on the NYSE. The violation of these obligations and standards by any of our executive managing directors, employees, joint venture partners, consultants or agents could materially adversely affect our investors, both in our funds and in our Class A Shares, and us. In addition to these numerous and complex obligations, our business requires that we properly deal with confidential matters of great significance to companies in which we may invest or with which we otherwise do business. If our executive managing directors, employees, joint venture partners, consultants or agents were improperly to use or disclose confidential information, we could be subject to litigation, regulatory investigations or sanctions and suffer serious harm to our reputation, financial position and current and future business relationships. Furthermore, there have been a number of recent highly publicized cases involving fraud or other misconduct by employees (including in the workplace via inappropriate or unlawful behavior or actions directed to other employees) in the financial services industry generally and there can be no assurance that we will not suffer from similar employee misconduct. It is not always possible to detect or deter employee misconduct, and the precautions we take to detect and prevent this activity have not been and may not be effective in all cases. If one of our executive managing directors, employees, joint venture partners, consultants or agents were to engage in misconduct or were to be accused of such misconduct, even if such allegations were unsubstantiated, our reputation and our business, financial condition or resul

In recent years, the DOJ and the SEC have devoted significant resources to enforcement of the FCPA. In addition, the UK has recently significantly expanded the reach of its anti-bribery laws. While we have developed and implemented policies and procedures designed to ensure strict compliance by us and our personnel with the FCPA, such policies and procedures previously have not been, and in the future may not be effective in all instances to prevent violations. Any determination that we have violated the FCPA or other applicable anti-bribery laws could subject us to, among other things, civil and criminal penalties, material fines, profit disgorgement, injunctions on future conduct, securities litigation and a general loss of investor confidence, any one of which could adversely affect our business, financial condition or results of operations, see "—The FCPA settlements could have a material adverse effect on our ability to raise capital for our funds."

### We may enter into new businesses, make future strategic investments or acquisitions or enter into joint ventures, each of which may result in additional risks and uncertainties in our business.

We intend, to the extent that market conditions warrant, to grow our business by increasing Assets Under Management and creating new investment platforms and businesses. Accordingly, we may pursue growth through strategic investments, acquisitions or joint ventures, which may include entering into new lines of business in which we may not have extensive experience, including sponsoring business development companies and special purpose acquisition companies. It is also possible that, from time to time, we may need to make payments in order to resolve commercial disputes. In addition, we expect opportunities will arise to acquire, or enter into joint ventures with, other alternative or traditional asset managers. To the extent we make strategic investments or acquisitions, enter into joint ventures, or enter into a new line of business, we will face numerous risks and uncertainties, including risks associated with the required investment of capital and other resources, the possibility that we have insufficient expertise to engage in such activities profitably or without incurring inappropriate amounts of risk, combining or integrating operational and management systems and controls, or loss of investors in our funds due to the perception that we are no longer focusing on our core fund management duties. Entry into certain lines of business may subject us to more complex or extensive new laws and regulations with which we may not be familiar, or from which we are currently exempt, and may lead to increased litigation and regulatory risk. If a new business that we enter into generates insufficient revenues or if we are unable to efficiently manage any expansion of our operations, our business, financial condition or results of

operations could be materially adversely affected. In the case of joint ventures, we are subject to additional risks and uncertainties in that we may be dependent upon, and subject to liability, losses or reputational damage relating to, systems, controls and personnel that are not under our control.

#### **Risks Related to Our Funds**

Our results of operations are dependent on the performance of our funds. Poor performance of our funds will result in reduced revenues and earnings and make it difficult for us to retain or attract investors to our funds, retain and increase Assets Under Management and grow our business. The performance of each fund we manage is subject to some or all of the following risks.

### Difficult market conditions can adversely affect our funds in many ways, including by negatively impacting their performance and reducing their ability to raise or deploy capital, which could materially reduce our revenues and adversely affect our business, financial condition or results of operations.

Significant disruptions and volatility in the global financial markets and economies could impair the investment performance of our funds. Additionally, we may not be able to raise capital for existing or new funds during, or even following, periods of market instability. Although we seek to generate consistent, positive, absolute returns across all market cycles, our funds have been and may be materially affected by conditions in the global financial markets and economic conditions. The global market and economic climate may become increasingly uncertain due to numerous factors beyond our control, including but not limited to, concerns related to unpredictable global market and economic factors, uncertainty in U.S. federal fiscal, tax, trade or regulatory policy and the fiscal, tax, trade or regulatory policy of foreign governments, rising interest rates, inflation or deflation, the availability of credit, performance of financial markets, terrorism and other armed conflicts, cyberterrorism, major or prolonged power outages or network interruptions, political uncertainty or public health crises, including infectious disease outbreaks, epidemics and pandemics.

A general market downturn, a specific market dislocation or deteriorating economic conditions may cause a material reduction in our revenues and adversely affect our business, financial condition or results of operations by causing:

- A decline in Assets Under Management, resulting in lower management fees and incentive income.
- An increase in the cost of financial instruments, executing transactions or otherwise doing business.
- Lower or negative investment returns, which may reduce Assets Under Management and potential incentive income.
- Reduced demand for assets held by our funds, which would negatively affect our funds' ability to realize value from such assets.
- Increased investor redemptions or greater demands for enhanced liquidity or other terms, resulting in a reduction in Assets Under Management, lower revenues and potential increased difficulty in raising new capital.

Furthermore, while difficult market and economic conditions and other factors can potentially increase investment opportunities over the long term, including with respect to the competitive landscape for the hedge fund industry, such conditions and factors also increase the risk of increased investment losses and additional regulation, which may impair our business model and operations. Our funds may also be materially adversely affected by difficult market conditions if our investment professionals fail to assess the adverse effect of such conditions on our investments, resulting in a significant reduction in the value of those investments. Moreover, challenging market conditions may prompt alternative asset managers to reduce the management fee and incentive income rates they charge in order to retain assets. In response to competitive pressures or for any other reason, we may reduce or change the compensation structures of our funds, which could reduce the amount of fees and income that we may earn relative to Assets Under Management.

Most of our funds utilize investment strategies that depend on our ability to appropriately react to, or accurately assess, the occurrence of certain events, including market and corporate events. If we fail to do so, our funds' investment performance could be adversely affected in a material way.

46

#### The historical returns attributable to our funds should not be considered as indicative of the future results of our funds or any future funds we may raise.

We have presented throughout this report the net composite returns relating to the historical performance of our most significant funds, and we have also referred to other metrics associated with historical returns, such as risk and correlation measures. The returns are relevant to us primarily insofar as they are indicative of incentive income we have earned in prior periods and are not indicative of any future fund returns.

Moreover, with respect to the historical returns of our funds:

- The historical returns of our funds should not be considered indicative of the future results that should be expected from such funds or from any future funds we may raise.
- Our funds' returns, particularly during periods of more extreme market and economic conditions, have benefited from or been impaired by the existence or lack of investment opportunities and such general market and economic conditions, which may not repeat themselves, and there can be no assurance that our current or future funds will be able to avail themselves of profitable investment opportunities.
- The historical rates of return of our funds reflect such funds' historical expenses, which may vary in the future due to factors beyond our control, including changes in laws or regulations.

#### We are subject to counterparty default risks.

Our funds enter into numerous types of financial arrangements with a wide array of counterparties around the world, including loans, swaps, repurchase agreements, securities lending agreements and other derivative and non-derivative contracts. The terms of these contracts are often customized and complex and these arrangements may occur in markets or relate to products that are not currently subject to experienced regulatory oversight although the Dodd-Frank Act provides certain regulation in the derivatives market. In particular, certain of our funds utilize prime brokerage arrangements with a relatively limited number of counterparties, which has the effect of concentrating the transaction volume (and related counterparty default risk) of these funds with these counterparties.

Our funds are subject to the risk that the counterparty to one or more of these contracts defaults, either voluntarily or involuntarily, under the contract. Any such default may occur rapidly and without prior notice to us. Moreover, if a counterparty defaults, we may be unable to take action to recover our assets or any amounts due to us, either because we lack the contractual ability or because market conditions make it difficult to take effective action. This inability could occur at any time, but particularly in times of market stress, which are precisely the times when defaults may be most likely to occur.

In addition, our risk-management assessments may not accurately anticipate the impact of market stress or counterparty financial condition and, as a result, we may not take sufficient action to reduce our risks effectively. Although each of our funds regularly monitors its credit exposures, default risk may arise from events or circumstances that are difficult to detect, foresee or evaluate. In addition, concerns about, or a default by, one large participant could lead to significant liquidity problems for other participants, which may in turn expose us to significant losses.

In the event of a counterparty default, particularly a default by a major investment or commercial bank or other financial institution, one or more of our funds could incur material losses, and the resulting market impact of a major counterparty default could harm our business, results of operation and financial condition. In the event that one of our counterparties becomes insolvent or files for bankruptcy, our ability to eventually recover any losses suffered as a result of that counterparty's default may be limited by the liquidity of the counterparty or the applicable legal regime governing the bankruptcy proceeding.

The counterparty risks that we face have increased in complexity and magnitude as a result of major disruptions in the financial markets in recent years. Further, the consolidation or elimination of counterparties has increased our concentration of counterparty risk. In addition, counterparties have generally reacted to the ongoing market volatility by tightening their underwriting standards and increasing their margin requirements for all categories of financing, which has the result of decreasing the overall amount of leverage available to our funds and increasing the costs of borrowing.

### Poor performance of our funds would cause a decline in our revenues, results of operations and cash flows and could materially adversely affect our ability to retain capital or attract additional capital.

If our funds perform poorly, our revenues, results of operations and cash flows decline because the value of our Assets Under Management decreases, which in turn results in a reduction in management fees. To the extent that our funds perform poorly and such performance is continuing at the end of a relevant incentive period, we would experience a reduction in incentive income and total revenues, and if such reduction was substantial, could result in the elimination of incentive income for a given year and future years until that decrease has been surpassed by positive performance. Poor performance of our funds would make it more difficult for us to raise new capital and may cause investors in our funds to redeem their investments. Investors and potential investors in our funds continually assess our funds' performance, as well as our ability to raise capital for existing and future funds. Our ability to avoid excessive redemption levels will depend in part on our funds' continued satisfactory performance. Moreover, poor performance, particularly in our most significant funds, would harm our reputation and competitive standing, which would further impair our ability to retain or attract fund capital. These factors may cause us to reduce or change the compensation structure of our funds in order to retain or continue to attract Assets Under Management, which could further reduce the amounts of management fees and incentive income that we may earn relative to Assets Under Management.

### Our funds may determine to use leverage in investments, which could materially adversely affect our ability to achieve positive rates of return on those investments.

Our funds use or may choose to use leverage, either directly or through the use of derivative instruments, to increase the yield on certain of their investments. The use of leverage poses a significant degree of risk, most notably by significantly increasing the risk of loss associated with leveraged investments that decline in value, and enhances the possibility of a significant loss in the value of the investments in our funds. Our funds may borrow money from time to time to purchase or carry securities. The interest expense and other costs incurred in connection with such borrowing may not be recovered by appreciation in the securities purchased or carried, and will be lost—and the timing and magnitude of such losses may be accelerated or exacerbated—in the event of a decline in the market value of such securities. Volatility in the credit markets increases the degree of risk associated with such borrowing. Gains realized with borrowed funds may cause a fund's net asset value to increase at a faster rate than would be the case without borrowings. If investment results fail to cover the cost of borrowings, the fund's applicable net asset value could also decrease faster than if there had been no borrowings. Increases in interest rates could also decrease the value of fixed-rate debt investments made by our funds. To the extent our funds determine to significantly increase their use of leverage, any of the foregoing circumstances could have a material adverse effect on our financial condition, results of operations and cash flows.

### The due diligence process that we undertake in connection with investments by our funds may not reveal all facts that may be relevant in connection with making an investment.

Before investments are made by our funds, particularly investments in financial instruments that are not publicly traded, we conduct due diligence that we deem reasonable and appropriate based on the facts and circumstances applicable to each investment. When conducting due diligence, we may be required to evaluate important and complex business, financial, tax, accounting, environmental and legal issues. Outside consultants, legal advisors, accountants and investment bankers may be involved in the due diligence process in varying degrees depending on the type of investment. Nevertheless, when conducting due diligence and making an assessment regarding an investment, we rely on the resources available to us, including information provided by the target of the investment and, in some circumstances, third-party investigations. In some cases, whether or not known to us at the time, such resources may not be sufficient, accurate, complete or reliable. The due diligence that we carry out with respect to any investment opportunity may not reveal or highlight all relevant facts that may be necessary or helpful in evaluating such investment opportunity, and such an evaluation will not necessarily result in the investment being successful. Moreover, the level of due diligence conducted with respect to a particular investment will vary and we may not properly assess the appropriate amount of diligence for each investment, which may result in losses.

### Our funds may invest in relatively high-risk, illiquid assets, including structured products, and may fail to realize any profits from these activities for a considerable period of time or lose some or all of the principal investments.

Our funds invest in financial instruments that are not publicly traded or that are otherwise illiquid, including complex structured products. There may be no readily available liquidity in these financial instruments, particularly at times of market stress or where many participants may be seeking liquidity at the same time. In many cases, our funds may be prohibited, whether by contract, by applicable securities laws or by the lack of a liquid market, from selling such financial instruments for a period of time. Moreover, even if the financial instruments are publicly traded, large holdings of financial instruments can often be disposed of only over a substantial length of time, exposing the investment returns to risks of downward movement in market prices during the required holding period. Accordingly, under certain conditions, our funds may be forced to either sell financial instruments at lower prices than they had expected to realize or defer, potentially for a considerable period of time, sales that they had planned to make. Investment in illiquid assets involves considerable risk and our funds may lose some or all of the principal amount of such investments.

### Valuation methodologies for certain assets in our funds are subject to significant subjectivity and the values established pursuant to such methodologies may never be realized, which could result in significant losses for our funds.

There are no readily ascertainable market prices for the large number of the illiquid investments held by our funds. The fair value of the investments of our funds is determined periodically by us using a number of methodologies permitted by our funds' valuation policies. These methodologies involve a significant degree of judgment and are based on a number of factors, which may include, without limitations, the nature of the investment, the expected cash flows from the investment, bid or ask prices provided by third parties for the investment, the length of time the investment has been held, the trading price of financial instruments (in the case of publicly traded financial instruments), restrictions on transfer and other recognized valuation methodologies. In addition, because certain of the illiquid investments held by our funds may be in industries or sectors that are under distress or undergoing some uncertainty, such investments may be subject to rapid changes in value caused by sudden company-specific or industry-specific developments.

Because valuations, and in particular valuations of investments for which market quotations are not readily available, are inherently uncertain, may fluctuate over short periods of time and may be based on estimates, determinations of fair value may differ materially from the values that would have resulted if a ready market had existed. Even if market quotations are available for our investments, such quotations may not reflect the value that may actually be realized because of various factors, including the possible illiquidity associated with a large ownership position, subsequent illiquidity in the market for a company's financial instruments, future market price volatility or the potential for a future loss in market value based on poor industry conditions or the market's view of overall company and management performance.

Because there is significant uncertainty in the valuation of and in the stability of the value of illiquid investments, the fair values of such investments as reflected in a fund's net asset value do not necessarily reflect the prices that might actually be obtained when such investments are sold. Realizations at values significantly lower than the values at which investments have been reflected in fund net asset values would result in losses for the applicable funds, a decline in management fees and the loss of potential incentive income. Also, a situation where asset values turn out to be materially different from values reflected in fund net asset values may cause investors to lose confidence in us, which could, in turn, result in redemptions from our funds, difficulties in our ability to raise additional capital or an increased risk of litigation by investors or governmental or self-regulatory organizations. These issues could result in regulatory scrutiny of our valuation methodologies, polices and related disclosures.

### Our funds make investments in companies that we do not control, exposing us to the risk of decisions made by others with whom we may not agree.

Investments by our funds will include investments in debt or equity of companies that we do not control. Such investments may be acquired by our funds through trading activities or through purchases of financial instruments from the issuer. Those investments will be subject to the risk that the company in which the investment is made may make business, financial or management decisions contrary to our expectations, with which we do not agree or that the majority stakeholders or the management of the company may take risks or otherwise act in a manner that does not serve our interests. In addition, we may make investments in which we share control over the investment with co-investors, which may make it more difficult for us to implement our investment approach or exit the investment when we otherwise would. If any of the foregoing were to occur with respect to one or more significant investments, the values of such investments by our funds could decrease and our business, financial condition or results of operations could suffer as a result.



### Our funds make investments in companies that are based outside of the U.S., exposing us to additional risks not typically associated with investing in companies that are based in the U.S.

Many of our funds may invest a significant portion of their assets in the equity, debt, loans or other financial instruments of issuers located outside the U.S. Investments in non-U.S. financial instruments involve certain factors not typically associated with investing in U.S. financial instruments, including risks relating to the following:

- Currency exchange matters, including fluctuations in currency exchange rates and costs associated with conversion of investment principal and income from one currency into another.
- Less developed or efficient financial markets than in the U.S., which may not enable or permit appropriate hedging techniques or other developed trading activities, leading to potential price volatility and relative illiquidity.
- The absence of uniform accounting, auditing and financial reporting standards, practices and disclosure requirements and less government supervision and regulation.
- Differences in the legal and regulatory environment, including less-developed or less-comprehensive bankruptcy laws.
- · Fewer investor protections and less stringent requirements relating to fiduciary duties.
- Difficulties in enforcing contracts and filing claims under foreign legal systems.
- Less publicly available information in respect of companies in non-U.S. markets.
- Higher rates of inflation.
- Heightened exposure to corruption risk in non-U.S. markets.
- Certain economic and political risks, including potential exchange control regulations and restrictions on our non-U.S. investments and repatriation of profits on investments or of capital invested, the risks of political, economic or social instability, the possibility of expropriation or confiscatory taxation, unexpected, additional and/ or costly changes in trade policies, tariffs or other barriers and adverse economic and political developments.
- The possible imposition of non-U.S. taxes or withholding on income and gains recognized with respect to such financial instruments.

There can be no assurance that adverse developments with respect to such risks will not materially adversely affect our funds' investments that are held in certain countries or the returns from these investments.

### Tariffs, sanctions and other restrictions imposed by the U.S. government, and potential for further regulatory reform, may create regulatory uncertainty and adversely affect our investment strategies and the profitability of our funds.

The U.S. has imposed new or increased tariffs on certain goods and materials, such as steel products imported into the U.S. from certain jurisdictions, including China. Similarly, the U.S. government has expanded economic sanctions laws and regulations to target an increasingly broad range of non-U.S. parties. These tariffs, sanctions and other changes in U.S. trade policy, have resulted in, and may continue to trigger, retaliatory actions by affected countries. Certain foreign governments have instituted or are considering imposing tariffs on certain U.S. goods, or restrictions that will deny U.S. companies access to critical raw materials. A "trade war" of this nature or other governmental action related to tariffs or international trade agreements or policies has the potential to further increase uncertainty and costs, decrease margins, reduce the competitiveness of products and services offered by companies where our funds have current or future investments in such companies. In addition, tariff increases may have a similar impact to suppliers and certain other customers of companies where our funds have current or future investments, which could increase the negative impact on

our operating results or future cash flows. Similarly, the proliferation of U.S. economic sanctions and similar trade-related restrictions, and countersanctions imposed by foreign governments, may increase the regulatory burden on our funds, and the compliance considerations for the companies where our funds have current or future investments if our funds were to violate or be deemed in violation of any such sanction, such funds could face significant legal and monetary penalties.

Furthermore, sanctions may negatively impact our funds' ability to effectively implement their respective investment strategies and have a material adverse impact on the funds' investment programs. Sanctions may adversely affect our funds in various ways, including by preventing or inhibiting our funds from making certain investments or by forcing our funds to divest from investments previously made.

### Risk management activities may materially adversely affect the return on our funds' investments.

When managing our funds' exposure to market risks, we may from time to time use hedging strategies and various forms of derivative instruments to limit the funds' exposure to changes in the relative values of investments that may result from market developments, including changes in prevailing interest rates, currency exchange rates and commodity prices. The success of any hedging transactions generally will depend on our ability to correctly assess the degree of correlation between price movements of the hedging instrument, the position being hedged, the creditworthiness of the counterparty and other factors. As a result, while we may enter into a transaction in order to reduce our exposure to market risks, the transaction may result in poorer overall investment performance than if it had not been executed, such as by limiting the opportunity for gain if the value of a hedged position increases, and in some cases, the hedging or derivative transaction may not perform as anticipated. In addition, the degree of correlation between price movements in a position being hedged may vary. For a variety of reasons, we may not seek or be successful in establishing a perfect correlation between the instruments used in a hedging or other derivative transaction and the position being hedged. An imperfect correlation could prevent us from achieving the intended result and could give rise to a loss. In addition, it may not be possible to fully or perfectly limit our exposure against all changes in the value of our investment because the value of investments is likely to fluctuate as a result of a number of factors, some of which will be beyond our control or ability to hedge.

#### If our risk management processes and systems are ineffective, we may be exposed to material unanticipated losses.

We continue to refine and implement our risk management techniques, strategies and assessment methods, such as the use of statistical and other quantitative and qualitative tools to identify, observe, measure and analyze the risks to which our funds are exposed. These methods, even if properly implemented, may not allow us to fully mitigate the risk exposure of our funds in all economic or market environments, or against all types of risk, including risks that we might fail to identify or anticipate. Some of our strategies for anticipating and managing risk in our funds are based upon our use of historical market behavior statistics, which may not be an accurate predictor of current or future market risks. Any failure in our risk management systems, whether in design or implementation, to accurately identify and quantify such risk exposure could limit our ability to manage risks in the funds, identify appropriate investment opportunities or realize positive, risk-adjusted returns. Because neither our quantitative nor qualitative risk management processes can anticipate for every investment the economic and financial outcome or timing and other specifics of the outcome, we will, in the course of our activities, incur losses.

### Our funds' investments are subject to numerous additional risks.

Our funds' investments are subject to numerous additional risks, including the following:

- The funds may engage in short selling, which is subject to the theoretically unlimited risk of loss because there is no limit on how much the price of a security may appreciate before the short position is closed out. A fund may be subject to losses if a security lender demands return of the lent securities and an alternative lending source cannot be found or if such fund is otherwise unable to borrow securities that are necessary to hedge its positions.
- Our funds may be limited in their ability to engage in short selling or other activities as a result of regulatory mandates. Such regulatory actions may limit our ability to engage in hedging activities and therefore impair our investment strategies. In addition, our funds may invest in securities and other assets for which appropriate market hedges do not exist or cannot be acquired on attractive terms.

- Our funds may invest in companies with weak financial conditions, poor operating results, substantial financial needs, negative net worth and/or special competitive problems or that are involved in bankruptcy or reorganization proceedings. In such "distressed" situations, it may be difficult to obtain full information as to the exact financial and operating condition of the issuer. Depending on the specific fund's investment profile, a fund's exposure to distressed investments may be substantial in relation to the market for those investments and the investments may be illiquid and difficult to transfer. As a result, it may take a number of years for the fair value of our funds' distressed investments to reflect their intrinsic value as perceived by us.
- Distressed investments may be involved in work-outs, liquidations, spin-offs, reorganizations, bankruptcies and similar transactions and may purchase high-risk receivables. Additionally, the fair values of such investments may be subject to abrupt and erratic market movements and significant price volatility if they are widely traded financial instruments and significant uncertainty in general if they are not widely traded financial instruments and significant uncertainty in general if they are not widely traded financial instruments, have no recognized market or if transactions or events in related markets, such as related derivatives markets, have the effect of increasing the economic significance or importance of a price or value determined as of a particular time of timeframe. Moreover, a major economic recession could have a materially adverse impact on the value of such financial instruments. An investment in such business enterprises entails the risk that the transaction in which such business enterprise is involved either will be unsuccessful, will take considerable time or will result in a distribution of cash or a new security, the value of which will be less than the purchase price to the funds of the security or other financial instrument in respect of which such distribution is received. In addition, if an anticipated transaction does not in fact occur, the funds may be required to sell their investment at a loss. Because there is substantial uncertainty concerning the outcome of transactions involving financially troubled companies, there is a potential risk of loss by a fund of its entire investment in each such company.
- Investments in troubled companies may also be adversely affected by U.S. federal and state laws relating to, among other things, fraudulent conveyances, voidable preferences, lender liability and a bankruptcy court's discretionary power to disallow, subordinate or disenfranchise particular claims. Investments in financial instruments and private claims of troubled companies made in connection with an attempt to influence a restructuring proposal or plan of reorganization in a bankruptcy case may also involve substantial litigation. Adverse publicity and investor perceptions, whether or not based on fundamental analysis, may also decrease the value and liquidity of financial instruments rated below investment grade or otherwise adversely affect our reputation.
- Credit risk may be exacerbated through a default by or because of one of several large institutions that are dependent on one another fail to meet their liquidity or operational needs, so that a default by one institution causes a series of defaults by the other institutions. This "systemic risk" could have a further material adverse effect on the financial intermediaries (such as prime brokers, clearing agencies, clearing houses, banks, securities firms and exchanges) with which the funds transact on a daily basis. Although the U.S. government, including the U.S. Treasury Department and the Federal Reserve, has taken significant actions to prevent a systemic collapse, no assurance can be given that such actions will be sufficient or successful in all cases.
- The effectiveness of investment and trading strategies depends largely on the ability to establish and maintain an overall market position in a combination of financial instruments. A fund's trading orders may not be executed in a timely and efficient manner due to various circumstances, including systems failures or human error. In such event, the funds may only be able to acquire some but not all of the components of the position, or if the overall position were to need adjustment, the funds might not be able to make such adjustment. As a result, the funds would not be able to achieve the market position selected by the investment manager or general partner of such funds, and might incur a loss in liquidating their position.
- Fund investments are subject to risks relating to investments in commodities, futures, options and other derivatives, the prices of which are highly
  volatile and may be subject to the theoretically unlimited risk of loss in certain circumstances, including if the funds write a call option. Price
  movements of commodities, futures and options contracts and payments pursuant to swap agreements are influenced by, among other things, interest
  rates; changing supply and demand relationships; trade, fiscal, monetary and exchange control programs; and policies of governments and national
  and international political and economic events and policies. The value of futures, options and swap agreements also depends upon the price of the
  securities underlying them. In addition, the funds'



assets are subject to the risk of the failure of any of the exchanges on which their positions trade or of their clearinghouses or counterparties.

- Our funds may make real estate investments, including, without limitation, the acquisition of real estate assets, the purchase of loans secured directly or indirectly by real estate and the purchase of public and private market securities backed by real estate assets or mortgage loans secured by real estate, which will be subject to the risks incident to the lending, ownership and operation of commercial and residential real estate, including (i) risks associated with both the domestic and international general economic climate; (ii) local real estate conditions; (iii) risks due to dependence on cash flow; (iv) risks relating to the decline in value of the real estate properties in question; (v) risks and operating problems arising out of the absence of certain construction materials; (vi) changes in supply of, or demand for, competing properties in an area (as a result, for instance, of over-building); (vii) the financial condition of tenants, buyers and sellers of properties; (viii) risks relating to the absence of debt financing or changes in its availability; (ix) energy and supply shortages; (x) laws assigning liability to the owners of real estate properties for environmental hazards existing on such properties; (xi) laws relating to real estate lending, management and/or ownership that are complex or unclear or otherwise difficult to comply with; (xii) changes in the tax, real estate, environmental and zoning laws and regulations; (xiii) various uninsurable risks; (xiv) natural disasters and disease, including COVID-19; and (xv) the ability of the funds or third-party borrowers to develop and manage the real properties. With respect to investments in equity or debt securities, the funds will in large part be dependent on the ability of third parties to successfully manage the underlying real estate assets. In addition, the funds may invest in mortgage loans that are structured so that all or a substantial portion of the principal will not be paid until maturity, which increases the risk of default at that time. The funds' investment strategy, which may involve the acquisition of distressed or underperforming assets in a leveraged capital structure, will involve a high degree of legal and financial risk, and there can be no assurance that the funds' rate of return objectives will be realized or that there will be any return of capital. There is no assurance that there will be a ready market for resale of investments because investments in real estate generally are not liquid.
- Our funds may make investments in Bitcoin, Ethereum and similar digital assets and cryptocurrencies (collectively, "Digital Assets"). The investment characteristics of Digital Assets differ from those of many traditional currencies, commodities and securities. Importantly, Digital Assets are not backed by a central bank or a national, supra-national or quasi-national organization, any hard assets, human capital, or other form of credit. Rather, such assets are market-based: a Digital Asset's value is determined by (and fluctuates often, according to) supply and demand factors, the number of merchants that accept it, and the value that various market participants place on it through their mutual agreement, barter or transactions, among other factors. As a nascent technology, Digital Assets are not yet widely adopted as a means of payment for goods and services. Banks and other established financial institutions may refuse to process funds for Digital Asset transactions, process wire transfers to or from Digital Asset. Market capitalization for Digital Assets is as a medium of exchange and payment method may always be low. Further, any Digital Asset's use as an international currency may be hindered by the fact that it may not be considered as a legitimate means of payment or legal tender in some jurisdictions. While all investments entail risk of loss of capital, investments in Digital Assets should be considered substantially more speculative and significantly more likely to result in total loss of capital than many other investments.



#### Our and our funds' investments in special purpose acquisition companies, or SPACs, may expose us and our funds to increased risks and liabilities.

We and our funds have, and are likely to continue to, sponsor or otherwise make investments in, or facilitate the acquisition of companies by, special purpose acquisition vehicles ("SPACs"), including our investment into our subsidiary that is the sponsor of Sculptor Acquisition Corp I (NYSE: SCUA) in December 2021. There are a number of risks associated with investing in SPACs, including: (i) because a SPAC is raised without a specifically-identified acquisition target, it may never, or only after an extended period of time, be able to find and execute a suitable business combination, during which period the capital invested in or committed to the SPAC will not be available for other uses: (ii) investments made by us and our funds in a SPAC may be entirely lost, or otherwise decline in value in the case of investments in third-party SPACs, if the SPAC does not execute a business combination during the finite period of time that is permitted for the related SPAC; (iii) SPACs typically invest in single assets and not diversified portfolios, and investments therein are therefore subject to significant concentration risk; (iv) SPACs incur substantial fees, costs and expenses related to their initial public offerings, being a public company and in connection with pursuing a business combination (in some cases, regardless of whether, or when, the SPAC ultimately consummates a transaction); and (v) the use of SPACs as an investment tool has recently become more widespread, and there remains substantial uncertainty regarding the viability of SPAC investing on a large scale, the supply of desirable transactions relative to the pace at which SPACs are currently being formed, potential litigation risks associated with transactions executed by SPACs and whether regulatory, tax or other authorities will implement additional or adverse policies relating to SPACs and SPAC investing. In addition, SPACs can raise capital through offering securities, each of which is subject to the risks associated with such instruments. Furthermore, sponsoring SPACs or otherwise making investments in SPACs increases the likelihood that potential conflicts of interest relating to us and our funds' investment activities may arise. Management may also determine that our internal controls over financial reporting have material weaknesses or significant deficiencies if there are changes to accounting policies for SPACs that would require a restatement of the financial statements of any SPAC that we consolidate for financial reporting.

#### **Risks Related to Our Organization and Structure**

### Our current and former executive managing directors' total combined voting power could influence major corporate decisions that could conflict with the interests of our Class A Shareholders and materially adversely affect the market price of the Class A Shares.

As of December 31, 2021, our current and former executive managing directors control approximately 55.2% of the total combined voting power of our Class A Shares and Class B Shares, excluding the voting power of the Class B Shares that relate to our Group A-1 Units, which represent 5.2% of our total combined voting power, and are voted pro rata in accordance with the vote of our Class A Shares until such time as the relevant Group E Units become vested or are forfeited. Our executive managing directors will receive additional Class B Shares resulting in additional control in connection with the vesting of Group E Units.

As of December 31, 2021, Mr. Och controls approximately 12.1% of the total combined voting power of our Class A Shares and Class B Shares after excluding the Class B Shares owned by Mr. Och that relate to Group A-1 Units that will be voted pro rata in accordance with the vote of the Class A Shares. As of May 29, 2019, (the "Transition Date"), Mr. Och no longer has an irrevocable proxy to vote all of our executive managing director's Class B Shares. In addition, pursuant to the governance agreement, dated as of February 7, 2019, (the "Governance Agreement"), Mr. Och has the right to designate a director to serve in his place as a director on the Board of Directors for as long as Mr. Och continues to own a number of common equity units (on an as-converted basis) of the Company not less than 33% of the number of common equity units (on an as-converted basis) of the Company owned by Mr. Och immediately after the Recapitalization.

### Our Certificate of Incorporation and By-Laws contain provisions limiting the liability of our officers and directors to us, which also reduces remedies available to our Class A Shareholders for certain acts by such persons.

Under our Certificate of Incorporation and By-Laws, in most circumstances the Company will indemnify the following persons (the "Indemnified Persons"), to the fullest extent authorized or permitted by applicable law, if such indemnified persons acted in a manner not constituting fraud, gross negligence or willful misconduct: (a) any person who is or was a director, officer or tax matters partner of the Company or its predecessor, (b) any person who is or was serving at the request of the Company or its predecessor as an officer, director, member, manager, partner, tax matters partner, fiduciary or trustee of another person (including any subsidiary); provided, that a person shall not be an Indemnified Person by reason of providing, on a fee-for-



services basis, trustee, fiduciary or custodial services, and (c) any person the Board of Directors designates as an "Indemnified Person" for purposes of the Certificate of Incorporation or the By-Laws. In addition to rights to indemnification, the Certificate of Incorporation also contains a provision eliminating personal liability of directors of the Company for monetary damages for breach of fiduciary duties, except for personal liability for fraud, gross negligence or willful misconduct and except that personal liability may not be eliminated for:

- any breach of the director's duty of loyalty to the Company or its stockholders;
- any act or omission not in good faith or which involved intentional misconduct or a knowing violation of law;
- unlawful payments of dividends or unlawful stock repurchases or redemptions as provided in Section 174 of the Delaware General Corporation Law, which we refer to as the "DGCL"; and
- any transaction from which the director derived an improper personal benefit.

The Company has agreed to provide this indemnification unless there has been a final and non-appealable judgment by a court of competent jurisdiction determining that these persons are not entitled to indemnification. The Company has also agreed to provide this indemnification for criminal proceedings. The Company may purchase insurance against these liabilities asserted against and expenses incurred by persons in connection with its activities, regardless of whether the Company would have the power to indemnify the person against liabilities under the Certificate of Incorporation and By-Laws.

In connection with the Recapitalization, we agreed to indemnify losses, and advance expenses, of each active and former executive managing director and trust that executed a consent agreement (and their applicable related parties and representatives) arising out of, relating to, based upon or resulting from the Recapitalization or any act or omission with respect to the planning for, or otherwise arising out of or relating to, the Recapitalization (including, without limitation, losses relating to taxes) solely in respect of the period beginning on May 17, 2018 and subject to and in accordance with the terms and conditions of the consent agreements (and excluding any intended effects of the Recapitalization).

Additionally, we have entered into an indemnification agreement with each of our directors and executive officers. The indemnification agreements provide for, among other things, indemnification to the fullest extent permitted by law against: (i) any and all expenses and liabilities, including judgments, fines, penalties, interest and amounts paid in settlement of any claim with our approval, and counsel fees and disbursements; (ii) any liability pursuant to a loan guarantee, or otherwise, for any of our indebtedness; and (iii) any liabilities incurred as a result of acting on our behalf (as a fiduciary or otherwise) in connection with an employee benefit plan. The indemnification agreements provide for the advancement or payment of all expenses to the director or executive officer and for reimbursement to us if it is found that such director or executive officer is not entitled to such indemnification under applicable law. The Sculptor Operating Partnerships' limited partnership agreements also require the Sculptor Operating Group entities to indemnify and exculpate our executive managing directors, including those who are our executive officers.

### Because our executive managing directors hold their economic interest in our business directly in the Sculptor Operating Group, conflicts of interest may arise between them and holders of our Class A Shares, particularly with respect to tax considerations.

As of December 31, 2021, our executive managing directors held 52.2% of the outstanding interests in the Sculptor Operating Group in the form of Group A Units and Group E Units. In addition, as of December 31, 2021, our executive managing directors held 5,455,715 Group P Units. Because they hold their economic interests in our business directly through the Sculptor Operating Group, our executive managing directors may have conflicting interests with holders of Class A Shares or with us. For example, our executive managing directors will have different tax positions from holders of our Class A Shares which could influence decisions of the Partner Management Committee and also our Board of Directors regarding whether and when to dispose of assets, and whether and when to incur new or refinance existing indebtedness, especially in light of the existence of the tax receivable agreement. Decisions with respect to these and other operational matters could affect the timing and amounts of payments due to our executive managing directors and Ziff Investors Partnership, L.P. II and certain of its affiliates and control persons (the "Ziffs") under the tax receivable agreement. In addition, the structuring of future transactions and investments may



take into consideration our executive managing directors' tax considerations even where no similar benefit would accrue to us or the holders of Class A Shares.

## We intend to pay regular quarterly distributions to Class A Shareholders but our ability to do so may be limited by our holding company structure, as we are dependent on distributions from the Sculptor Operating Group to make distributions and to pay taxes and other expenses, and may be limited by contractual restrictions and obligations.

As a holding company, our ability to make distributions or to pay taxes and other expenses is subject to the ability of our subsidiaries to provide cash to us. We intend to make quarterly distributions to our Class A Shareholders. Accordingly, we expect to cause the Sculptor Operating Group to make distributions to Sculptor Corp in an amount sufficient to enable us to pay distributions to our Class A Shareholders and make required tax payments and payments under the tax receivable agreement; however, no assurance can be given that such distributions will or can be made. The members of the Sculptor Operating Group are subject to certain restrictions under the 2020 Credit Agreement that limit their ability to make distributions. Consequently, no assurance can be given that the Sculptor Operating Group will or can make such distributions to Sculptor Corp. Our Board of Directors can change our distribution policy or reduce or eliminate our distributions at any time, in its discretion. The Sculptor Operating Group may make minimum tax distributions to its direct unit holders, to which our Class A Shareholders may not be entitled, as distributions on Group B Units to Sculptor Corp that may be used to settle tax liabilities, if any, and make payments under the tax receivable agreement or settle other obligations. In addition, the Sculptor Operating Group may make distributions to our executive managing directors in respect of their Class C Non-Equity Interests with respect to cash awards granted to them from time to time. As a result, Class A Shareholders may not receive any distributions at a time when our executive managing directors are receiving distributions on their Class C Non-Equity Interests or their other ownership interests. If the Sculptor Operating Group has insufficient funds to make such distributions, we may have to borrow additional funds or sell assets, which could have a material adverse effect on our business, financial condition or results of operations.

Furthermore, by paying cash distributions rather than investing that cash in our business, we might risk slowing the pace of our growth, or not having a sufficient amount of cash to fund our operations, new investments or unanticipated capital expenditures, should the need arise.

There may be circumstances under which we are restricted from making distributions under applicable law or regulation (for example, our Board of Directors may only declare and pay dividends either out of our surplus (as defined in DGCL) or in case there is no such surplus, out of our net profits for the fiscal year in which the dividend is declared and/or the preceding fiscal year) or under our 2020 Credit Agreement.

### The declaration and payment of any future distributions will be at the sole discretion of our Board of Directors, which may change our distribution policy or reduce or eliminate our distributions at any time, in its discretion, and may be subject to contractual obligations and restrictions under Delaware law.

Because we have historically earned and recognized most of our incentive income in the fourth quarter of each year, we anticipate that quarterly distributions in respect of the first three calendar quarters will be disproportionate to distributions in respect of the last calendar quarter, which will typically be paid in the first calendar quarter of the following year. Our Board of Directors will take into account such factors as it may deem relevant, including general economic and business conditions; our strategic plans and prospects; our business and investment opportunities; our financial condition and operating results; working capital requirements and anticipated cash needs; contractual restrictions and obligations, including payment obligations pursuant to the tax receivable agreement and restrictions pursuant to our 2020 Credit Agreement; legal, tax and regulatory restrictions; and other restrictions and implications on the payment of distributions by us to our Class A Shareholders or by our subsidiaries to us and such other factors as our Board of Directors may deem relevant. Any compensatory payments made to our employees, as well as payments that Sculptor Corp makes under the tax receivable agreement and distributions to holders of ownership interests in respect of their tax liabilities arising from their direct ownership of ownership interests, will reduce amounts that would otherwise be available for distribution on our Class A Shares. In addition, discretionary income allocations on Class C Non-Equity Interests as determined by the Chairman of the Partner Management Committee (or, in the event there is no Chairman, the full Partner Management Committee acting by majority vote) in conjunction with our Compensation Committee with respect to our executive officers, relating to cash awards granted to our executive managing directors, managing directors and other employees, and to certain independent members of our Board of Directors. All of these RSUs

accrue distributions (except with respect to certain RSUs, during the Distribution Holiday) to be paid if and when the underlying RSUs vest. Distributions may be paid in cash or in additional RSUs that accrue additional distributions and will be settled at the same time the underlying RSUs vest.

The declaration and payment of any distribution may be subject to legal, contractual or other restrictions. For example, as a Delaware corporation, our Board of Directors may only declare and pay dividends either out of our surplus (as defined in DGCL) or in case there is no such surplus, out of our net profits for the fiscal year in which the dividend is declared and/or the preceding fiscal year. In addition, we may not be permitted to make certain distributions if we are in default under our 2020 Credit Agreement. Our cash needs and payment obligations may fluctuate significantly from quarter to quarter, and we may have material unexpected expenses in any period. This may cause amounts available for distribution to significantly fluctuate from quarter to quarter or may reduce or eliminate such amounts.

# We will be required to pay amounts under the tax receivable agreement we are party to for most of the actual tax benefits we realize as a result of the tax basis step-up we receive in connection with an exchange of common units in the Sculptor Operating Group for Class A Shares (or cash). In certain circumstances, payments under the tax receivable agreement may be accelerated and/or could exceed the actual tax benefits we realize.

We generally receive a tax benefit when common units in the Sculptor Operating Group are acquired or exchanged because our tax basis in our distributive share of the Sculptor Operating Group assets generally increases as a result of these acquisitions or exchanges. We are a party to a tax receivable agreement with active and former executive managing directors and the Ziffs, that requires us to pay 75% of the amount of cash savings in U.S. federal, state and local income tax that we actually realize as a result of such an increase in tax basis.

The actual increase in tax basis of the Sculptor Operating Group assets resulting from an exchange or from payments under the tax receivable agreement, as well as the amortization thereof and the timing and amount of payments under the tax receivable agreement, will vary based upon a number of factors including the law in effect at the time of an exchange or a payment under the tax receivable agreement, the timing of future exchanges, the timing and amount of prior payments under the tax receivable agreement, the time of any exchange, the tax receivable agreement, the price of our Class A Shares at the time of any exchange, the Sculptor Operating Group's assets at the time of any exchange, the extent to which such exchanges are taxable and the amount and timing of the income of Sculptor Corp and our other intermediate corporate taxpayers that hold Group B Units in connection with an exchange, if any. Depending upon the outcome of these factors, payments that we may be obligated to make to our executive managing directors and the Ziffs under the tax receivable agreement, however, the timing and amounts of any such actual payments are not reasonably ascertainable. See "Item 7. Management's Discussion and Analysis of Financial Condition and Results of Operations—Liquidity and Capital Resources—Tax Receivable Agreement."

Were the Internal Revenue Service ("IRS") to successfully challenge all or a part of increased deductions and a tax basis increase, our executive managing directors and the Ziffs who have received payments under the tax receivable agreement will not reimburse the corporate taxpayers for any such payments that have been previously made. As a result, in certain circumstances, payments could be made to our executive managing directors and the Ziffs under the tax receivable agreement in excess of the corporate taxpayers' cash tax savings. The corporate taxpayers' ability to achieve benefits from any tax basis increase, and the payments to be made under this agreement, will depend upon a number of factors, including the timing and amount of our future income.

Decisions made by our executive managing directors in the course of running our business, in particular decisions made with respect to the sale or disposition of assets or change of control, may influence the timing and amount of payments that are payable to an exchanging or selling executive managing director or the Ziffs under the tax receivable agreement. In general, earlier disposition of assets following an exchange or acquisition transaction will tend to accelerate such payments and increase the present value of the tax receivable agreement, and disposition of assets before an exchange or acquisition transaction will tend to increase the tax liability of our executive managing directors or the Ziffs without giving rise to any rights to receive payments under the tax receivable agreement.

In addition, the tax receivable agreement provides that, upon a merger, asset sale or other form of business combination or certain other changes of control, the corporate taxpayers' (or their successors') obligations with respect to exchanged or



acquired units (whether exchanged or acquired before or after such change of control) would be based on certain prescribed assumptions, including that the corporate taxpayers would have sufficient taxable income to fully utilize the deductions arising from the increased tax deductions and tax basis and other benefits related to entering into the tax receivable agreement. Accordingly, obligations under the tax receivable agreement may make it more expensive for third parties to acquire control of us and make it more difficult for the holders of Class A Shares to recognize a premium in connection with any such transaction. Finally, we may need to incur debt to finance payments under the tax receivable agreement to the extent our cash resources are insufficient to meet our obligations under the tax receivable agreement, which may or may not be available on favorable terms, if at all.

### If we are deemed an investment company under the 1940 Act, the applicable restrictions could make it impracticable for us to continue our business as contemplated and would have a material adverse impact on the market price of our Class A Shares.

We do not believe that we are an "investment company" under the 1940 Act because the nature of our assets and the sources of our income exclude us from the definition of an investment company under the 1940 Act. In addition, we believe our Company is not an investment company under Section 3(b)(1) of the 1940 Act because we are primarily engaged in a non-investment company business. We intend to continue to conduct our operations so that we will not be deemed an investment company, restrictions imposed by the 1940 Act, including limitations on our capital structure and our ability to transact with affiliates, could make it impractical for us to continue our business as contemplated.

#### **Risks Related to Our Shares**

### The market price and trading volume of our Class A Shares have been and may continue to be highly volatile, which could result in rapid and substantial losses for our shareholders.

The market price of our Class A Shares has been and may continue to be highly volatile and subject to wide fluctuations. In addition, the trading volume in our Class A Shares can be highly variable, which has caused and may continue to cause significant price variations to occur. The market price of our Class A Shares may fluctuate or decline significantly in the future.

Some of the primary factors that could negatively affect the price of our Class A Shares or result in fluctuations in the price or trading volume of our Class A Shares include:

- The impact of the ongoing COVID-19 pandemic.
- Reductions or lack of growth in our Assets Under Management, whether due to poor investment performance by our funds or redemptions by investors in our funds.
- Difficult global market and economic conditions.
- Loss of investor confidence in the global financial markets and investing in general and in alternative asset managers in particular.
- Competitively adverse actions taken by other hedge fund managers with respect to pricing, fund structure, redemptions, employee recruiting and compensation.
- Inability to attract, retain or motivate our active executive managing directors, investment professionals, managing directors or other key personnel.
- Public or other offerings of additional Class A Shares.
- Inability to develop or successfully execute on business strategies or plans.
- Unanticipated variations in our quarterly operating results or dividends.

- Failure to meet analysts' earnings estimates.
- Publication of negative or inaccurate research reports about us or the asset management industry or the failure of securities analysts to provide
  adequate coverage of our Class A Shares in the future.
- Adverse market reaction to any indebtedness we may incur, Sculptor Operating Group common units or cash awards we may grant under our 2013 Incentive Plan or otherwise, or any other securities we may issue in the future.
- Changes in market valuations of similar companies.
- Speculation in the press or investment community about our business.
- Additional or unexpected changes or proposed changes in laws or regulations or differing interpretations thereof affecting our business or enforcement of these laws and regulations, or announcements relating to these matters.
- Increases in compliance or enforcement inquiries and investigations by regulatory authorities, including as a result of regulations mandated by the Dodd-Frank Act and other initiatives of various regulators that have jurisdiction over us related to the alternative asset management industry.
- Adverse publicity about the asset management industry generally or scandals involving hedge funds specifically.
- Negative publicity or unfavorable or downgraded reports published by analysts who cover our securities.

### The price of our Class A Shares may decline due to the large number of shares eligible for future sale and for exchange into Class A Shares.

The market price of our Class A Shares could decline as a result of sales of a large number of our Class A Shares or the perception that such sales could occur. These sales, or the possibility that these sales may occur, also might make it more difficult for us to sell equity securities in the future at a time and price that we deem appropriate. As of December 31, 2021, 25,668,987 Class A Shares were outstanding and 3,613,965 interests were outstanding pursuant to our Amended and Restated 2007 Equity Incentive Plan. The Amended and Restated 2007 Equity Incentive Plan expired on November 11, 2017, and no new awards may be granted thereunder on or after that date. As of December 31, 2021, 33,589,018 interests were outstanding pursuant to our 2013 Incentive Plan, and approximately 1,105,928 Class A Shares and other plan interests remain available for future grant under that plan. The Class A Shares reserved under our 2013 Incentive Plan are increased on the first day of each fiscal year during the plan's term by 15% of any increase in the number of outstanding Class A Shares (assuming the exchange of all outstanding Sculptor Operating Group common units (other than Group B Units) for Class A Shares) from the number outstanding on the first day of the immediately preceding fiscal year.

As of December 31, 2021, our executive managing directors owned an aggregate of 28,035,146 Group A and E Units. The holder of any Group A Units generally has the right to exchange each of his or her Group A Units for one of our Class A Shares (or, at our option, the cash equivalent thereof), subject to vesting and transfer restrictions under the Sculptor Operating Partnerships' limited partnership agreements and the Class A Unit Exchange Agreement. The Group E Units convert into Group A Units to the extent they have become economically equivalent to Group A Units. Prior to the expiration of the Distribution Holiday, the Exchange Committee (comprised of our Chief Executive Officer and the Chief Financial Officer), in consultation with the Board of Directors, shall have the authority to permit exchanges of vested and booked-up Group A Units, which exchanges shall be made available to all holders of such vested and booked-up Group A Units or a period of two years in three equal installments commencing upon the final day of the Distribution Holiday and on each of the first and second anniversary thereof (or, for units that become vested and booked-up Group A Units after the final day of the Distribution Holiday, from the later of the date on which they would have been exchangeable in accordance with the foregoing and the date on which they become vested and booked-up Group A Units (including, among other things, in connection with our insider trading policy in respect of affiliate holders and in certain circumstances where the exchange would be likely to impact our ability to use net operating losses).

As of December 31, 2021, our executive managing directors owned an aggregate of 5,455,715 Group P Units. The holder of any Group P Unit generally has the right to exchange each of his or her Group P Units for one of our Class A Shares (or cash), subject to service and performance criteria. See Note 13 to our consolidated financial statements included in this report for additional information regarding the terms of the Group P Units.

We are party to a registration rights agreement, as amended, with our executive managing directors pursuant to which we granted them certain "piggyback" registration rights with respect to the resale of all Class A Shares delivered in exchange for Group A Units or otherwise held from time to time by our executive managing directors, including after an exchange of Group P Units. We will agree to file with the SEC a shelf registration statement or a prospectus supplement or other supplemental materials to an existing shelf registration statement, no later than the first "established exchange date" under the Class A Unit Exchange Agreement, providing for registration and resale of the Class A Shares that may be delivered in exchange for Operating Group Units (as provided for in the registration rights agreement) or otherwise held from time to time by the executive managing directors.

RSUs may be settled at the election of a majority of our Board of Directors in Class A Shares or cash. Subject to continued employment over the vesting period, the underlying Class A Shares will be issued, or cash in lieu thereof will be paid, as such RSUs vest. We filed registration statements on Form S-8 to register an aggregate of 6,718,827 Class A Shares reserved for issuance under our Amended and Restated 2007 Equity Incentive Plan (which expired on November 11, 2017) and registration statements on Form S-8 to register an aggregate of 32,904,525 Class A Shares reserved for issuance under our 2013 Incentive Plan (not including automatic annual increases thereto). As a result, any Class A Shares issued in respect of the RSUs will be freely transferable by non-affiliates upon issuance and by affiliates under Rule 144, without regard to holding period limitations.

### Our current and former executive managing directors' beneficial ownership of Class B Shares, the tax receivable agreement and anti-takeover provisions in our charter documents and Delaware law could delay or prevent a change in control.

Our current and former executive managing directors own all of our Class B Shares, which as of December 31, 2021, represent approximately 48.2% of the total combined voting power of our Company, excluding the voting power of the Class B Shares that relate to our Group A-1 Units, which represent 5.2% of our total combined voting power, and are voted pro rata in accordance with the vote of our Class A Shares until such time as the relevant Group E Units become vested, or are forfeited.

In addition, the tax receivable agreement provides that, upon a merger, asset sale or other form of business combination or certain other changes of control, the corporate taxpayers' (or any successors') obligations with respect to exchanged or acquired units (whether exchanged or acquired before or after such change of control) would be based on certain prescribed assumptions, including that the corporate taxpayers would have sufficient taxable income to fully utilize the deductions arising from the increased tax deductions and tax basis and other benefits related to entering into the tax receivable agreement. The provisions may make it more difficult and expensive for a third party to acquire control of us even if a change of control would be beneficial to the interests of our shareholders.

Further, provisions in our Certificate of Incorporation and By-laws may make it more difficult and expensive for a third party to acquire control of us even if a change of control would be beneficial to the interests of our shareholders. For example, our Certificate of Incorporation and By-laws provide for a staggered Board of Directors, require advance notice for proposals by shareholders and nominations, place limitations on convening shareholder meetings, and authorize the issuance of preferred shares that could be issued by our Board of Directors to thwart a takeover attempt. The market price of our Class A Shares could be materially adversely affected to the extent that our current and former executive managing directors' influence over us, as well as provisions of our Certificate of Incorporation and By-laws, discourage potential takeover attempts that our shareholders may favor.

Finally, some provisions of Delaware law may delay or prevent a transaction that would cause a change in our control. In this regard, Section 203 of the DGCL restricts certain business combinations with interested stockholders in certain situations. In general, this statute prohibits a publicly held Delaware corporation from engaging in a business combination with an interested stockholder for a period of three years after the date of the transaction by which that person became an interested stockholder, unless the business combination is approved in a prescribed manner. For purposes of Section 203, a business combination includes a merger, asset sale or other transaction resulting in a financial benefit to the interested stockholder, and an interested



stockholder is a person who, together with affiliates and associates, owns, or within three years prior, did own, 15% or more of voting stock.

#### **Risks Related to Taxation**

### Our structure involves complex provisions of U.S. federal income tax law for which no clear precedent or authority may be available. Our structure also is subject to potential legislative, judicial or administrative change and differing interpretations, possibly on a retroactive basis.

The U.S. federal income tax treatment of holders of the Class A Shares depends in some instances on determinations of fact and interpretations of complex provisions of U.S. federal income tax law for which no clear precedent or authority may be available. You should be aware that the U.S. federal income tax rules are constantly under review by persons involved in the legislative process, the IRS, and the U.S. Treasury Department, frequently resulting in revised interpretations of established concepts, statutory changes, revisions to regulations and other modifications and interpretations. The IRS pays close attention to the proper application of tax laws to partnerships. The present U.S. federal income tax treatment of an investment in the Class A Shares may be modified by administrative, legislative or judicial interpretation at any time, possibly on a retroactive basis, and any such action may affect investments and commitments previously made. For example, changes to the U.S. federal tax laws and interpretations thereof could affect or cause us to change our investments and commitments, change the character or treatment of portions of our income, affect the tax considerations of an investment in us and adversely affect an investment in our Class A Shares.

# As a result of the Recapitalization and the Corporate Classification Change, we expect to pay more corporate income taxes and may be required to make accelerated payments under the tax receivable agreement compared to under our prior structure. In addition, we may fail to realize some or all of the benefits of the Corporate Classification Change, or those benefits could take longer to materialize than expected, which could have a material and adverse effect on the trading price of the Class A Shares.

We converted from a partnership to a corporation for U.S. federal income tax purposes, effective April 1, 2019 (the "Corporate Classification Change"). Following the Corporate Classification Change, all of our net income has become subject to U.S. federal (and state and local) corporate income taxes, which reduces the amount of cash available for distributions or for reinvestment in our business. The maximum U.S. federal corporate income tax rate is currently 21%, but this rate may increase in the future, which would cause us to pay more corporate income taxes than currently anticipated.

We generally receive a tax benefit when common units in the Sculptor Operating Group are acquired or exchanged because our tax basis in our distributive share of the Sculptor Operating Group assets generally increases as a result of these acquisitions or exchanges. We are a party to a tax receivable agreement with active and former executive managing directors and the Ziffs, that requires us to pay 75% of the amount of cash savings in U.S. federal, state and local income tax that we actually realize as a result of such an increase in tax basis. We expect corporate-entity-level taxes and payments under the tax receivable agreement will accelerate as a result of the Recapitalization and the Corporate Classification Change.

During the Distribution Holiday, net income and distributions of the Sculptor Operating Group that previously would have been allocated and distributed pro rata among the Sculptor Operating Group Units will be allocated and distributed solely to the Group B Units. This will result in increased corporate income taxes and acceleration of the utilization of our deferred tax assets, and may result in accelerated payments under the tax receivable agreement.

For U.S. federal income tax purposes, any distributions we pay following the Corporate Classification Change generally will be treated as qualified dividend income (generally subject to tax in the hands of U.S. individual shareholders at capital gain rates under current law) paid by a domestic corporation to the extent paid out of our current or accumulated earnings and profits, as determined for U.S. federal income tax purposes. Since the Corporate Classification Change, no income, gains, losses, deductions or credits of the Sculptor Operating Partnerships flow through to the shareholders for U.S. federal income tax purposes.

Although we believe that the Corporate Classification Change will, among other things, simplify our tax reporting for shareholders, expand our shareholder base, and increase the liquidity of our Class A Shares, we may fail to realize all or some of the anticipated benefits of the Corporate Classification Change, or those benefits may take longer to realize than we expected,



which could contribute to a decline in the trading price of our shares. Moreover, there can be no assurance that the anticipated benefits of the Corporate Classification Change will over time offset the cost of these transactions.

### U.S. federal income tax reform could have uncertain effects.

The TCJA made significant changes to the taxation of U.S. business entities, including reducing the corporate income tax rate from 35% to 21%, eliminating the corporate alternative minimum tax, restricting deductions allowed for net operating losses beginning in 2018 to 80% of current year taxable income, permitting those net operating losses to be carried forward indefinitely, limiting the deductibility of business interest to 30% of "adjusted taxable income" (which is similar to EBITDA before 2022 and EBIT beginning in 2022), and making certain modifications to section 162(m) of the Internal Revenue Code of 1986, as amended (the "Code"), among other changes. Under the regulations issued by the U.S. Treasury (the "Treasury Regulations"), partnership guaranteed payments for the use of capital may under certain circumstances be characterized as interest for purposes of the aforementioned limitation on the deductibility of business interest. In addition, recently finalized Treasury Regulations under section 162(m) of the Code would limit deductions for compensation paid by a partnership for services performed for it by covered employees of a corporation that is a partner in the partnership. The aforementioned limitation on the deductibility of business interest and the final Treasury Regulations under section 162(m) could reduce deductions available to us. Other changes to the tax laws may be enacted in the future. For example, the Biden Administration proposed various changes in the Build Back Better Act passed by the House of Representatives. The likelihood that any of these or other changes are enacted, and, if so, the consequences to us, are uncertain.

### Our structure is subject to other potential legislative, judicial or administrative changes and differing interpretations, possibly on a retroactive basis.

As described above, the TCJA made significant changes to the taxation of U.S. business entities and changes to the tax laws may be enacted in the future. If any change in the tax laws, rules, regulations or interpretations were to impose additional taxes or limitations, Class A Shareholders could be negatively affected because we could incur a material increase in our tax liability as a public company from the date any such changes applied to us, which could result in a reduction in the value of our Class A Shares.

### Tax gain or loss on disposition of our Class A Shares could be more or less than expected.

If you sell your Class A Shares, you will generally recognize a gain or loss equal to the difference between the amount realized and the adjusted tax basis in those Class A Shares. Prior distributions to you for periods prior to the Corporate Classification Change in excess of the total net taxable income allocated to you for such periods, if any, which decreased the tax basis in your Class A Shares, will in effect become taxable income to you if the Class A Shares are sold in a taxable disposition at a price greater than your tax basis in those Class A Shares, even if the price is less than the original cost.

### New rules regarding U.S. federal income tax liability arising from IRS audits of partnerships could adversely affect shareholders.

For taxable years of entities treated as partnerships for U.S. federal income tax purposes beginning on or after January 1, 2018, U.S. federal income tax liability arising from an IRS audit will be borne by the entity, unless certain alternative methods are available and the entity elects to utilize them. Under the new rules, it is possible that holders or the entity itself may bear responsibility for taxes attributable to adjustments to the taxable income of the entity with respect to tax years that closed before the holder owned an interest in the entity. Accordingly, this new legislation may adversely affect certain of our shareholders for periods prior to the Corporate Classification Change in certain cases and could affect the Sculptor Operating Partnerships, which will continue to be classified as partnerships for U.S. federal income tax purposes. These new rules differ from the prior rules, which generally provided that tax adjustments only affected the persons who were partners in the partnership in the tax year in which the item was reported on the partnership's tax return. The changes created by these new rules are uncertain and in many respects depend on the promulgation of future regulations or other guidance by the IRS or the U.S. Treasury.



#### Our ability to use net operating loss carryforwards to offset future taxable income may be subject to limitations.

Our ability to use our federal net operating losses and built-in losses ("NOLs") to offset potential future taxable income and related income taxes may be limited. Section 382 of the Code, imposes an annual limitation on the amount of taxable income that may be offset by loss carryforwards of a "loss corporation" if the corporation experiences an "ownership change" as defined in Section 382 (generally, a cumulative change in ownership that exceeds 50% of the value of a corporation's stock over a rolling three-year period). We may experience an ownership change as a result of issuances or other changes in ownership of our shares, including as a result of issuances of Class A Shares upon future exchanges of Group A Units or Group P Units by active and former executive managing directors. In addition, Section 382 of the Code contains certain anti-avoidance rules that could result in the application of similar limitations on our ability to use our NOLs. To the extent we experience an ownership change at a time when we are a loss corporation, or Section 382 of the Code otherwise applies under such rules, our ability to utilize our NOLs could be significantly limited, and similar limitations may apply at the state level.

### Item 1B. Unresolved Staff Comments

None.

### **Item 2. Properties**

Our principal executive offices are located in leased office space in New York. We also lease space for our operations in London, Hong Kong and Shanghai. We believe that our existing facilities are adequate to meet our current requirements and we anticipate that suitable additional or substitute space will be available, as necessary, upon favorable terms. See Note 7 to our consolidated financial statements included in this report for additional information regarding our leases.

#### **Item 3. Legal Proceedings**

We are from time to time involved in litigation, investigations, inquiries, disputes, and other potential claims incidental to the conduct of our business. Like other businesses in our industry, we are subject to extensive scrutiny by regulatory agencies globally that have, or may in the future have, regulatory authority over us and our business activities. This has resulted in, or may in the future result in, regulatory agency investigations, litigation and subpoenas, and related sanctions and costs. See "Item 1A. Risk Factors—Risks Related to Our Business—*Extensive regulation of our business affects our activities and creates the potential for significant liabilities and penalties. Our reputation, business, financial condition or results of operations could be materially affected by regulatory issues," "—Increased regulatory focus in the U.S. could result in additional burdens on our business," and "—Regulatory changes in jurisdictions outside the U.S. could adversely affect our business." See Note 18 to our consolidated financial statements included in this report for additional information.* 

### Item 4. Mine Safety Disclosures

None.



### PART II

### Item 5. Market for Registrant's Common Equity, Related Stockholder Matters and Issuer Purchases of Equity Securities

### Market for Registrant's Common Equity

Our Class A Shares are listed and traded on the NYSE under the symbol "SCU." Our Class B Shares are not listed on the NYSE and there is no, and we do not expect there would be any, other established trading market for these shares. All of our Class B Shares are owned by our current and former executive managing directors and have no economic rights, but entitle holders to one vote per share on all matters submitted to a vote of our Class A Shareholders.

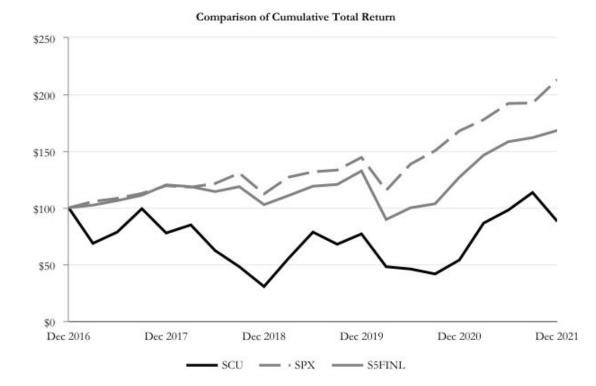
As of February 17, 2022, there were 4 holders of record of our Class A Shares. A substantially greater number of holders of our Class A Shares are "street name" or beneficial holders, whose shares are held of record by banks, brokers and other financial institutions.

### **Recent Sales of Unregistered Securities**

None.

#### **SCU Stock Performance**

The line graph and table below compares the cumulative total return on our Class A Shares with the cumulative total return of the Standard & Poor's ("S&P") 500 Index and the S&P 500 Financials Index for the period of December 31, 2016 through December 31, 2021. The graph and table assume that \$100 was invested simultaneously on December 31, 2016 in our Class A Shares, the S&P 500 Index and the S&P 500 Financials Index, respectively, that these investments were held until December 31, 2021, and that all dividends were reinvested. The past performance of our Class A Shares is not an indication of future performance.



	 Period Ended December 31,										
	2016		2017		2018		2019		2020		2021
Sculptor Capital Management, Inc.	\$ 100.00	\$	77.40	\$	30.38	\$	76.68	\$	53.85	\$	87.79
S&P 500 Index	\$ 100.00	\$	119.42	\$	111.97	\$	144.31	\$	167.77	\$	212.89
S&P 500 Financials Index	\$ 100.00	\$	120.03	\$	102.42	\$	132.30	\$	126.88	\$	168.17

### Item 6. Selected Financial Data

Not Applicable.

### Item 7. Management's Discussion and Analysis of Financial Condition and Results of Operations

This discussion contains forward-looking statements and involves numerous risks and uncertainties, including, but not limited to, those described in "Part I—Item 1A. Risk Factors" of this report. Actual results may differ materially from those contained in any forward-looking statements. This MD&A should be read in conjunction with the consolidated financial statements and related notes included elsewhere in this annual report. An investment in our Class A Shares is not an investment in any of our funds.

#### Overview

#### General

2021 marked a new chapter at Sculptor as we continued to execute on our business plan. We began this chapter with a strong foundation after focusing over the last few years on building business stability. The following accomplishments were key to evolving the business to where it stands today, with sustained investment performance, improved investor flows and a stronger balance sheet.

First, we continued to deliver sustained investment performance across our funds for our clients over most measurable time horizons. Sculptor Master Fund was up 5.0% net for full year 2021 and Sculptor Credit Opportunities Master Fund and Customized Credit Focused Platform were up 17.0% and 17.2% net, respectively, for the full year 2021.

Second, our funds have stabilized their asset base and we have seen progress in our flows. This began by normalizing redemption levels and then building the pipeline for flows. Gross inflows in the multi-strategy funds were 11.3% of beginning AUM for 2021. This improvement, coupled with normalized redemption rates, led to the first year of positive net flows into the multi-strategy funds since 2014. Increases in our asset base from flows and fund performance have driven the rise in our management fee earnings. We have also been able to evolve our product mix from shorter-duration to longer-duration products. Our longer-term AUM has increased to 68% in 2021 from 26% in 2013. As a result, our asset base has increased longevity, creating consistency in our management fees.

Third, we have strengthened our balance sheet. We refinanced our liabilities at the end of 2020 and have since paid down \$224 million of term debt this year, the lowest level of debt since our IPO in 2007

Given the above, we believe the fundamentals driving our earnings are sound and growing. Our management fees are up \$31 million year-over-year. Our earnings, excluding the benefit of incentive income and the associated variable bonus expense, which includes management fees less fixed expenses (salaries and benefits, minimum discretionary bonus, and general, administrative, and other expenses) has gone from negative to positive over the last two years. This is a function of growing management fees while cutting or maintaining fixed expenses noted above.

While the business fundamentals are sound, the earnings for any given year can have volatility due to annual performance or incentive fee recognition timing. Over time, we created greater consistency in management fees as our longer-term AUM grew. With that also comes volatility in overall earnings due to the impact of longer-term AUM on incentive fee recognition and associated variable bonus expense timing. There is a timing difference between when we can recognize incentive income and when we accrue our discretionary bonus expense, which is dependent upon a variety of factors, including fund performance for the full calendar year. Incentive income for this longer-term AUM is typically recognized near the end of a multi-year period, which can create year-over-year volatility in incentive income.

Given the above, when we evaluate our business, we look to the underlying earnings drivers of the organization which will drive future returns to shareholders. These key indicators include strong fund performance and incremental net flows compounding our asset base, continuing to be cognizant of our cost framework, and growing and utilizing our balance sheet to invest in the growth of the business.

### **COVID-19** Pandemic

As the COVID-19 pandemic evolved, we continued to focus on the health and well-being of our employees and the uninterrupted service to investors in our funds and our shareholders. Where appropriate or recommended under local

government guidelines, we successfully continued to execute our business continuity plan and continued operating a work from home model, with certain employees returning to the office with safety protocols in place consistent with government guidelines. We rely significantly on the effectiveness of our information technology infrastructure to continue our operations and to continue to maintain appropriate controls over operations, treasury function, accounting and financial reporting.

Due to the uncertainty over the timing and extent of any possible global economic recovery, we cannot readily estimate or determine the effects that the ongoing COVID-19 pandemic will ultimately have on our future business and financial results, as well as on our liquidity and capital resources. Please see the COVID-19 commentary included throughout this MD&A, including "—Liquidity and Capital Resources," "Part I—Item 1A. Risk Factors" included in this annual report for additional information.

#### **Overview of Our Financial Results**

We reported GAAP net loss of \$8.6 million in 2021, compared to net income of \$170.7 million in 2020. This decrease in earnings was primarily due to the impact of the timing difference between when we can recognize incentive income and when we accrue the related discretionary bonus expense, resulting in lower incentive income in 2021 than in the prior year period, as discussed in the general overview section above. We recognized lower incentive income in 2021 than in the prior year period driven by more modest performance in our multi-strategy funds in the current year and an outsized crystallization of incentive income as a result of a multi-year crystallizations in our credit business in the prior year. The higher bonus expense in the current year was primarily driven by strong fund performance in our opportunistic credit funds and a new senior management compensation arrangement. Due to the timing that can impact our business, we recommend evaluating our results over a multi-year period and in connection with our ABURI disclosure.

2021 benefited from improvement in our core earnings drivers compared to the prior year period. Management fees were higher as a result of higher AUM, and general, administrative and other expenses decreased as a result of legal provisions incurred in the prior year period. The net loss in 2021 was also offset by lower income tax expense, lower equity-based compensation and salaries and benefits expenses, and lower interest expense.

These improvements were offset by higher losses on early retirement of debt as we prepaid \$224.4 million of our 2020 Term Loan in 2021, strengthening our balance sheet, and by higher loss from the change in the fair value of warrant liabilities, primarily due to an increase in our Class A Share price, an adjustment to the exercise price due to dividends paid during the year, and the change in risk-free rate.

Additionally impacting our net loss attributable to Class A Shareholders was an adjustment to the redemption value of the Class A Shares of Sculptor Acquisition Corporation I ("SAC I"), our consolidated SPAC, that decreased net income attributable to our Class A Shareholders in 2021 by \$25.9 million. In 2020, an adjustment of \$7.0 million to the redemption value of the Preferred Units related to the accrual of distributions on the units decreased net income attributable to Class A Shareholders. Please see "—Results of Operations" for detailed discussion of the drivers of our results.

Economic Income was \$119.4 million in 2021, compared to \$306.1 million in 2020. This decrease was primarily due to the impact of the timing difference between recognition of incentive income from funds and the related discretionary bonus expense discussed above, partially offset by lower general, administrative and other expenses due to legal provisions incurred in 2020, higher management fees, lower salaries and benefits expense, and lower interest expense.

Economic Income is a non-GAAP measure. For additional information regarding non-GAAP measures, as well as for a discussion of the drivers of the year-over-year change in Economic Income, please see "-Economic Income Analysis."

### **Overview of AUM and Fund Performance**

AUM totaled \$38.1 billion as of December 31, 2021. Longer-term AUM were \$25.8 billion, comprising 68% of our total AUM as of December 31, 2021.

AUM in our multi-strategy funds totaled \$11.1 billion as of December 31, 2021, increasing \$608.4 million, or 6%, year-over-year. This change was driven by performance-related appreciation of \$513.7 million and net inflows of \$100.0 million. 2021 marked the first time our multi-strategy fund had positive net inflows since 2014.

Sculptor Master Fund generated a gross return of 7.8% and a net return of 5.0% year-to-date through December 31, 2021. The fund profited predominately from positions within corporate credit, structured credit, and convertible and derivative arbitrage, partially offset by losses in equities. Please see "—AUM and Fund Performance—Multi-Strategy Funds" for additional information regarding the returns of the Sculptor Master Fund.

AUM in our dedicated credit products totaled \$22.4 billion as of December 31, 2021, increasing \$417.3 million, or 2%, year-over-year. AUM in our opportunistic credit funds totaled \$6.4 billion as of December 31, 2021, remaining relatively flat year-over-year. This was driven by \$901.0 million of performance-related appreciation, partially offset by \$799.7 million of net outflows primarily in our open-end opportunistic credit funds, and \$38.5 million of distributions, primarily in our closed-end opportunistic credit funds.

For the full year 2021, Sculptor Credit Opportunities Master Fund, our global opportunistic credit fund generated a gross return of 22.2% and a net return of 17.0%. Our Customized Credit Focused Platform, which invests in a flexible credit mandate across the credit spectrum to allow timely investments as market conditions change and dislocate, generated a gross return of 21.8% and a net return of 17.2% year-to-date through December 31, 2021. In 2021, the funds' returns represented their largest annual excess return over high yield, continuing our successful track record of delivering excess returns to high yield, particularly in the years following material spread widening periods.

AUM in Institutional Credit Strategies totaled \$16.1 billion as of December 31, 2021, increasing \$354.6 million, or 2%, year-over-year. CLO issuance remained active during the year, with the increase in AUM driven primarily by the launches of six CLOs and a non-fee paying aircraft securitization vehicle, partially offset by the redemption and amortization of certain of our CLOs, as a result of natural life-cycle events, and decreases driven by foreign currency translation adjustments and changes in underlying collateral value.

AUM in our real estate funds totaled \$4.5 billion as of December 31, 2021, increasing \$236.2 million, or 5%, year-over-year primarily due to \$708.3 million of net inflows driven by the launches of several Sculptor Real Estate Fund IV co-investment vehicles, the launch of our SPAC, as well as additional capital called into Sculptor Real Estate Credit Fund I. The SPAC is non-fee paying AUM; our AUM will be reduced once and if the SPAC undergoes a business combination or in the event of its liquidation. This was partially offset by \$470.6 million of distributions and other reductions, primarily related to Sculptor Real Estate Fund II and Sculptor Real Estate Credit Fund I, as both of these funds are harvesting investments and making distributions.

Since inception through December 31, 2021, the gross internal rate of return ("IRR") was 28.0% and 18.6% net for Sculptor Real Estate Fund III (for which the investment period ended in September 2019). Since inception through December 31, 2021, the gross IRR was 18.6% and 13.5% net for Sculptor Real Estate Credit Fund I.

### **Managing Business Performance**

Our financial results are primarily driven by the combination of our AUM and the investment performance of our funds. Both of these factors directly affect the revenues we earn from management fees and incentive income. Growth in AUM due to capital placed with us by investors in our funds and positive investment performance of our funds drive growth in our revenues and earnings. Conversely, poor investment performance slows our growth by decreasing our AUM and increasing the potential for redemptions from our funds, which would have a negative effect on our revenues and earnings.

We typically accept capital from new and existing investors in our multi-strategy and certain open-end opportunistic credit funds on a monthly basis on the first day of each month. Investors in these funds (other than with respect to capital invested in Special Investments) typically have the right to redeem their interests in a fund following an initial lock-up period of one to four years. Following the expiration of these lock-up periods, subject to certain limitations, investors may redeem capital generally on a quarterly or annual basis upon giving 30 to 90 days prior written notice. The lock-up requirements for our funds may generally be waived or modified at the sole discretion of each funds' general partner or board of directors, as applicable. With respect to investors with quarterly redemption rights, requests for redemptions submitted during a quarter generally reduce AUM on the first day of the following quarter. Accordingly, quarterly redemptions generally will have no impact on management fees during the quarter in which they are submitted. Instead, these redemptions will reduce management fees in the following quarter. With respect to investors with annual redemption rights, redemptions paid prior to the end of a quarter impact AUM in the quarter in which they are paid, and therefore impact management fees for that quarter.

Investors in our closed-end credit funds, securitization vehicles, real estate and certain other funds are not able to redeem their investments. In those funds, investors generally make a commitment that is funded over an investment period (or at launch for our securitization vehicles). Upon the expiration of the investment period, the investments are then sold or realized over time, and distributions are made to the investors in the fund.

Information with respect to our AUM throughout this report, including the tables set forth below, includes investments by us, our executive managing directors, employees and certain other related parties. As of December 31, 2021, approximately 2% of our AUM represented investments by us, our executive managing directors, employees and certain other related parties in our funds. As of that date, approximately 51% of these affiliated AUM are not charged management fees and are not subject to an incentive income calculation. Additionally, to the extent that a fund is an investor in another fund or vehicle, we waive or rebate a corresponding portion of the management fees charged to the fund.

As further discussed below in "—Understanding Our Results—Revenues—Management Fees," we generally calculate management fees based on AUM as of the beginning of each quarter. The AUM in the tables below are presented net of management fees and incentive income as of the end of the period. Accordingly, the AUM presented in the tables below are not the amounts used to calculate management fees for the respective periods.

Appreciation (depreciation) in the tables below reflects the aggregate net capital appreciation (depreciation) for the entire period and is presented on a total return basis, net of all fees and expenses (except incentive income on Special Investments), and includes the reinvestment of all dividends and other income. Management fees and incentive income vary by product.

### Summary of Changes in AUM

The tables below present the changes to our AUM for the respective periods based on the type of funds or investment vehicles we manage.

	Year Ended December 31, 2021												
	December 31, 2020		Inflows / (Outflows)		Distributions / Other Reductions			Appreciation / (Depreciation)	Other <sup>(1)</sup>		December 31, 2021		
					(dollars in thousands)								
Multi-strategy funds	\$	10,504,024	\$	99,974	\$	(5,301)	\$	513,748	\$		\$	11,112,445	
Credit													
Opportunistic credit funds		6,287,777		(799,744)		(38,545)		900,986		—		6,350,474	
Institutional Credit Strategies		15,697,827		2,904,817		(2,082,381)		710		(468,567)		16,052,406	
Real estate funds		4,308,648		708,348		(470,581)		(1,553)		—		4,544,862	
Total	\$	36,798,276	\$	2,913,395	\$	(2,596,808)	\$	1,413,891	\$	(468,567)	\$	38,060,187	



						Year Ended De	ecen	nber 31, 2020				
	Dece	December 31, 2019		Inflows / (Outflows)		Distributions / Other Reductions		Appreciation / (Depreciation)	Other <sup>(1)</sup>		D	ecember 31, 2020
					(dollars in thousands)							
Multi-strategy funds	\$	9,332,118	\$	(463,780)	\$	(23,225)	\$	1,658,911	\$		\$	10,504,024
Credit												
Opportunistic credit funds		6,025,306		197,387		(181,773)		246,857				6,287,777
Institutional Credit Strategies		15,710,319		750,297		(844,754)		685		81,280		15,697,827
Real estate funds		3,393,876		1,529,554		(619,580)		4,798				4,308,648
Other		8,311		20		(8,331)		—				
Total	\$	34,469,930	\$	2,013,478	\$	(1,677,663)	\$	1,911,251	\$	81,280	\$	36,798,276

(1) Includes the effects of changes in the par value of the underlying collateral of the CLOs, foreign currency translation changes in the measurement of AUM of our European CLOs and changes in the portfolio appraisal value for aircraft securitization vehicles.

In the year ended December 31, 2021, AUM increased by \$1.3 billion, driven by performance-related appreciation of \$1.4 billion, net inflows of \$2.9 billion, distributions and other reductions of \$2.6 billion, and a decrease of \$468.6 million primarily due to the effects of foreign currency translation adjustments and changes in par value of underlying collateral of the CLOs.

The net inflows were comprised of (i) \$4.8 billion of gross inflows, driven by \$2.9 billion in Institutional Credit Strategies, due to the launches of additional CLOs and an aircraft securitization vehicle, \$1.2 billion in multi-strategy funds, primarily driven by inflows into the Sculptor Master Fund, which had the first positive net flows since 2014, and \$708.3 million in real estate funds, primarily due to the launches of several Sculptor Real Estate Fund IV co-investment vehicles and our real estate SPAC; and (ii) \$1.9 billion of gross outflows due to redemptions, primarily in our multi-strategy and opportunistic credit funds.

Distributions and other reductions of \$2.6 billion were driven primarily by \$2.1 billion of distributions from Institutional Credit Strategies as a result of the wind down and redemptions of certain of our CLOs, and \$470.6 million of distributions from our real estate funds as a result of realizations. In 2021, excluding securitization vehicles within Institutional Credit Strategies, our largest sources of gross inflows were from high net worth and family offices, sovereign wealth and corporates, and pensions, while pensions, fund-of-funds, and sovereign wealth and corporates were the largest source of gross outflows.

As of February 1, 2022, estimated AUM decreased to \$37.9 billion, driven by \$330.5 million of performance-related depreciation, \$59.4 million of distributions and other reductions as a result of paydowns in our CLOs, as well as a decrease of \$38.0 million primarily driven by foreign currency translation adjustments in our European CLOs. These decreases were partially offset by \$235.9 million of net inflows, primarily in our multi-strategy funds.

In the year ended December 31, 2020, our funds experienced performance-related appreciation of \$1.9 billion and net inflows of \$2.0 billion. The net inflows were comprised of (i) \$3.4 billion of gross inflows, driven by over \$1.0 billion of new assets into our multi-strategy and opportunistic credit hedge funds, the final close of Sculptor Real Estate Fund IV and the launch of a European CLO and an aircraft securitization vehicle, and (ii) \$1.4 billion of gross outflows due to redemptions, primarily in our multi-strategy and opportunistic credit funds. Distributions and other reductions of \$1.7 billion were driven primarily by Institutional Credit Strategies, as a result of a decrease in the number of aircraft serving as collateral in certain of our aircraft securitization vehicles for which we act as collateral manager, and by our real estate funds, which was primarily due to the expiration of the investment period for Sculptor Real Estate Credit Fund I. In 2020, excluding securitization vehicles within Institutional Credit Strategies, our largest sources of gross inflows were from corporate and other institutions, pensions, and private banks, while pensions and private banks were the largest source of gross outflows.

## Weighted-Average AUM and Average Management Fee Rates

The table below presents our weighted-average AUM and average management fee rates. Weighted-average AUM exclude the impact of fourth quarter investment performance for the periods presented, as these amounts generally do not impact

management fees calculated for those periods. The average management fee rates presented below take into account the effect of non-fee paying AUM. Our average management fee may vary from period to period based on the mix of products that comprise our AUM. The average management fee rates below consider management fees on Economic Income basis. For reconciliations of our non-GAAP measures to the respective GAAP measures, please see "—Economic Income Reconciliations" at the end of this MD&A.

	Y	ear Ended Decemb	oer 31,
	2021		2020
		(dollars in thousau	nds)
Weighted-average assets under management	\$ 36,75	8,788 \$	34,849,876
Average management fee rates		0.76 %	0.72 %

### **Fund Performance Information**

The tables below present performance information for the funds we manage. The return information presented represents, where applicable, the composite performance of all feeder funds that comprise each of the master funds presented. Gross return information is generally calculated using the total return of all feeder funds, net of all fees and expenses except management fees and incentive income of such feeder funds and master funds and the returns of each feeder fund include the reinvestment of all dividends and other income. Net return information is generally calculated as the gross returns less management fees and incentive income. Return information that includes Special Investments excludes incentive income on unrealized gains attributable to such investments, which could reduce returns at the time of realization. Special Investments and initial public offering investments are not allocated to all investors in the funds, and investors that were not allocated Special Investments and initial public offering investments may experience materially different returns.

#### Multi-Strategy Funds

Sculptor's multi-strategy funds invest globally in high-conviction investment ideas across asset classes, regions and investment strategies with a primary focus is on idiosyncratic opportunities where return drivers are less sensitive to direction of broader financial markets.

The table below presents AUM and investment performance for our multi-strategy funds. AUM are generally based on the net asset value of these funds plus any unfunded commitments, if applicable. Management fees generally range from 1.00% to 2.00% annually of AUM. For the fourth quarter of 2021, our multi-strategy funds had an average management fee rate of 1.24%.

We generally crystallize incentive income from the majority of our multi-strategy funds on an annual basis. Incentive income is generally equal to 20% of the realized and unrealized profits attributable to each investor. A portion of the AUM in each of the Sculptor Master Fund and our other multi-strategy funds is subject to initial commitment periods of three years, and for certain of these assets, we only earn incentive income once profits attributable to an investor exceed a preferential return, or "hurdle rate," which is generally equal to the 3-month T-bill rate for our multi-strategy funds. Once the investment performance has exceeded the hurdle rate for these assets, we may receive a "catch-up" allocation, resulting in a potential recognition by us of a full 20% of the net profits attributable to investors in these assets.

					Returns	for the Year	Ended Decemb	er 31,		
	1	Assets Under Management as of December 31,			202	l	2020	)	Annualized Rete Inception Th December 3	rough
		2021		2020	Gross	Net	Gross	Net	Gross	Net
Fund		(dollars in	thou	sands)						
Sculptor Master Fund <sup>(1)</sup>	\$	10,200,106	\$	9,657,101	7.8 %	5.0 %	26.4 %	19.5 %	16.5 % (2)	11.5 % (2)
Sculptor Enhanced Master Fund		908,704		831,065	0.6 %	-0.9 %	23.6 %	17.4 %	13.6 %	9.3 %
Other funds		3,635		15,858	n/m	n/m	n/m	n/m	n/m	n/m
	\$	11,112,445	\$	10,504,024						

71

n/m not meaningful

- (1) The returns for the Sculptor Master Fund exclude Special Investments. Special Investments in the Sculptor Master Fund are held by investors representing a small percentage of AUM in the fund. Inclusive of these Special Investments, the returns of the Sculptor Master Fund for the year ended December 31, 2021 were 8.5% gross and 5.7% net, for the year ended December 31, 2020 were 25.3% gross and 18.6% net, and annualized since inception through December 31, 2021 were 16.2% gross and 11.3% net.
- (2) The annualized returns since inception are those of the Sculptor Multi-Strategy Composite, which represents the composite performance of all accounts that were managed in accordance with our broad multi-strategy mandate that were not subject to portfolio investment restrictions or other factors that limited our investment discretion since inception on April 1, 1994. Performance is calculated using the total return of all such accounts net of all investment fees and expenses of such accounts, and the returns include the reinvestment of all dividends and other income. The performance calculation for the Sculptor Master Fund excludes realized and unrealized gains and losses attributable to currency hedging specific to certain investors investing in Sculptor Master Fund in currencies other than the U.S. dollar. For the period from April 1, 1994 through December 31, 1997, the returns are gross of certain overhead expenses that were reimbursed by the accounts. Such reimbursement arrangements were terminated at the inception of the Sculptor Master Fund on January 1, 1998. The size of the accounts comprising the composite during the time period shown vary materially. Such differences impacted our investment decisions and the diversity of the investment strategies followed. Furthermore, the composition of the investment strategies we follow is subject to our discretion, has varied materially since inception and is expected to vary materially in the future. As of December 31, 2021, the annualized returns since the Sculptor Master Fund's inception on January 1, 1998 were 13.4% gross and 9.0% net excluding Special Investments.

AUM in our multi-strategy funds increased \$608.4 million, or 6%, year-over-year, primarily due to performance-related appreciation of \$513.7 million and net inflows of \$100.0 million. In 2021, the largest sources of gross inflows into our multi-strategy funds were from high net worth and family offices and sovereign wealth and corporates, while the largest sources of gross outflows were attributable to pensions and high net worth and family offices.

In 2021, the Sculptor Master Fund generated a gross return of 7.8% and a net return of 5.0%. The fund profited predominately from positions within corporate credit, structured credit, and convertible and derivative arbitrage, partially offset by losses in equities.

In 2020, the Sculptor Master Fund generated a gross return of 26.4% and a net return of 19.5%. Broad strength in risk assets rewarded our dynamic capital allocation and risk management framework. All of Sculptor Master Fund's risk-taking strategies generated positive performance in 2020.

Credit			
	 Assets Under Manage	ment as of <b>I</b>	ecember 31,
	 2021		2020
	(dollars in	thousands)	1
Opportunistic credit funds	\$ 6,350,474	\$	6,287,777
Institutional Credit Strategies	16,052,406		15,697,827
	\$ 22,402,880	\$	21,985,604

## **Opportunistic Credit Funds**

Our opportunistic credit funds seek to generate risk-adjusted returns by capturing value in mispriced investments across disrupted, dislocated and distressed corporate, structured and private credit markets globally.

Certain of our opportunistic credit funds are open-end and allow for contributions and redemptions (subject to initial lock-up and notice periods) on a periodic basis similar to our multi-strategy funds. Our remaining opportunistic credit funds are closed-end, whereby investors make a commitment that is funded over an investment period. Upon the expiration of an investment period, the investments are then sold or realized over a period of time, and distributions are made to the investors in the fund.

AUM for our opportunistic credit funds are generally based on the net asset value of those funds plus any unfunded commitments, if applicable. Management fees for our opportunistic credit funds generally range from 0.75% to 1.75% annually of the net asset value of these funds. For the fourth quarter of 2021, our opportunistic credit funds had an average management fee rate of 0.83%. We generally crystallize incentive income from our opportunistic credit funds at the end of a multi-year measurement period. This results in a timing difference between when we can recognize incentive income and when we accrue the associated discretionary bonus expense. Incentive income accrued at the fund level that cannot yet be recognized drives an increase in our ABURI balance. Compensation expense related to ABURI generated from our opportunistic credit funds is generally recognized in the fourth quarter of the year the underlying fund performance is generated which may not occur at the same time that the related revenues are recognized by us.

The table below presents AUM and investment performance information for certain of our opportunistic credit funds. Incentive income related to these funds (excluding the closed-end opportunistic fund, which is explained further below) is generally equal to 20% of realized and unrealized profits attributable to each investor, and a portion of these AUM is subject to hurdle rates, which are generally 5% to 8% for our open-end opportunistic credit funds. Once the cumulative investment performance has exceeded the hurdle rate, we may receive a "catch-up" allocation, resulting in a potential recognition by us of a full 20% of the net profits attributable to investors in these funds. The measurement periods for these AUM generally range from one to five years.

					Returns	s for the Year l					
	А	ssets Under M Decem			202	1	2020		Annualized Returns Since Inception Through December 31, 2021		
		2021		2020	Gross	Net	Gross	Net	Gross	Net	
Fund		(dollars in	1 tho	usands)							
Sculptor Credit Opportunities Master Fund <sup>(1)</sup>	\$	2,069,005	\$	2,474,705	22.2 %	17.0 %	1.1 %	-1.5 %	14.2 %	10.1 %	
Customized Credit Focused Platform		3,968,064		3,466,024	See below for	return informa	ation on our C	ustomized C	redit Focused Pla	atform.	
Closed-end opportunistic credit funds		313,405		347,048	See below for	return informa	ation on our cl	osed-end opp	portunistic credit	funds.	
	\$	6,350,474	\$	6,287,777							

(1) The returns for the Sculptor Credit Opportunities Master Fund exclude Special Investments, which are held by investors representing a small percentage of AUM in the fund. Inclusive of these Special Investments, the returns of the Sculptor Credit Opportunities Master Fund for the year ended December 31, 2021 were 22.3% gross and 17.3% net, for the year ended December 31, 2020 were 0.7% gross and -1.8% net, and annualized since inception through December 31, 2021 were 13.8% gross and 9.9% net.

AUM in our opportunistic credit funds remained relatively flat year-over-year. This was driven primarily by \$901.0 million of performance-related appreciation, partially offset by \$799.7 million of net outflows.

In 2021, the Sculptor Credit Opportunities Master Fund, our global opportunistic credit fund, generated a gross return of 22.2% and a net return of 17.0%. In 2021 the fund saw positive contributions from both corporate credit and structured credit in both the U.S. and Europe, and the fund's returns represented their largest annual excess return over high yield, continuing our successful track record of delivering excess returns to high yield, particularly in the years following material spread widening periods.

In 2020, the Sculptor Credit Opportunities Master Fund, our global opportunistic credit fund, generated a gross return of 1.1% and a net return of -1.5%. The gross return was primarily driven by broad-based positive performance in both spread-based investments where we added exposure during the crisis, in addition to a resurgence amongst our largest process-driven holdings. We deployed approximately \$800.0 million of capital into credit in the Sculptor Credit Opportunities Master Fund at the height of the COVID-19 pandemic-related crisis, which helped drive a 23.1% net return for the fund from April 1, 2020 through year-end.

Our Customized Credit Focused Platform invests in a flexible credit mandate across the credit spectrum to allow timely investments as market conditions change and dislocate. The table below presents investment performance for the fund.

73

	Weighted Av	erage Return for th	ie Year Ended Decemb	er 31, <sup>(2)</sup>	Inception t	ber 31, 2021	
	2021		2020		IRF		
Customized Credit Focused Platform	Gross	Net	Gross	Net	Gross <sup>(3)</sup>	Net <sup>(4)</sup>	Net Invested Capital Multiple <sup>(5)</sup>
Opportunistic Credit Performance <sup>(1)</sup>	21.8 %	17.2 %	11.7 %	8.7 %	16.0 %	12.3 %	2.7x

<sup>(1)</sup> Performance presented is for the opportunistic credit strategies in the Customized Credit Focused Platform. As of December 31, 2021, approximately 94% of the invested capital in the Customized Credit Focused Platform is invested in the Platform's opportunistic credit strategies.

- (3) Gross IRR represents estimated, unaudited, annualized pre-tax returns based on the timing of cash inflows and outflows for each investment. It is calculated in the same manner as Net IRR, however, it does not reflect adjustments to cash flows related to incentive income, management fees and the applicable fund expenses. Gross IRR represents the estimated, unaudited, annualized pre-tax return based on the actual and/or projected timing of cash inflows from, and outflows to, investors for each investment (irrespective of any funding from a credit facility or other third-party financing source used by the Customized Credit Focused Platform). In certain cases, funding from a credit facility or other third party financing source was initially used by the Customized Credit Focused Platform to acquire an investment or pay certain expenses, which may have the effect of increasing the Gross IRR above that which would have been presented, had drawdowns from limited partners been initially used to acquire the investment or pay such expenses. Gross IRR includes the effect of investment hedges as determined by the Company. There can be no assurance that an appropriate hedge will be identified for each investment or that an appropriate hedge will be available for all investments.
- (4) Net IRR is the Gross IRR adjusted to reflect actual management fees, incentive income and expenses incurred by the Customized Credit Focused Platform.
- (5) Net invested capital multiple measures the current net asset value over the net invested capital, where net invested capital represents cumulative contributions less cumulative distributions. The Customized Credit Focused Platform has an active liquid investment program, a key element of which includes ramping up and ramping down depending on market conditions. Much of the capital has recently been deployed.

The table below presents AUM investment performance and other information for our closed-end opportunistic credit funds. Our closed-end opportunistic credit funds follow a European-style waterfall, whereby incentive income may be paid to us only after a fund investor receives distributions in excess of their total contributed capital and a preferential return, which is generally 6% to 8%. Incentive income related to these funds is generally equal to 20% of the cumulative realized profits in excess of the preferential return attributable to each investor over the life of the fund. Once the investment performance has exceeded the preferential return, we may receive a "catch-up" allocation, resulting in a potential recognition by us of a full 20% of the net profits attributable to investors in these funds. These funds have concluded their investment periods, and therefore we expect AUM for these funds to decrease as investments are sold and the related proceeds are distributed to the investors in these funds.

		Assets Under M Decen				31, 2021	2021				
		2021		2020		Total ommitments	То	otal Invested Capital <sup>(1)</sup>	Gross IRR <sup>(2)</sup>	Net IRR <sup>(3)</sup>	Gross MOIC <sup>(4)</sup>
Fund (Investment Period)	(dollars in thous					ds)					
Sculptor European Credit Opportunities Fund (2012-2015)	\$	_	\$	—	\$	459,600	\$	305,487	15.7 %	11.8 %	1.5x
Sculptor Structured Products Domestic Fund II (2011-2014)		_		15,602		326,850		326,850	19.2 %	15.1 %	2.1x
Sculptor Structured Products Offshore Fund II (2011-2014)				14,119		304,531		304,531	16.5 %	12.9 %	1.9x
Sculptor Structured Products Offshore Fund I (2010-2013)		_		4,417		155,098		155,098	23.7 %	18.9 %	2.1x
Sculptor Structured Products Domestic Fund I (2010-2013)		4,537		4,088		99,986		99,986	22.6 %	18.0 %	2.0x
Other funds		308,868		308,822		309,000		170,014	n/m	n/m	n/m
	\$	313,405	\$	347,048	\$	1,655,065	\$	1,361,966			

n/m not meaningful

(1) Represents funded capital commitments net of recallable distributions to investors.

(2) Gross IRR for our closed-end opportunistic credit funds represents the estimated, unaudited, annualized return based on the timing of cash inflows and outflows for the fund as of December 31, 2021, including the fair value of unrealized investments as of such date, together with any appreciation or

<sup>(2)</sup> Weighted Average Returns reflect the total profit & loss divided by the weighted average capital base, which represents net asset value plus net contributions (distributions) for the period.

depreciation from related hedging activity. Gross IRR does not include the effects of management fees or incentive income, which would reduce the return, and includes the reinvestment of all fund income.

- (3) Net IRR is calculated as described in footnote (2), but is reduced by all management fees, as well as paid incentive and accrued incentive income that will be payable upon the distribution of each fund's capital in accordance with the terms of the relevant fund. Accrued incentive income may be higher or lower at such time. The net IRR represents a composite rate of return for a fund and does not reflect the net IRR specific to any individual investor.
- (4) Gross Multiple on Invested Capital ("MOIC") for our closed-end opportunistic credit funds is calculated by dividing the sum of the net asset value of the fund, accrued incentive income, life-to-date incentive income and management fees paid and any non-recallable distributions made from the fund by the invested capital.

### Institutional Credit Strategies

Institutional Credit Strategies is our asset management platform that invests in performing credits, including leveraged loans, high-yield bonds, private credit/bespoke financing and investment grade credit via CLOs, aircraft securitization vehicles, CBOs, and other customized solutions for clients.

AUM for Institutional Credit Strategies are generally based on the amount of equity outstanding for CLOs and CBOs (during the warehouse period), the par value of the collateral assets and cash held for CLOs and CBOs (after the warehouse period), and adjusted portfolio appraisal values for the aircraft collateral within the securitization vehicles. However, AUM are reduced for any investments in these CLOs and securitization vehicles held by our other funds. Management fees for Institutional Credit Strategies generally range from 0.25% to 0.50% annually of AUM. For the fourth quarter of 2021, Institutional Credit Strategies had an average management fee rate of 0.42% gross of rebates on cross-investments from other funds we manage (0.29% net of such rebates). These average rates exclude the net impact of deferred subordinated management fees which were deferred in 2020 and fully recouped in 2021.

Incentive income from our CLOs and CBO is generally equal to 20% of the excess cash flows due to the holders of the subordinated notes issued by the CLOs and CBO and is generally subject to a 12% hurdle rate. Because of the hurdle rate and structure of our CLOs and CBO, we do not expect to earn a meaningful amount of incentive income from these entities, and therefore no return information is presented for these vehicles. We do not earn incentive income from our aircraft securitization vehicles.

	Most Recent Launch or		Assets Under Management as of December 31,						
	Refinancing Year	 Deal Size		2021		2020			
			(dolla	rs in thousands)					
Collateralized loan obligations	2017	\$ 1,658,282	\$	1,022,807	\$	1,041,257			
	2018	5,315,728		4,204,715		5,050,843			
	2019	653,250		—		605,530			
	2020	1,868,287		1,698,970		1,764,099			
	2021	8,174,069		7,150,793		5,907,873			
		17,669,616		14,077,285		14,369,602			
Aircraft securitization vehicles	2018	696,000		471,774		475,415			
	2019	1,128,000		339,981		382,764			
	2020	472,732		168,788		181,105			
	2021	821,529		641,778		_			
		3,118,261		1,622,321		1,039,284			
Collateralized bond obligation	2021	367,050		285,845		274,418			
Other funds	n/a	n/a		66,955		14,523			
		\$ 21,154,927	\$	16,052,406	\$	15,697,827			

AUM in Institutional Credit Strategies totaled \$16.1 billion as of December 31, 2021, increasing \$354.6 million, or 2%, year-over-year. The year-overyear increase in AUM in Institutional Credit Strategies was driven primarily by the launches of six CLOs and a non-fee paying aircraft securitization vehicle, partially offset by the redemption and amortization of certain of our CLOs, as a result of natural life-cycle events, and decreases driven by foreign currency translation adjustments and changes in underlying collateral value. Due to fee compression, our recent CLO launches have been at rates below our historical averages. Further in 2021, we priced twelve refinancing transactions in our existing CLOs extending the maturity of these transactions, but often at lower average net fees. Additionally, we refinanced our existing CBO in 2021. Refinancing CLOs and CBOs produces increased returns for subordinated note holders.

### **Real Estate Funds**

Our real estate funds generally make investments in commercial and residential real estate, including real property, multi-property portfolios, real estate-related joint ventures, real estate operating companies and other real estate-related assets.

AUM for our real estate funds are generally based on the amount of capital committed by our fund investors during the investment period and the amount of actual capital invested for periods following the investment period. AUM are reduced for unfunded commitments by our executive managing directors that will be funded through transfers from other funds. AUM for the special purpose acquisition company sponsored by us includes the proceeds raised in the initial public offering that are currently held in a trust for use in a business combination. Management fees for our real estate funds, exclusive of co-investment vehicles, generally range from 0.75% to 1.50% annually of AUM, however, management fees for Sculptor Real Estate Credit Fund I are based on invested capital both during and after the investment period. For the fourth quarter of 2021, our real estate funds, inclusive of co-investment vehicles, had an average management fee rate of 0.79%.

The tables below present AUM, investment performance and other information for our real estate funds. The amounts included within "co-investment and other funds" below mainly relate to co-investment vehicles. Our real estate funds generally follow an American-style waterfall, whereby incentive income may be paid to us after a fund investment is realized if a fund investor receives distributions in excess of the capital contributed for such investment, as well as a preferential return on such investment, which is generally 6% to 10%. Upon each subsequent realization, incentive income, which is generally 20% of realized profits, is recalculated based on the cumulative realized profits in excess of the preferential return attributable to each investor over the life of the fund. Once the investment performance has exceeded the preferential rate, we may receive a "catch-up" allocation, resulting in a potential recognition by us of a full 20% of the realized net profits attributable to investors in these funds.

We recognize incentive income on our real estate funds related to certain tax distributions on realizations at the fund level. Realizations at the fund level give rise to tax liabilities for our investors. Funds distribute capital back to investors to cover these tax liabilities and this in turn drives the recognition of tax distribution-related incentive income. In addition, incentive income is recognized as investments are sold and related distributions are made to investors. Due to the recalculation of cumulative realized profits upon each realization, the fund may clawback incentive income previously paid to us. As a result, we record incentive income paid to us by the real estate funds as unearned revenue in our consolidated balance sheets until the criteria for revenue recognition has been met.

For additional information on incentive income accrued at fund level for our real estate, as well as other funds, see "-Longer-Term AUM and Accrued Unrecognized Incentive Income" included in this annual report.

For funds that have concluded their investment periods, we expect AUM to decrease as investments are sold and the related proceeds are distributed to the investors in these funds.

	 Assets Under Manager	nent as	of December 31,
	2021		2020
Fund (Investment Period)	(dollars in	thousa	ands)
Sculptor Real Estate Fund I (2005-2010)	\$ —	\$	_
Sculptor Real Estate Fund II (2011-2014)	\$ 24,676	\$	42,040
Sculptor Real Estate Fund III (2014-2019)	308,970		459,650
Sculptor Real Estate Fund IV (2019-2023)	2,593,402		2,593,339
Sculptor Real Estate Credit Fund I (2015-2020)	368,442		370,276
Co-investment and other funds	1,249,372		843,343
	\$ 4,544,862	\$	4,308,648



					Ince	ptio	n to Date as of	Decemb	er 31, 20	)21							
				Tot	al Investmer	nts				Realized/Partially Realized Investments <sup>(1)</sup>							
	С	Total ommitments	 Invested Capital <sup>(2)</sup>	 Total Value <sup>(3)</sup>	Gross IRR <sup>(4)</sup>		Net IRR <sup>(5)</sup>	Gro MOI			Invested Capital		Total Value	Gross IRR <sup>(4)</sup>	Gross MOIC <sup>(6)</sup>		
Fund					(dollars in	ı tho	ousands)										
Sculptor Real Estate Fund I	\$	408,081	\$ 386,298	\$ 847,612	25.5	%	16.1 %		2.2x	\$	386,298	\$	847,612	25.5 %	2.2x		
Sculptor Real Estate Fund II		839,508	762,588	1,600,286	32.9	%	21.7 %		2.1x		762,588		1,600,286	32.9 %	2.1x		
Sculptor Real Estate Fund III		1,500,000	1,101,784	1,924,682	28.0	%	18.6 %		1.7x		920,933		1,695,049	32.2 %	1.8x		
Sculptor Real Estate Fund IV(7)		2,596,024	488,889	672,868	n/	m	n/m		n/m		161,730		269,030	n/m	n/m		
Sculptor Real Estate Credit Fund I		736,225	641,167	795,264	18.6	%	13.5 %		1.2x		274,660		368,744	21.0 %	1.3x		
Co-investment and other funds		1,335,260	1,031,851	1,334,242	n/i	m	n/m		n/m		188,415		343,602	n/m	n/m		
	\$	7,415,098	\$ 4,412,577	\$ 7,174,954						\$	2,694,624	\$	5,124,323				

	Unrea	ized Inv	estments as of Decemb	er 31, 2021			
	Invested Capita	l	Total Value	Gross MOIC <sup>(6)</sup>			
Fund	(dolla:	(dollars in thousands)					
Sculptor Real Estate Fund I	\$	- \$	_	_			
Sculptor Real Estate Fund II			_	_			
Sculptor Real Estate Fund III	180,8	51	229,633	1.3x			
Sculptor Real Estate Fund IV <sup>(7)</sup>	327,1	59	403,838	n/m			
Sculptor Real Estate Credit Fund I	366,5	)7	426,520	1.2x			
Co-investment and other funds	843,4	36	990,640	n/m			
	\$ 1,717,9	53 \$	2,050,631				

n/m not meaningful

- (3) Total value represents the sum of realized distributions and the fair value of unrealized and partially realized investments as of December 31, 2021. Total value will be impacted (either positively or negatively) by future economic and other factors. Accordingly, the total value ultimately realized will likely be higher or lower than the amounts presented as of December 31, 2021.
- (4) Gross IRR for our real estate funds represents the estimated, unaudited, annualized return based on the timing of cash inflows and outflows for the aggregated investments as of December 31, 2021, including the fair value of unrealized and partially realized investments as of such date, together with any unrealized appreciation or depreciation from related hedging activity. Gross IRR is not adjusted for estimated management fees, incentive income or other fees or expenses to be paid by the fund, which would reduce the return.
- (5) Net IRR is calculated as described in footnote (4), but is reduced by management fees and other fund-level fees and expenses not adjusted for in the calculation of gross IRR. Net IRR is further reduced by paid incentive and accrued incentive income that will be payable upon the distribution of each fund's capital in accordance with the terms of the relevant fund. Accrued incentive income may be higher or lower at such time. The net IRR represents a composite rate of return for a fund and does not reflect the net IRR specific to any individual investor.

(6) Gross MOIC for our real estate funds is calculated by dividing the value of a fund's investments by the invested capital, prior to adjustments for incentive income, management fees or other expenses to be paid by the fund.

(7) This fund has invested less than half of its committed capital; therefore, IRR and MOIC information is not presented, as it is not meaningful.

AUM in our real estate funds totaled \$4.5 billion as of December 31, 2021, increasing \$236.2 million, or 5%, year-over-year due to net inflows of \$708.3 million, primarily due to the launches of several Sculptor Real Estate Fund IV co-investment vehicles, the launch of our SPAC, as well as additional capital called into Sculptor Real Estate Credit Fund I. The SPAC is non-fee paying AUM; our AUM will be reduced once and if the SPAC undergoes a business combination or in the event of its liquidation. This was partially offset by \$470.6 million of distributions and other reductions, primarily related to Sculptor Real Estate Fund III and Sculptor Real Estate Credit Fund I, as both of these funds are harvesting investments and making distributions. Our real estate funds continue to deploy capital and generate strong returns with an 18.6% annualized net return in Sculptor Real Estate Fund III and 13.5% annualized net return in Sculptor Real Estate Fund I.

<sup>(1)</sup> An investment is considered partially realized when the total amount of proceeds received, including dividends, interest or other distributions of income and return of capital, represents at least 50% of invested capital.

<sup>(2)</sup> Invested capital represents total aggregate contributions made for investments by the fund.

The performance information presented in this "Fund Performance Information" section is not indicative of the performance of our Class A Shares and is not necessarily indicative of the future results of any particular fund, including the accrued unrecognized amounts of incentive income. An investment in our Class A Shares is not an investment in any of our funds. There can be no assurance that any of our existing or future funds will achieve similar results. The timing and amount of incentive income generated from our funds are inherently uncertain. Incentive income is a function of investment performance and realizations of investments, which vary period-to-period based on market conditions and other factors. We cannot predict when, or if, any realization of investments will occur. Incentive income recognized for any particular period is not a reliable indicator of incentive income that may be earned in subsequent periods.

## Longer-Term AUM and Accrued But Unrecognized Incentive Income ("ABURI")

As of December 31, 2021, approximately 68% of our AUM were subject to initial commitment periods of three years or longer, excluding AUM that had initial commitment periods of three years or longer and subsequently moved to shorter commitment periods at the end of their initial commitment period. The table below presents the amount of these AUM.

	De	ecember 31, 2021	D	ecember 31, 2020
		ls)		
Multi-strategy funds	\$	458,242	\$	463,681
Credit				
Opportunistic credit funds		4,773,980		4,250,444
Institutional Credit Strategies		16,038,071		15,683,304
Real estate funds		4,544,862		4,308,648
	\$	25,815,155	\$	24,706,077

Incentive income on these assets, if any, is based on the cumulative investment performance generated over this commitment period. These amounts may ultimately not be recognized as revenue by us in the event of future losses in the respective funds. See "—Understanding Our Results—Revenues—Incentive Income" for additional information.

The table below presents the changes in the amount of incentive income accrued at the fund level but that has not yet been recognized in our revenues (ABURI) during the year ended December 31, 2021:

	Recognized Incentive							
	December 31, 2020		Income		Performance		Dec	ember 31, 2021
				(dollars in	thous	ands)		
Multi-strategy funds	\$	14,932	\$	(15,608)	\$	5,922	\$	5,246
Credit								
Opportunistic credit funds		14,925		(44,083)		127,832		98,674
Real estate funds		98,371		(40,205)		64,774		122,940
	\$	128,228	\$	(99,896)	\$	198,528	\$	226,860

Incentive income, if any, on our longer-term AUM is based on the cumulative investment performance generated over the respective commitment period. As of December 31, 2021, our ABURI was \$226.9 million, up \$98.6 million since the end of 2020. In 2021, \$198.5 million of ABURI was generated driven by strong performance in our opportunistic credit funds primarily from certain open ended credit funds, which will largely not crystallize until after a multi-year period and last crystallized in 2020, and from Real Estate Fund III and IV, which are not expected to crystallize until closer to the end of their respective fund life. We recognized \$99.8 million of incentive income from longer-term AUM in 2021, primarily from tax distributions from our Customized Credit Focused Platform and several of our real estate funds, which reduced our ABURI balance

Our ABURI from longer-term AUM generally comprise the following:

- *Multi-strategy funds*. Multi-strategy ABURI is derived from clients in the three-year liquidity tranche, where incentive income other than tax distributions will be recognized at the end of each client's three-year period.
- Opportunistic credit funds. Opportunistic credit funds ABURI is derived from three sources:

- Clients in the three-year and four-year liquidity tranches of an open-end opportunistic credit fund, where incentive income other than tax distributions will be recognized at the end of each client's three-year or four-year period
- Long dated closed-end opportunistic credit funds, where incentive income other than tax distributions will be recognized during each fund's harvest period after invested capital and a preferred return has been distributed to the clients
- The Customized Credit Focused Platform, where incentive income other than tax distributions is recognized at the end of a multi-year term; previously crystallized on December 31, 2020
- *Real estate funds.* Real Estate ABURI is derived from long-dated real estate funds, where incentive income other than tax distributions will start to be recognized following the completion of each fund's investment period as investments are realized and after invested capital and a preferred return has been distributed to the clients.

Certain ABURI amounts presented above will generally have compensation expense (on an Economic Income Basis) that will reduce the amount ultimately realized on a net basis. Compensation expense relating to ABURI from our real estate funds is generally recognized at the same time the related incentive income revenue is recognized. Compensation expense relating to ABURI generated from our multi-strategy funds and opportunistic credit funds is generally recognized in the fourth quarter of the year the underlying fund performance is generated which may not occur at the same time that the related revenues are generated.

## **Understanding Our Results**

#### Revenues

Our operations historically have been financed primarily by cash flows generated by our business. Our principal sources of revenues are management fees and incentive income. For any given period, our revenues are influenced by the amount of our AUM, the investment performance of our funds and the timing of when we recognize incentive income for certain AUM as discussed below.

The ability of investors to contribute capital to and redeem capital from our funds causes our AUM to fluctuate from period to period. Fluctuations in AUM also result from our funds' investment performance. Both of these factors directly impact the revenues we earn from management fees and incentive income. For example, a \$1.0 billion increase or decrease in AUM subject to a 1% management fee would generally increase or decrease annual management fees by \$10.0 million. If profits, net of management fees, attributable to a fee-paying fund investor were \$10.0 million in a given year, we generally would earn incentive income equal to \$2.0 million, assuming a 20% incentive income rate, a one-year commitment period, no hurdle rate and no high-water marks from prior years.

For any given quarter, our revenues are influenced by the combination of AUM and the investment performance of our funds. For example, incentive income for the majority of our multi-strategy AUM is recognized in the fourth quarter each year, based on full year investment performance.

*Management Fees.* Management fees are generally calculated and paid to us on a quarterly basis in advance, based on the amount of AUM at the beginning of the quarter. Management fees are prorated for capital inflows and redemptions during the quarter. Accordingly, changes in our management fee revenues from quarter to quarter are driven by changes in the quarterly opening balances of AUM, the relative magnitude and timing of inflows and redemptions during the respective quarter, the impact of differing management fee rates charged on those inflows and redemptions, as well as the impact of the deferral of subordinated management fees from certain CLOs. See "—Weighted-Average AUM and Average Management Fee Rates" for information on our average management fee rate and Note 12 to our consolidated financial statements in this annual report for additional information regarding management fees.

*Incentive Income.* We earn incentive income based on the cumulative performance of our funds over a commitment period. We recognize incentive income when such amounts are probable of not significantly reversing. See Note 12 to our consolidated financial statements in this annual report for additional information regarding incentive income.

Other Revenues. Other revenues consist primarily of interest income on investments in CLOs, cash equivalents and long-term U.S. government obligations, as well as subrental income. Interest income is recognized on an effective yield basis. Subrental income is recognized on a straight-line basis over the lease term.

Income of Consolidated Entities. Revenues recorded as income of consolidated entities consist primarily of fee and other income.

### Expenses

*Compensation and Benefits.* Compensation and benefits consist of salaries, employee benefits, payroll taxes, and discretionary and guaranteed cash bonus expenses. We generally recognize compensation and benefits expenses over the related service period. Due to multi-year crystallizations in our credit and real estate funds, we may recognize discretionary bonus expense as incentive is generated at the fund level but before the Company recognizes the related incentive income. For additional information on incentive income recognized at fund level but not yet recognized by us see "—Longer-Term AUM and Accrued Unrecognized Incentive Income" included in this annual report for additional information. We generally pay our bonuses in January of the year following the year in which bonuses were accrued.

On an annual basis, compensation and benefits comprise a significant portion of total expenses, with discretionary cash bonuses generally comprising a significant portion of total compensation and benefits. We accrue minimum annual discretionary cash bonuses on a straight-line basis during the year. The total amount of discretionary cash bonuses ultimately recognized for the full year, which is determined in the fourth quarter of each year, could differ materially from the minimum amount accrued, as the total discretionary cash bonus is dependent upon a variety of factors, including fund performance for the year.

Compensation and benefits also include equity-based compensation expense, which is primarily in the form of RSUs granted to our independent board members, employees and executive managing directors, as well as RSAs, PSUs and Partner Equity Units granted to executive managing directors.

We also have profit-sharing arrangements whereby certain employees or executive managing directors are entitled to a share of incentive income that we earn primarily from our real estate funds. This incentive income is typically paid to us and then we pay a portion to the profit-sharing participant as investments held by these funds are realized. To the extent that the payments to the employees or executive managing directors are probable and reasonably estimable, we accrue these payments as compensation expense for GAAP purposes, which may occur prior to the recognition of the related incentive income.

Deferred cash interests ("DCIs") are also granted to certain employees and executive managing directors as a form of compensation. DCIs reflect notional fund investments made by us on behalf of an employee or executive managing director. DCIs generally vest over a three-year period, subject to an employee's or executive managing director's continued service. Upon vesting, we pay the employee or executive managing director an amount in cash equal to the notional investment represented by the DCIs, as adjusted for notional fund performance. Except as otherwise provided in the relevant DCI plan or in an award agreement, in the event of a termination of the employee's or executive managing director's service, any portion of the DCIs that is unvested as of the date of termination will be forfeited.

Sculptor's compensation structure is designed to align the interests of our executive managing directors and employees with those of investors in our funds and our Class A Shareholders. Our compensation structure focuses on both individual and firm-wide performance through bonus compensation in a combination of equity and deferred cash interests that vest over time.

Interest Expense. Amounts included within interest expense relate primarily to indebtedness outstanding.

*General, Administrative and Other.* General, administrative and other expenses are comprised of professional services, occupancy and equipment, information processing and communications, recurring placement and related service fees, business

80

development, insurance, impairment of right-of-use lease assets, foreign currency transaction gains and losses, and other miscellaneous expenses. Legal settlements and provisions are also included within general, administrative and other.

*Expenses of Consolidated Entities*. Expenses recorded as expenses of consolidated entities consist of general, administrative and other miscellaneous expenses.

### Other (Loss) Income

Changes in Fair Value of Warrant Liabilities. Changes in fair value of warrant liabilities represent gains (losses) from changes in fair value of warrants.

**Changes in Tax Receivable Agreement Liability.** Changes in tax receivable agreement liability consists of changes in our estimate of the future payments related to the tax receivable agreement that result from changes in future income tax savings due to changes in tax rates. See Note 18 to our consolidated financial statements included in this report for additional information.

*Net Losses on Retirement of Debt.* Net losses on retirement of debt consist of net losses realized upon the retirement of any indebtedness outstanding, and include the write-off of unamortized debt discounts and issuance costs, as well as other fees incurred in connection with the retirement of debt.

*Net Gains on Investments.* Net gains on investments primarily consist of realized and unrealized net gains and losses on investments in U.S. government obligations and investments in our funds, including CLOs and other funds we manage.

Net (Losses) Gains of Consolidated Entities. Net (losses) gains of consolidated entities primarily consist of changes in the fair value of warrant liabilities related to our consolidated SPAC.

### **Income Taxes**

Income taxes consist of our provision for federal, state and local income taxes in the U.S. and foreign income taxes, including provisions for deferred income taxes resulting from temporary differences between the tax and GAAP bases. The computation of the provision requires certain estimates and significant judgment, including, but not limited to, the expected taxable income for the year, projections of the proportion of income tax assets existing as of the end of the period.

The Sculptor Operating Partnerships are partnerships for U.S. federal income tax purposes. The Registrant was a partnership for U.S. federal income tax purposes until the Corporate Classification Change on April 1, 2019. Prior to the Corporate Classification Change, only a portion of the income we earned was subject to corporate-level income taxes in the U.S. and foreign jurisdictions. Following the Corporate Classification Change, generally all of the income allocated to the Registrant from the Sculptor Operating Group will be subject to corporate-level income taxes in the U.S. See Note 14 for additional information regarding significant items impacting our income tax provision and effective tax rate.

### Net Loss Attributable to Noncontrolling Interests

Noncontrolling interests represent ownership interests in our subsidiaries held by parties other than us and are primarily made up of Group A Units. Increases or decreases in net (loss) income attributable to the Group A Units are driven by the earnings of the Sculptor Operating Group. See Note 4 for additional information regarding our ownership interest in the Sculptor Operating Group.

In 2021, we consolidated our SPAC, wherein investors are able to redeem Class A shares issued by the SPAC. Allocations of earnings to these shares are reflected within net income (loss) attributable to redeemable noncontrolling interests in the consolidated statements of operations. Increases or decreases in the net income (loss) attributable to SPAC investors' interests in the SPAC is driven primarily by interest income generated on cash and cash equivalents, changes in fair value of warrant liabilities of the SPAC and various expenses related to legal costs, business development and insurance. Additionally, the accretion

of the redeemable noncontrolling interests to redemption value is recorded within change in redemption value of redeemable noncontrolling interests and Preferred Units in the consolidated statements of operations.

## **Results of Operations**

## Year Ended December 31, 2021 Compared to Year Ended December 31, 2020

### Net (Loss) Income Attributable to Class A Shareholders

	 Year Ended Decemb	er 31,	Cha	nge
	2021 2020		\$	%
	(dolla	ars in thousands)		
Net (Loss) Income Attributable to Class A Shareholders	\$ (8,605) \$	170,682 \$	(179,287)	(105)%

Refer below for the discussion of the contributing factors to changes in Net (Loss) Income Attributable to Class A Shareholders from the prior year.

### Revenues

		Year Ended December 31,				Change		
	2021		2020		\$		%	
			(dollar	s in thousands)				
Management fees	\$	301,945	\$	270,753	\$	31,192	12 %	
Incentive income		312,432		616,959		(304,527)	(49)%	
Other revenues		7,351		9,218		(1,867)	(20)%	
Income of consolidated entities		4,340		90		4,250	n/m	
Total Revenues	\$	626,068	\$	897,020	\$	(270,952)	(30)%	

Total revenues in 2021 were \$626.1 million, decreasing \$271.0 million, primarily due to the following:

- A \$31.2 million increase in management fees, primarily due to the following:
  - Multi-strategy funds. A \$24.0 million increase in multi-strategy funds due to higher average AUM.
  - *Opportunistic credit funds.* A \$5.6 million increase in opportunistic credit funds due to higher average AUM in the Sculptor Credit Opportunities Master Fund, as well as higher average fee-paying AUM in the Customized Credit Focused Platform.
  - Institutional Credit Strategies. A \$4.4 million increase in Institutional Credit Strategies due to the full recovery of \$5.6 million of previously
    deferred subordinated management fees in 2021, as well as the launches of additional CLOs in 2021. These increases were partially offset by
    decreases driven by: (i) the redemptions of certain of our CLOs during 2021 and new issuances at lower rates; (ii) a reduction in AUM in
    certain of our CLOs due to distributions; and (iii) a decrease in the portfolio appraisal value for certain of our aircraft securitization vehicles.
  - *Real Estate Funds.* A \$2.8 million decrease in real estate funds due to lower management fees from both Real Estate Fund III and Real Estate Fund II, and related co-investment vehicles, due to lower average AUM as realizations decreased overall fund size.



See "-AUM and Fund Performance-Weighted-Average AUM and Average Management Fee Rates" above for information regarding our average management fee rates.

A \$304.5 million decrease in incentive income, primarily due to the following:

Evnonsos

- *Multi-strategy funds*. A \$199.6 million decrease in incentive income from our multi-strategy funds, which was driven by Sculptor Master Fund which generated a gross return of 7.8% in the current year, as compared to strong performance by the fund in the prior year, with a 26.4% gross return.
- *Opportunistic credit funds*. A \$124.7 million decrease in incentive income from our opportunistic credit funds, despite strong fund performance in the current year, primarily due to crystallizations in the prior year from certain open ended credit funds as their incentive crystallizes on a multi-year basis. This outsized crystallization event in 2020 drove a \$147.2 million decrease in incentive year-over-year. The decrease was partially offset by a \$35.0 million increase in incentive from Sculptor Credit Opportunities Master Fund which generated a gross return of 22.2% in 2021, as compared to a gross return of 1.1% in 2020.
- *Real estate funds.* A \$20.6 million increase in incentive income from our real estate funds due to a \$19.0 million increase in tax distributions taken to cover tax liabilities on accrued unrecognized incentive income, which represents incentive income at fund level not recognized by us yet, primarily from Real Estate Fund IV, Real Estate Fund III, and Sculptor Real Estate Credit Fund I and a \$1.7 million increase in realizations, primarily from Sculptor Real Estate Fund II, as the fund is realizing investments during its wind-down.
- A \$1.9 million decrease in other revenues driven by a decrease in interest income due to lower interest rates.
- A \$4.3 million increase in income of consolidated entities due to increase in other fee income of our consolidated entities compared to the prior year period.

Expenses								
		Year Ended December 31,				Change		
	2021		2020		\$		%	
			(dollars	s in thousands)				
Compensation and benefits	\$	411,463	\$	409,228	\$	2,235	1 %	
Interest expense		15,586		21,100		(5,514)	(26)%	
General, administrative and other		121,210		232,187		(110,977)	(48)%	
Expenses of consolidated entities		2,823		53		2,770	n/m	
Total Expenses	\$	551,082	\$	662,568	\$	(111,486)	(17)%	

Total expenses in 2021 were \$551.1 million, decreasing \$111.5 million, primarily due to the following:

- A \$111.0 million decrease in general, administrative and other expenses primarily driven by: (i) \$119.4 million of legal provision accruals in the prior year; (ii) a \$5.1 million decrease in professional services expenses, driven by lower legal and accounting fees, in part due to higher legal fees incurred in 2020 as a result of legal settlements; and (iii) reductions across various other operating expense categories.
- A \$5.5 million decrease in interest expense, primarily due to lower average outstanding debt balance as we repaid \$224.4 million under the 2020 Term Loan and \$19.9 million under a CLO Investment Loan in 2021.
- A \$2.2 million increase in compensation and benefits expenses driven by various offsetting items, including a \$25.9 million increase in bonus expense due to factors outlined below:

- Strong 2021 fund performance in opportunistic credit resulted in higher bonus expense. This performance resulted in an increase in ABURI which will not be recognized as incentive income in the current year, but will have associated bonus expense. This ABURI could crystallize into incentive income in future periods without the associated bonus expense, which would shift attributable earnings into future periods.
- Further, our 2021 bonus increased from the prior year, primarily driven by a new senior management compensation arrangement. The increase was partially offset by decreases in certain other performance related bonuses.

Note that as our discretionary cash bonuses are generally determined based on fund performance in a given year, there may be differences in the timing of when bonuses are accrued and when the corresponding incentive income is recognized, particularly for performance generated on our longer-term AUM and AUM that have annual incentive income crystallization dates other than at year-end. In the fourth quarter we recognize discretionary bonuses, which are largely based on current year fund performance regardless of the year in which incentive income is recognized. It is best to look at our compensation ratio on incentive income over a multi-year period given the difference in timing of these line items.

- The increase in bonus expense was partially offset by a \$17.4 million decrease in equity-based compensation expense primarily due to: (i) a \$13.4 million decrease in amounts related to Group E Units, as the remaining units are being amortized on an accelerated basis (i.e., each tranche is being amortized over its respective service period), resulting in decreasing expenses in each subsequent vesting year on these awards; and (ii) an \$8.2 million decrease in amounts related to Group P Units as a result of the related service period ending during 2020. These decreases were partially offset by a \$6.2 million increase in RSU amortization primarily due to acceleration of the compensation cost as a result of separation-related compensation for a departing executive. In addition, salaries and benefits decreased by \$6.3 million, as our worldwide headcount decreased to 337 as of December 31, 2021, from 351 as of December 31, 2020.
- A \$2.8 million increase in expense of consolidated entities due to an increase in general, administrative and other expenses of the consolidated entities from the prior year period.

	 Year Ended December 31,			Ch	ange
	2021		2020	\$	%
		(dollars i	n thousands)		
Changes in fair value of warrant liabilities	\$ (27,460)	\$	(7,548)	\$ (19,912)	n/m
Changes in tax receivable agreement liability	(9,238)		(2,554)	(6,684)	262 %
Net losses on retirement of debt	(30,198)		(5,011)	(25,187)	n/m
Net gains on investments	11,537		10,611	926	9 %
Net losses of consolidated entities	(481)			(481)	n/m
Total Other (Loss) Income	\$ (55,840)	\$	(4,502)	\$ (51,338)	n/m

Total other loss in 2021 was \$55.8 million, increasing \$51.3 million, which resulted from the following:

0.1

• *Changes in fair value of warrant liabilities.* The amounts in 2021 and 2020 are the result of an increase in the fair value of warrants to purchase our Class A Shares that were issued in connection with the 2020 Credit Agreement. The change was primarily due to the increase in our Class A Share price, an adjustment to the exercise price due to dividends, and the change in risk-free rate from the issuance date of the warrants to December 31, 2021. See Note 5 to our consolidated financial statements included in this report for additional details on warrants valuation inputs.

• *Changes in tax receivable agreement liability.* The amounts in 2021 and 2020 are both a result of changes in projected future tax rates impacting the anticipated liability under the tax receivable agreement.

• *Net losses on retirement of debt.* The amount in 2021 was primarily related to the \$224.4 million prepayment of amounts outstanding under the 2020 Term Loan and a \$19.9 million repayment of a CLO Investment Loan, while the amount in 2020 was primarily related to the \$200.0 million and \$45.0 million full repayments of amounts outstanding under the Debt Securities and 2018 Term Loan, respectively. The related losses on retirement of debt were comprised of unamortized discounts and deferred financing costs that were proportionately written-off in connection with these repayments.

• Net gains on investments. The amounts in 2021 and 2020 both represent investment income on our equity method investments. In 2021, risk retention investments in CLOs and U.S. government obligations both generated income, compared to losses in the prior year. Investment income increased by \$926 thousand, primarily due to higher gains from risk retention investments in CLOs and U.S. government obligations, partially offset by lower gains on our equity method investments, primarily due to lower gains from our multi-strategy fund investments.

### Income Taxes

	Year Ended	December 31,	C	hange
	2021	2020	\$	%
		(dollars in thousands)		
Income taxes	\$ 13,705	\$ 75,272	\$ (61,567)	(82)%

Income tax expense decreased by \$61.6 million. Income tax expense was lower primarily due the decrease in profitability in the current year and benefits recognized from state rate changes on deferred taxes.

## Net Loss attributable to noncontrolling interests

The following table presents the components of the net loss attributable to noncontrolling interests:

	Year Ended December 31,			Change		
	 2021		2020		\$	%
		(da	ollars in thousands)			
Group A Units	\$ (14,299)	\$	(23,259)	\$	8,960	(39)%
Other	2,983		303		2,680	n/m
Total	\$ (11,316)	\$	(22,956)	\$	11,640	(51)%
Redeemable noncontrolling interests	\$ 562	\$	—	\$	(562)	n/m

Net loss attributable to noncontrolling interests in 2021 was \$11.3 million, decreasing by \$11.6 million. During the Distribution Holiday, net income earned by any Sculptor Operating Partnership is allocated 100% to Sculptor Capital Management, Inc., while losses are allocated on a pro rata basis among the Group A Units (noncontrolling interests) and Sculptor Capital Management, Inc. as described in Note 4.

In 2021, Sculptor Capital LP, which earns most of our management fees and incurs most of our operating expenses, generated a smaller loss than in the prior year period, as operating expenses were lower and management fees were higher in 2021 compared to 2020. Sculptor Capital Advisors II LP, along with Sculptor Capital Advisors LP, earn most of our incentive income. In 2021, Sculptor Capital Advisors LP generated losses that were allocated on a pro rata basis among the Group A Units (noncontrolling interests) and Sculptor Capital Management, Inc. In 2021, Sculptor Capital Advisors II LP generated net income, and therefore we allocated 100% of its income to Sculptor Capital Management, Inc. Income attributable to redeemable noncontrolling interests relates to entities we consolidated in 2021.

# Change in Redemption Value of Redeemable Noncontrolling Interests and Preferred Units

The following table presents the change in redemption value of redeemable noncontrolling interests and Preferred Units:

	Year Ended	December 31,	Ch	ange
	2021	2020	\$	%
		(dollars in thousands)		
Change in redemption value of redeemable noncontrolling interests and Preferred Units	\$ (25,924)	\$ (6,952)	\$ (18,972)	273 %

The change in redemption value of redeemable noncontrolling interests in 2021 was a loss of \$25.9 million, increasing by \$19.0 million from prior year. The amount in 2021 represents the accretion to redemption value of the Class A Shares related to our consolidated SPAC, while the amount in 2020 relates to adjustments to the redemption value of the Preferred Units, which were redeemed in full in the fourth quarter of 2020.

For the discussion of results of operations for the year ended December 31, 2020 compared to year ended December 31, 2019, please see "Item 7. Management's Discussion and Analysis of Financial Condition and Results of Operations—December 31, 2020 Compared to December 31, 2019" in our annual report on Form 10-K for the year ended December 31, 2020, dated February 23, 2021 and filed with the SEC.

# **Economic Income Analysis**

In addition to analyzing our results on a GAAP basis, management also reviews our results on an "Economic Income" basis. Economic Income excludes the adjustments described below that are required for presentation of our results on a GAAP basis, but that management does not consider when evaluating operating performance in any given period. Management uses Economic Income as the basis on which it evaluates our financial performance and makes resource allocation and other operating decisions. Management considers it important that investors review the same operating information that it uses.

Economic Income is a measure of pre-tax operating performance that excludes the following from our results on a GAAP basis:

- Income allocations to our executive managing directors on their direct interests in the Sculptor Operating Group. Management reviews operating performance at the Sculptor Operating Group level, where our operations are performed, prior to making any income allocations.
- Equity-based compensation expenses, net of cash settled RSUs, depreciation and amortization expenses, changes in fair value of warrant liabilities, changes in the tax receivable agreement liability, net losses on retirement of debt, gains and losses on fixed assets, and gains and losses on investments in funds as management does not consider these items to be reflective of operating performance. The fair value of RSUs that are settled in cash to employees or executive managing directors, where the number of RSUs to be settled in cash is not certain at the time of the grant, is included as an expense at the time of settlement. Where the number of RSUs to be settled in cash is certain on the grant date, the expense is recognized during the performance period to which the award relates. Further, impairment of right-of-use lease assets is excluded from Economic Income at the time the impairment is recognized for GAAP and the impact is then amortized over the lease term for Economic Income. Additionally, rent expense is offset by subrental income as management evaluates rent expenses on a net basis.
- Amounts related to non-cash interest expense accretion on debt. The 2020 Term Loan and the Debt Securities were each recognized at a significant
  discount, as proceeds from each borrowing were allocated to warrant liabilities and the 2019 Preferred Units, respectively, resulting in non-cash
  accretion to par over time through interest expense for GAAP. Management excludes these non-cash expenses from Economic Income, as it does not
  consider them to be reflective of our economic borrowing costs.

86

 Amounts related to the consolidated entities, including the related eliminations of management fees and incentive income, as management reviews the total amount of management fees and incentive income earned in relation to total AUM and fund performance.

In addition, expenses related to incentive income profit-sharing arrangements are generally recognized at the same time the related incentive income revenue is recognized, as management reviews the total compensation expense related to these arrangements in relation to any incentive income earned by the relevant fund. Further, deferred cash compensation is expensed in in the performance period for Economic Income, rather than over the service period for GAAP.

As a result of the adjustments described above, as well as an adjustment to present management fees net of recurring placement and related service fees (rather than considering these fees an expense), management fees, incentive income, other revenues, compensation and benefits, interest expense, general, administrative and other expenses and net income (loss) attributable to noncontrolling interests as presented on an Economic Income basis are also non-GAAP measures.

For reconciliations of our non-GAAP measures to the respective GAAP measures, please see "-Economic Income Reconciliations" at the end of this MD&A.

Our non-GAAP financial measures should not be considered alternatives to our GAAP net income allocated to Class A Shareholders or cash flow from operations, or as indicative of liquidity or the cash available to fund operations. Our non-GAAP measures may not be comparable to similarly titled measures used by other companies.

# Year Ended December 31, 2021 Compared to Year Ended December 31, 2020

# Economic Income (Non-GAAP)

	Year Ended	December 31,	Ch	ange
	2021 2020		\$	%
		(dollars in thousands)		
Economic Income	\$ 119,371	\$ 306,111	\$ (186,740)	(61)%

Refer below for the discussion of the contributing factors to changes in Economic Income from the prior year.

## Economic Income Revenues (Non-GAAP)

	Year Endec	December 31,	Change		
	2021	2020	\$	%	
		(dollars in thousands)			
Economic Income Basis					
Management fees	\$ 280,473	\$ 250,033	\$ 30,440	12 %	
Incentive income	314,168	616,995	(302,827)	(49)%	
Other revenues	6,396	9,218	(2,822)	(31)%	
Total Economic Income Revenues	\$ 601,037	\$ 876,246	\$ (275,209)	(31)%	

Economic Income revenues in 2021 were \$601.0 million, decreasing \$275.2 million, primarily due to the following:

- A \$30.4 million increase in management fees, driven primarily by the following:
  - Multi-strategy funds. A \$20.4 million increase due to higher average AUM.

- *Opportunistic credit funds.* A \$5.6 million increase due to higher average AUM in the Sculptor Credit Opportunities Master Fund, as well as higher average fee-paying AUM in the Customized Credit Focused Platform.
- Institutional Credit Strategies. A \$4.8 million increase due to the full recovery of \$5.6 million of previously deferred subordinated management fees in 2021, as well as the launches of additional CLOs in 2021. These increases were partially offset by decreases driven by:

   (i) the redemptions of certain of our CLOs during 2021 and new issuances at lower rates;
   (ii) a reduction in AUM in certain of our CLOs due to distributions; and (iii) a decrease in the portfolio appraisal value for certain of our aircraft securitization vehicles.
- A \$302.8 million decrease in incentive income, primarily due to the following:
  - *Multi-strategy funds*. A \$199.6 million decrease in incentive income from our multi-strategy funds, which was driven by Sculptor Master Fund which generated a gross return of 7.8% in the current year, as compared to strong performance by the fund in the prior year, with a 26.4% gross return.
  - *Opportunistic credit funds.* A \$123.0 million decrease in incentive income from our opportunistic credit funds, despite strong fund performance in the current year, primarily due to crystallizations in the prior year from certain open ended credit funds as their incentive crystallizes on a multi-year basis. This outsized crystallization event in 2020 drove a \$147.2 million decrease in incentive year-over-year. The decrease was partially offset by a \$35.0 million increase in incentive from Sculptor Credit Opportunities Master Fund which generated a gross return of 22.2% in 2021, as compared to a gross return of 1.1% in 2020.
  - Real estate funds. A \$20.6 million increase in incentive income from our real estate funds due to a \$19.0 million increase in tax distributions
    taken to cover tax liabilities on accrued unrecognized incentive income, which represents incentive income at fund level not recognized by
    us yet, primarily from Real Estate Fund IV, Real Estate Fund III, and Sculptor Real Estate Credit Fund I and a \$1.7 million increase in
    realizations, primarily from Sculptor Real Estate Fund II, as the fund is realizing investments during its wind-down.
- A \$2.8 million decrease in other revenues driven by a decrease in interest income due to lower interest rates.

## Economic Income Expenses (Non-GAAP)

	Year Ended December 31,				Change		
	2021		2020		\$		%
			(dolla	rs in thousands)			
Economic Income Basis							
Compensation and benefits	\$	389,510	\$	349,601	\$	39,909	11 %
Interest expense		14,317		16,918		(2,601)	(15)%
General, administrative and other expenses		77,839		203,615		(125,776)	(62)%
Total Economic Income Expenses	\$	481,666	\$	570,134	\$	(88,468)	(16)%

Economic Income expenses in 2021 were \$481.7 million, decreasing \$88.5 million, primarily due to the following:

A \$125.8 million decrease in general, administrative and other expenses primarily driven by: (i) \$119.4 million of legal provision accruals in the prior year; (ii) a \$5.1 million decrease in professional services expenses, driven by lower legal and accounting fees, in part due to higher legal fees incurred in 2020 as a result of legal settlements; and (iii) reductions across various other operating expense categories, including reduction in occupancy expense due to a sublease, as we offset rental expense with subrental income for Economic Income.

- A \$39.9 million increase in compensation and benefits expenses primarily driven by a \$46.2 million increase in bonus expense, primarily due to factors outlined below:
  - Strong 2021 fund performance in opportunistic credit resulted in higher bonus expense. This performance resulted in an increase in ABURI which will not be recognized as incentive income in the current year, but will have associated bonus expense. This ABURI could crystallize into incentive income in future periods without the associated bonus expense, which would shift attributable earnings into future periods.
  - In addition, we recognized a significant amount of incentive income over the first three quarters with limited impact to bonus expense. Bonus expense related to this incentive income was expensed in both the fourth quarter of 2020 and 2021, which shifted attributable earnings into these quarters.
  - Further, our 2021 bonus increased from the prior year, primarily driven by a new senior management compensation arrangement, and a \$32.2 million charge related to the issuance of certain cash-settled equity awards granted as part of 2021 bonuses, in place of RSUs, which were largely one-time in nature. The increase was partially offset by decreases in certain other performance related bonuses.

As our discretionary cash bonuses are generally determined based on fund performance in a given year, there may be differences in the timing of when bonuses are accrued and when the corresponding incentive income is recognized, particularly for performance generated on our longer-term AUM and AUM that have annual incentive income crystallization dates other than at year-end. In the fourth quarter we recognized discretionary bonuses, which are largely based on current year fund performance regardless of the year in which incentive income is recognized. It is best to look at our compensation ratio on incentive income over a multi-year period given the difference in timing of these line items.

Note that expenses related to incentive income profit-sharing arrangements are generally recognized at the same time the related incentive income revenue is recognized, as management reviews the total compensation expense related to these arrangements in relation to any incentive income earned by the relevant fund. Further, deferred cash compensation is expensed in in the performance period for Economic Income, rather than over the service period for GAAP.

- These increases were partially offset by a decrease in deferred cash compensation grants. The increase in bonus expense was partially offset by a \$6.3 million decrease in salaries and benefits, as our worldwide headcount decreased to 337 as of December 31, 2021, from 351 as of December 31, 2020. The decrease in headcount is expected to be temporary.
- A \$2.6 million decrease in interest expense primarily due to interest no longer accruing on the Debt Securities or 2018 Term Loan, as these were repaid in full in the fourth quarter of 2020 in connection with the closing of the 2020 Term Loan. These decreases were partially offset by interest accruals on the 2020 Term Loan.

For the discussion of results of Economic Income for the year ended December 31, 2020 compared to year ended December 31, 2019, please see "Item 7. Management's Discussion and Analysis of Financial Condition and Results of Operations—Economic Income Analysis" in our annual report on Form <u>10-K</u> for the year ended December 31, 2020, dated February 23, 2021 and filed with the SEC.

## Liquidity and Capital Resources

### **Overview**

The working capital needs of our business have historically been met, and we anticipate will continue to be met, through cash generated from management fees and incentive income earned from our funds.



We ended the year with \$170.8 million of unrestricted cash and cash equivalents, \$205.4 million of longer-term U.S. government obligations (Treasury bills) and \$193.6 million of management fees and incentive income receivable (the majority of which will be collected in the first quarter of 2022). We also have access to an additional \$25.0 million through our undrawn 2020 Revolving Credit Facility.

In the year ended December 31, 2021, we repaid \$224.4 million of the 2020 Term Loan, leaving a balance of \$95.0 million. In September 2021, we subleased a portion of our New York City office space. As a result of the sublease, we expect to save \$14.3 million of rent costs through the lease maturity in 2029. In 2021, our consolidated SPAC generated net proceeds of \$234.6 million from issuance of its Class A Shares, please see "—Liquidity of Consolidated SPAC" included in this annual report for additional information regarding SPACs.

Based on management's experience and our current level of AUM, we believe that our current liquidity position, together with the cash generated from management fees will be sufficient to meet our anticipated fixed operating expenses (as defined below) and other working capital needs for at least the next 12 months. For our longer-term liquidity needs, we expect to continue to fund our fixed operating expenses through management fees and to fund discretionary cash bonuses and the repayment of our financing arrangements through a combination of management fees and incentive income. We may also decide to meet these requirements by issuing additional debt, equity or other securities.

Over the long term, we believe we will continue to grow our AUM, including longer-term fee generating capital, and sustain positive investment performance in our funds, which will reflect positively on our revenue streams strengthening the balance sheet and providing the firm with stability to cover our long-term liquidity requirements.

To maintain maximum flexibility to meet demands and opportunities both in the short and long term, and subject to existing contractual arrangements, we may want to use cash on hand, issue additional equity or borrow additional funds to:

- Support the future growth in our business.
- Create new or enhance existing products and investment platforms.
- · Repay amounts due under our debt obligations and repurchase agreements.
- Repurchase Class A Shares or Sculptor Operating Group Units.
- Pursue new investment opportunities.
- Develop new distribution channels.
- Pay dividends.

## Recent Developments — Share Repurchase Program

In February 2022, our Board of Directors authorized us to repurchase up to \$100.0 million of our outstanding common stock. The repurchase program has no expiration date. We may purchase shares on a discretionary basis from time to time through open market purchases, privately negotiated transactions or other means, including through Rule 10b5-1 trading plans or through the use of other techniques such as accelerated share repurchases. The timing and amount of any transactions will be subject to our discretion based upon market conditions and other opportunities that we may have for the use or investment of our cash balances. The repurchase program does not require the purchase of any minimum number of shares and may be suspended, modified or discontinued at any time without prior notice.

## Liquidity Needs

Over the next 12 months, we expect that our primary liquidity needs will be to:

Pay our operating expenses.

- Pay interest and principal on our financing arrangements.
- Provide capital to facilitate the growth of our business, including making risk retention investments in CLOs managed by us that are subject to EU and UK risk retention rules and fund capital commitments to our funds.
- Pay income taxes, RSU tax withholding obligations and amounts due under the tax receivable agreement.
- Make cash distributions in accordance with our distribution policy.

### **Operating Expenses**

We generally rely on management fees to cover our "fixed" operating expenses, which we define as salaries, benefits, a minimum discretionary bonus and general, administrative and other expenses, including upcoming lease payments as presented in Note 7 to our consolidated financial statements, incurred in the ordinary course of business. No assurances can be given that our management fees will be sufficient to cover our fixed operating expenses in future periods. To the extent our management fees do not cover our fixed operating expenses, as well as to fund any other liabilities, we would rely on cash on hand and incentive income to cover any shortfall. We cannot predict the amount of incentive income, if any, that we may earn in any given year. Total annual revenues, which are heavily influenced by the amount of incentive income we earn, historically have been sufficient to fund both our fixed operating expenses, are variable such that in any year where total annual revenues are greater or less than the prior year, cash bonuses may be adjusted accordingly. Our ability to scale our largest cash operating expense to our total annual revenues helps us manage our cash flow and liquidity position from year to year.

Historically, we have determined the amount of discretionary cash bonuses during the fourth quarter of each year, based on our total annual revenues and fund performance. We have historically funded these amounts through fourth quarter management fees and incentive income crystallized on December 31, which represents the majority of the incentive income we typically earn each year. Related to performance on longer-term AUM, we accrue bonus expense on ABURI which will not be recognized as incentive income in the current year, but will have associated bonus expense in the current year period. This ABURI could crystallize into incentive income in future periods without the associated bonus expense, which would shift attributable earnings into future periods. In addition, to the extent our funds generate incentive income in the fourth quarter, we may elect to increase the amount of cash bonuses paid to employees over the amount already accrued throughout the year, with any incremental amounts recognized as expense in the fourth quarter. Although we cannot predict the amount, if any, of incentive income we may earn, we are able to regularly monitor expected management fees and we believe that we will be able to adjust our expense infrastructure, including discretionary cash bonuses, as needed to meet the requirements of our business and in order to maintain positive operating cash flows. Nevertheless, if we generate insufficient cash flows from operations to meet our short-term liquidity needs, we may have to borrow funds or sell assets, subject to existing contractual arrangements.

### Financing Arrangements

We may use cash on hand to pay interest and principal due on our financing arrangements, including debt obligations and repurchase agreements, prior to their respective maturity or due dates, which would reduce amounts available to distribute to our Class A Shareholders. We may also refinance all or a portion of any borrowings outstanding on or prior to their respective maturity dates. For any amounts unpaid as of a maturity or due date, we will be required to repay the remaining balance by using cash on hand, refinancing the remaining balance by incurring new debt, which could result in higher borrowing costs, or by issuing equity or other securities, which would dilute existing shareholders. See Notes 8 and 9 to our consolidated financial statements for details on our debt obligations and repurchase agreements.

### CLO Risk Retention Investments

In order to meet risk retention requirements for certain of the CLOs we manage, we use a combination of cash on hand, as well as financing under the CLO Investments Loans and repurchase agreements to fund our 5% risk retention investments. We expect to continue relying on a combination of cash on hand and financing to fund future CLO risk retention investments. Payments of interest and principal on these borrowings are generally due at such time interest and principal payments are received

on our risk retention investments in the related CLOs; therefore, our CLO risk retention investments and related financings generally have a net positive impact on our liquidity at each CLO interest and principal payment date.

#### Tax Receivable Agreement

We have made, and may in the future be required to make, payments under the tax receivable agreement that we entered into with our executive managing directors and Ziff Investors Partnership, L.P. II and certain of its affiliates and control persons (the "Ziffs"). As of December 31, 2021, assuming no material changes in the relevant tax law and that we generate sufficient taxable income to realize the full tax benefit of the increased amortization resulting from the increase in tax basis of certain Sculptor Operating Group assets, we expected to pay our executive managing directors and the Ziffs approximately \$195.8 million. Future cash savings and related payments to our executive managing directors under the tax receivable agreement in respect of subsequent exchanges would be in addition to these amounts. See Note 18 to our consolidated financial statements for additional details.

Payments under the tax receivable agreement are anticipated to increase the tax basis adjustment and, consequently, result in increasing annual amortization deductions in the taxable years of and after such increases to the original basis adjustments, and potentially will give rise to increasing tax savings with respect to such years and correspondingly increasing payments under the tax receivable agreement.

The obligation to make payments under the tax receivable agreement is an obligation of Sculptor Corp, and any other corporate taxpaying entities that hold Group B Units, and not of the Sculptor Operating Group. We may need to incur debt to finance payments under the tax receivable agreement to the extent the Sculptor Operating Group does not distribute cash to Sculptor Corp in an amount sufficient to meet our obligations under the tax receivable agreement.

The actual increase in tax basis of the Sculptor Operating Group assets resulting from an exchange or from payments under the tax receivable agreement, as well as the amortization thereof and the timing and amount of payments under the tax receivable agreement, will vary based upon a number of factors, including the following:

- The amount and timing of our income will impact the payments to be made under the tax receivable agreement. To the extent that we do not have sufficient taxable income to utilize the amortization deductions available as a result of the increased tax basis in the Sculptor Operating Partnerships' assets, payments required under the tax receivable agreement would be reduced.
- The price of our Class A Shares at the time of any exchange will determine the actual increase in tax basis of the Sculptor Operating Partnerships' assets resulting from such exchange; payments under the tax receivable agreement resulting from future exchanges, if any, will be dependent in part upon such actual increase in tax basis.
- The composition of the Sculptor Operating Group assets at the time of any exchange will determine the extent to which we may benefit from amortizing the increased tax basis in such assets and thus will impact the amount of future payments under the tax receivable agreement resulting from any future exchanges.
- The extent to which future exchanges are taxable will impact the extent to which we will receive an increase in tax basis of the Sculptor Operating Group assets as a result of such exchanges, and thus will impact the benefit derived by us and the resulting payments, if any, to be made under the tax receivable agreement.
- The tax rates in effect at the time any potential tax savings are realized, which would affect the amount of any future payments under the tax receivable agreement.

Depending upon the outcome of these factors, payments that we may be obligated to make to our current and former executive managing directors and the Ziffs under the tax receivable agreement in respect of exchanges could be substantial. In light of the numerous factors affecting our obligation to make payments under the tax receivable agreement, the timing and amounts of any such actual payments are not reasonably ascertainable.

## Dividends and Distributions

The table below presents the cash dividends paid on our Class A Shares in 2021 and 2020. We did not declare a dividend in the fourth quarter of 2021 in respect of earnings for the fourth quarter. We did not declare a dividend in the first three quarters of 2020 in respect of earnings for the first three quarters. Dividends are generally declared and paid in the quarter following the quarter to which they relate. For example, the dividend paid on November 22, 2021 was in respect of earnings for the third quarter of 2021. We paid no related cash distributions to our executive managing directors on their Sculptor Operating Group Units in the respective periods as a result of the Distribution Holiday.

	Class A Shares		
Payment Date	Record Date	Dividen	d per Share
November 22, 2021	November 15, 2021	\$	0.28
August 24, 2021	August 17, 2021	\$	0.54
May 25, 2021	May 18, 2021	\$	0.30
March 4, 2021	February 25, 2021	\$	2.35
March 3, 2020	February 25, 2020	\$	0.53

As discussed in Note 3, in connection with the Recapitalization, we and our executive managing directors agreed to a "Distribution Holiday" on the Group A Units, Group P Units and certain RSUs that will terminate on the earlier of (x) 45 days after the last day of the first calendar quarter as of which the achievement of \$600.0 million of Distribution Holiday Economic Income is realized and (y) April 1, 2026. During the Distribution Holiday, dividends may continue to be paid on our Class A Shares. As of December 31, 2021, we have generated a total of \$469.7 million of Distribution Holiday Economic Income, compared to the target of \$600.0 million.

Distribution Holiday Economic Income is the cumulative amount of Economic Income earned since October 1, 2018, less any dividends paid to Class A Shareholders or on the now-retired Preferred Units. Distribution Holiday Economic Income is a non-GAAP measure that is defined in the agreements of limited partnership of the Sculptor Operating Partnerships and is being presented to provide an update on the progress made toward the \$600.0 million target required to exit the Distribution Holiday. Please see "—Distribution Holiday Economic Income Reconciliation" for a reconciliation of Distribution Holiday Economic Income to net income attributable to Class A Shareholders.

During the Distribution Holiday, we expect to pay dividends on our Class A Shares annually in an aggregate amount equal to not less than 20% or greater than 30% of our annual Economic Income less an estimate of payments under the tax receivable agreement, and income taxes related to the earnings for the periods; provided, that, if the minimum amount of dividends eligible to be made hereunder would be \$1.00 or less per Class A Share, then up to \$1.00 per Class A Share (subject to appropriate adjustment in the event of any equity dividend, equity split, combination or other similar recapitalization with respect to the Class A Shares). During the Distribution Holiday, (i) we will only make distributions with respect to Group B Units, (ii) the performance thresholds of Group P Units and PSUs shall be adjusted to take into account performance and distributions during such period, and (iii) RSUs will continue to receive dividend equivalents in respect of dividends or distributions paid on the Class A Shares. For certain executive managing directors, distributions on RSUs, as well as distributions counted in determining whether market performance conditions of Group P Units and PSUs are met, are limited to an aggregate amount not to exceed \$4.00 per Group P Unit, PSU or RSU, as applicable, cumulatively during the Distribution Holiday. Following the termination of the Distribution Holiday, Group A Units and Group E Units (whether vested or unvested) shall receive distributions even if such units have not been booked-up. See Note 13 for additional information

The declaration and payment of any distribution may be subject to legal, contractual or other restrictions. For example, as a Delaware corporation, the Registrant's Board may only declare and pay dividends either out of its surplus (as defined in Delaware General Corporation Law) or in case there is no such surplus, out of its net profits for the fiscal year in which the dividend is declared and/or the preceding fiscal year. Our cash needs and payment obligations may fluctuate significantly from quarter to quarter, and we may have material unexpected expenses in any period. This may cause amounts available for distribution to significantly fluctuate from quarter to quarter or may reduce or eliminate such amounts.

Additionally, RSUs outstanding accrue dividend equivalents equal to the dividend amounts paid on our Class A Shares. To date, these dividend equivalents have been awarded in the form of additional RSUs, which accrue additional dividend equivalents. The dividend equivalents will only be paid if the related RSUs vest and will be settled at the same time as the underlying RSUs. Our Board of Directors has the right to determine whether the RSUs and any related dividend equivalents will be settled in Class A Shares or in cash. We currently withhold shares to satisfy the tax withholding obligations related to vested RSUs and dividend equivalents held by our employees, which results in the use of cash from operations or borrowings to satisfy these tax-withholding payments.

Historically, when we have paid dividends on our Class A Shares, we also made distributions to our executive managing directors on their interests in the Sculptor Operating Group, subject to the terms of the limited partnership agreements of the Sculptor Operating Partnerships; however, as part of the Recapitalization, the Sculptor Operating Partnerships initiated the Distribution Holiday. See Note 3 to our consolidated financial statements in this report for additional information regarding the Distribution Holiday.

Our cash distribution policy has certain risks and limitations, particularly with respect to our liquidity. Although we expect to pay distributions according to our policy, we may not make distributions according to our policy, or at all, if, among other things, we do not have the cash necessary to pay the distribution. Furthermore, by paying cash distributions rather than investing that cash in our businesses, we might risk slowing the pace of our growth, or not having a sufficient amount of cash to fund our obligations, operations, new investments or unanticipated capital expenditures, should the need arise. In such event, we may not be able to execute our business and growth strategy to the extent intended.

# Risks to Our Liquidity

Net capital outflows from our multi-strategy funds over the last several years caused our management fees to decline for a period of time. While outflows have stabilized over the last couple of quarters and we continuously make every effort to scale our operations so that management fees are sufficient to cover our fixed operating expenses, our management fees may not always cover these expenses. Additionally, in the event that a future contingent liability were to arise that exceeded our liquidity resources, we would need to rely on new sources of liquidity such as issuing additional equity or borrowing additional funds.

Any new borrowing arrangement that we may enter into may have covenants that impose additional limitations on us, including with respect to making distributions, entering into business transactions or other matters, and may result in increased interest expense. If we are unable to meet our debt obligations on terms that are favorable to us, our business may be adversely impacted. No assurance can be given that we will be able to issue new notes, enter into new credit facilities or issue equity or other securities in the future on attractive terms or at all.

Adverse market conditions, including the COVID-19 pandemic, increase the risk that our management fees and incentive income may decline if net outflows increase or as a result of performance-related depreciation in our funds. Lower revenues and other factors may make it more difficult or costly to raise or borrow additional funds, and excessive borrowing costs or other significant market barriers may limit or prevent us from maximizing our growth potential and flexibility. We have also evaluated our financing arrangements in light of the COVID-19 pandemic to ensure compliance with debt covenants. Through the date of this filing, we remain in compliance with our debt covenants and expect to continue to be in compliance in the near term. Our ability to access financial markets, should it be necessary, may be limited because of the COVID-19 pandemic.

Our CLO risk retention financing arrangements are not subject to any financial maintenance covenants, but are subject to customary events of default and covenants included in financing arrangements of this type and also include terms that require our continued involvement with the CLOs. In addition to customary events of default included in financing arrangements of this type, the CLO Investments Loans may be accelerated to the extent there is an event of default ("EOD") at the CLO level. Prior to the relevant CLO's maturity date, this would include certain material covenant breaches, regulatory and insolvency events for the relevant CLO issuer, as well as a payment default where the relevant CLO is unable to make interest payments on the senior, non-deferrable interest notes issued by the CLO. For the repurchase agreements, in addition to customary events of default and covenants included in financing arrangements of this type, there are margin requirements that may cause us to post additional cash collateral; however, this is only triggered in the event of an EOD at the CLO level. Currently, we do not view any of the customary or CLO level EODs for these types of financing arrangements as a material risk. In particular, an EOD related to an

interest payment default on the senior, non-deferrable interest notes of the type of cash flow CLOs that we manage has been unprecedented even during the credit crisis in 2008 and 2009.

On March 5, 2021, the UK Financial Conduct Authority announced that it would phase out LIBOR as a benchmark immediately after December 31, 2021, for sterling, euro, Japanese yen, Swiss franc and 1-week and 2-month U.S. Dollar settings and immediately after June 30, 2023, the remaining U.S. Dollar settings. As of December 31, 2021, the Company had direct exposure to U.S. Dollar LIBOR-linked interest rate settings through its 2020 Credit Agreement, and certain CLO Investments and associated CLO Investment Loans.

In the first quarter of 2020, we formed an internal LIBOR Transition Working Group to help effectuate an orderly transition from LIBOR. To address LIBOR cessation, the 2020 Credit Agreement provides for an agreed upon methodology to establish a new floating rate reference plus new applicable spreads. Each of the Company's CLO Investments and CLO Investments Loans that reference U.S. Dollar LIBOR settings will also be transitioned to an alternative reference rate. This transition will either be carried out through hardwired replacement mechanisms and/or amendment procedures in the existing governing documents for such CLO Investments and CLO Investments Loans or as a result of New York statutory process (the "New York LIBOR Legislation") which was signed into law on April 6, 2021. Additionally, the firm is pursuing several technology initiatives to ensure that firm-wide accounting and master data systems are equipped to handle evolving market conventions associated with regulatory recommended reference rates. We expect to complete these technology initiatives in the first half of 2022 and will continue to monitor for any future changes in market standards. Our senior management has oversight of the Company's transition efforts, and periodic updates are provided to the Audit Committee of our Board of Directors. For the face value of instruments impacted by the LIBOR transition that we hold on our books see Note 8 to our consolidated financial statements included in this report. See "Part I, Item 1A. Risk Factors—Risks Related to Our Business—*The replacement of LIBOR with an alternative reference rate, may adversely affect our credit arrangements and our collateralized loan obligation transactions*" in this annual report for additional information.

## **Our Funds' Liquidity and Capital Resources**

Our funds have access to liquidity from our prime brokers and other counterparties. Additionally, our funds may have committed facilities in addition to regular financing from our counterparties. These sources of liquidity provide our funds with additional financing resources, allowing them to take advantage of opportunities in the global marketplace.

Our funds' current liquidity position could be adversely impacted by any substantial, unanticipated investor redemptions from our funds that are made within a short time period. As discussed above in "—AUM and Fund Performance," capital contributions from investors in our multi-strategy and open-end opportunistic credit funds generally are subject to initial lock-up periods of one to three years. Following the expiration of these lock-up periods, subject to certain limitations, investors may redeem capital generally on a quarterly or annual basis upon giving 30 to 90 days' prior written notice. These lock-ups and redemption notice periods help us to manage our liquidity position. Investors in our other funds are generally not allowed to redeem until the end of the life of the fund.

We also follow a rigorous risk management process and regularly monitor the liquidity of our funds' portfolios in relation to economic and market factors and the timing of potential investor redemptions. As a result of this process, we may determine to reduce exposure or increase the liquidity of our funds' portfolios at any time, whether in response to global economic and market conditions, redemption requests or otherwise. For these reasons, we believe we will be well prepared to address market conditions and redemption requests, as well as any other events, with limited impact on our funds' liquidity position. Nevertheless, significant redemptions made during a single quarter could adversely affect our funds' liquidity position, as we may meet redemptions by using our funds' available cash or selling assets (possibly at a loss). Such actions would result in lower AUM, which would reduce the amount of management fees and incentive income we may earn. Our funds could also meet redemption requests by increasing leverage, provided we are able to obtain financing on reasonable terms, if at all. We believe our funds have sufficient liquidity to meet any anticipated redemptions for the foreseeable future.

## Liquidity of Consolidated SPAC

The restricted cash and cash equivalents of SPAC are held in a trust account and include money market funds consisting of U.S. Treasury bills with original maturities of 60 days or less when purchased, that were purchased with funds raised through

the initial public offering of the consolidated entity. The \$234.6 million in funds as of December 31, 2021, are restricted for use and may only be used for purposes of completing an initial business combination or redemption of public shares as set forth in the SPAC trust agreement.

#### **Cash Flows Analysis**

**Operating Activities.** Net cash from operating activities for the years ended December 31, 2021 and 2020 was \$476.7 million and \$8.7 million, respectively. Our net cash flows from operating activities are generally comprised of current-year management fees, the collection of incentive income earned during the fourth quarter of the previous year, interest income collected on our investments in CLO's, less cash used for operating expenses, including interest paid on our debt obligations.

Net cash flows from operating activities for the year ended December 31, 2021 increased from the prior year period due to higher year-end incentive income earned in 2020 than in 2019, a large portion of the 2020 incentive was collected in the beginning of 2021, as compared to year-end incentive income earned in 2019, a large portion of which was collected in the beginning of 2020. Additionally, in 2021 we collected more incentive income from our real estate funds compared to 2020. These increases in operating cash flows were partially offset by higher discretionary bonuses in 2020, which were paid in the first quarter of 2021, as compared to discretionary bonuses in 2019, which were paid in the first quarter of 2020.

*Investing Activities.* Net cash from investing activities for the years ended December 31, 2021 and 2020 was \$(190.3) million, and \$15.4 million, respectively. Investing cash outflows in 2021 and 2020 primarily related to purchases of U.S. government obligations and investments made in our funds, partially offset by maturities and sales of U.S. government obligations.

*Financing Activities.* Net cash from financing activities for the years ended December 31, 2021 and 2020 was \$(59.8) million, and \$(82.7) million, respectively. Net cash from financing activities is generally comprised of dividends paid to our Class A Shareholders, borrowings and repayments related to our debt obligations, and proceeds from repurchase agreements used to finance risk retention investments in our CLOs. Distributions to our executive managing directors on their Group A Units (prior to the Distribution Holiday), are also included in net cash from financing activities. In 2021, our consolidated SPAC generated net proceeds of \$234.6 million from issuance of its Class A Shares. These financing-related cash flows are of the consolidated entity and do not directly impact the cash flows related to our Class A Shareholders.

In the year ended December 31, 2021, we repaid \$224.4 million of the 2020 Term Loan and a \$19.9 million CLO Investment Loan. In the year ended December 31, 2020, we repaid in full the Debt Securities and the 2018 Term Loan, redeemed in full the 2019 Preferred Units, and borrowed \$320.0 million under the 2020 Credit Agreement. Additionally, in the year ended December 31, 2021, we entered into \$45.9 million of repurchase agreements to finance or refinance risk retention investments in our European CLOs.

We paid dividends of \$84.2 million to our Class A Shareholders in the year ended December 31, 2021, compared to dividends of \$11.6 million to our Class A Shareholders in the year ended December 31, 2020. In 2020, the only dividend paid was in respect of the fourth quarter of 2019, which was paid on March 3, 2020. No distributions were made to our executive managing directors in the years ended December 31, 2021 or December 31, 2020, as a result of the Distribution Holiday.

### **Critical Accounting Policies and Estimates**

Critical accounting policies are those that require us to make significant judgments, estimates or assumptions that affect amounts reported in our financial statements or the notes thereto. We base our judgments, estimates and assumptions on current facts, historical experience and various other factors that we believe to be reasonable and prudent. Actual results may differ materially from these estimates. See Note 2 to our consolidated financial statements included in this report for a description of our accounting policies. Set forth below is a summary of what we believe to be our most critical accounting policies and estimates.

# Fair Value of Investments

The valuation of investments held by our funds is the most critical estimate made by management impacting our results. Pursuant to specialized accounting for investment companies under GAAP, investments held by the funds are carried at their

estimated fair values. The valuation of investments held by our funds has a significant impact on our results, as our management fees and incentive income are generally determined based on the fair value of these investments.

GAAP prioritizes the level of market price observability used in measuring assets and liabilities at fair value. Market price observability is impacted by a number of factors, including the type of assets and liabilities and the specific characteristics of the assets and liabilities. Assets and liabilities with readily available, actively quoted prices (Level I) or for which fair value can be measured from actively quoted prices (Level II) generally will have a higher degree of market price observability and lesser degree of judgment used in measuring fair value than those measured using pricing inputs that are unobservable in the market (Level III). See Note 5 to our consolidated financial statements included in this report for additional information regarding fair value measurements.

As of December 31, 2021, the absolute values of our funds' invested assets and liabilities (excluding the notes and loans payable of our securitization vehicles) were classified within the fair value hierarchy as follows: approximately 40% within Level I; approximately 41% within Level II; and approximately 19% within Level III. As of December 31, 2020, the absolute values of our funds' invested assets and liabilities (excluding the notes and loans payable of our securitization vehicles) were classified within the fair value hierarchy as follows: approximately 35% within Level I; approximately 48% within Level II; and approximately 17% within Level III. The percentage of our funds' assets and liabilities within the fair value hierarchy will fluctuate based on the investments made at any given time and such fluctuations could be significant. A portion of our funds' Level III assets relate to Special Investments or other investments on which we do not earn any incentive income until such investments are sold or otherwise realized. Upon the sale or realization event of these assets, any realized profits are included in the calculation of incentive income for such year. Accordingly, the estimated fair value of our funds' Level III assets may not have any relation to the amount of incentive income actually earned with respect to such assets.

*Valuation of Investments.* Fair value represents the price that would be received to sell an asset or paid to transfer a liability (an exit price) in an orderly transaction between market participants as of the measurement date. The fair value of our funds' investments is based on observable market prices when available. We, as the investment manager of our funds, determine the fair value of investments that are not actively traded on a recognized securities exchange or otherwise lack a readily ascertainable market value. The methods and procedures to value these investments may include the following: performing comparisons with prices of comparable or similar securities; obtaining valuation-related information from the issuers; calculating the present value of future cash flows; assessing other analytical data and information relating to the investment that is an indication of value; obtaining information provided by third parties; and evaluating financial information provided by the management of these investments.

Significant judgment and estimation go into the assumptions that drive our valuation methodologies and procedures for assets that are not actively traded on a recognized securities exchange or otherwise lack a readily ascertainable market value. The valuation of investments can be more difficult when severe economic and market shocks occur. The COVID-19 pandemic is an example of such a shock. The actual amounts ultimately realized could differ materially from the values estimated based on the use of these methodologies. Realizations at values significantly lower than the values at which investments have been reflected could result in losses at the fund level and a decline in future management fees and incentive income. Such situations may also negatively impact fund investor perception of our valuation policies and procedures, which could result in redemptions and difficulties in raising additional capital.

We have established an internal control infrastructure over the valuation of financial instruments that includes ongoing oversight by our Valuation Controls Group and Valuation Committee, as well as periodic audits by our Internal Audit function. These management control functions are segregated from the trading and investing functions.

The Valuation Committee is responsible for establishing the valuation policy and monitors compliance with the policy, ensuring that all of the funds' investments reflect fair value, as well as providing oversight of the valuation process. The valuation policy includes, but is not limited to the following: determining the pricing sources used to value specific investment classes; the selection of independent pricing services; performing due diligence of independent pricing services; and the classification of investments within the fair value hierarchy. The Valuation Committee reviews a variety of reports on a monthly basis, which include the following: summaries of the sources used to determine the value of the funds' investments; summaries of the fair value hierarchy of the funds' investments; methodology changes and variance reports that compare the values of investments to

97

independent pricing services. The Valuation Committee is independent from the investment professionals and may obtain input from investment professionals for consideration in carrying out its responsibilities.

The Valuation Committee has assigned the responsibility of performing price verification and related quality controls in accordance with the valuation policy to the Valuation Controls Group. The Valuation Controls Group's other responsibilities include the following: overseeing the collection and evaluation of counterparty prices, broker-dealer quotations, exchange prices and pricing information provided by independent pricing services. Additionally, the Valuation Controls Group is responsible for performing back testing by comparing prices observed in executed transactions to valuations provided by independent pricing services on an annual basis; and recommending changes in valuation policies to the Valuation Committee. The Valuation Controls Group also verifies that indicative broker quotations used to value certain investments are representative of fair value through procedures such as comparison to independent pricing services, back testing procedures, review of stale pricing reports and performance of other due diligence procedures as may be deemed necessary.

Investment professionals and members of the Valuation Controls Group review a daily profit and loss report, as well as other periodic reports that analyze the profit and loss and related asset class exposure of the funds' investments.

The Internal Audit function employs a risk-based program of audit coverage that is designed to provide an assessment of the design and effectiveness of controls over our operations, regulatory compliance, valuation of financial instruments and reporting. Additionally, the Internal Audit function meets periodically with management and the Audit Committee of our Board of Directors to evaluate and provide guidance on the existing risk framework and control environment assessments.

For information regarding the impact that the fair value measurement of AUM has on our results, please see "Part II—Item 7A. Quantitative and Qualitative Disclosures about Market Risk."

### **Recognition of Incentive Income**

The determination of whether to recognize incentive income under GAAP requires a significant amount of judgment regarding whether it is probable that a significant revenue reversal of incentive income that we are potentially entitled to as of a point in time will not occur in future periods, which would preclude the recognition of such amounts as incentive income. Management considers a variety of factors when evaluating whether the recognition of incentive income is appropriate, including: the performance of the fund, whether we have received or are entitled to receive incentive income distributions and whether such amounts are restricted, the investment period and expected term of the fund, where the fund is in its life-cycle, the volatility and liquidity of investments held by the fund, our team's experience with similar investments and potential sales of investments within the fund. Management continuously evaluates whether there are additional considerations that could potentially impact the recognition of incentive income and notes that the recognition, and potential reversal, of incentive income is subject to potentially significant variability due to changes to the aforementioned considerations. See Note 12 for details on amounts recognized and deferred for incentive income.

### Variable Interest Entities

The determination of whether or not to consolidate a variable interest entity under GAAP requires a significant amount of judgment concerning the degree of control over an entity by its holders of variable interests. To make these judgments, management has conducted an analysis, on a case-by-case basis, of whether we are the primary beneficiary and are therefore required to consolidate the entity. Management continually reconsiders whether we should consolidate a variable interest entity. Upon the occurrence of certain events, such as investor redemptions or modifications to fund organizational documents and investment management agreements, management will reconsider its conclusion regarding the status of an entity as a variable interest entity.

## Income Taxes

We use the asset and liability method of accounting for deferred income taxes. Under this method, deferred income tax assets and liabilities are recognized for the future tax consequences attributable to temporary differences between the carrying

amounts of existing assets and liabilities and their respective tax bases. A valuation allowance is established when management believes it is more likely than not that a deferred income tax asset will not be realized.

Substantially all of our deferred income tax assets relate to the goodwill and other intangible assets deductible for tax purposes by Sculptor Corp that arose in connection with the purchase of Group A Units with proceeds from the 2007 Offerings, subsequent exchanges of Group A Units for Class A Shares and subsequent payments made under the tax receivable agreement, in addition to any related net operating loss carryforward. In accordance with relevant provisions of the Code, we expect to take these goodwill and other intangible deductions over the 15-year period following the 2007 Offerings and subsequent exchanges, as well as an additional 20-year loss carryforward period available to us for net operating losses generated prior to 2018 and indefinite carryforward period for net operating losses generated beginning in 2018, in order to fully realize the deferred income tax assets. Our analysis of whether we expect to have sufficient future taxable income to realize these deductions is based solely on estimates over this period.

Sculptor Corp generated taxable income of \$162.8 million for the year ended December 31, 2021, before taking into account deductions related to the amortization of the goodwill and other intangible assets. We determined that we would need to generate taxable income of at least \$826.0 million over the remaining three-year weighted-average amortization period, as well as an additional 20-year loss carryforward period available for expiring losses, in order to fully realize the deferred income tax assets. Using the estimates and assumptions discussed below, we expect to generate sufficient taxable income over the remaining amortization and loss carryforward periods available to us in order to fully realize the deferred income tax assets.

To generate \$826.0 million in taxable income over the remaining amortization and loss carryforward periods available to us, we estimated that, based on estimated AUM of \$38.2 billion as of January 1, 2022, we would need to generate a minimum compound annual growth rate in AUM of less than 3% over the period for which the taxable income estimate relates to fully realize the deferred income tax assets, assuming no performance-related growth, and therefore no incentive income. The assumed nature and amount of this estimated growth rate are not based on historical results or current expectations of future growth; however, the other assumptions underlying the taxable income estimates, are based on our near-term operating budget. If our actual growth rate in AUM falls below this minimum threshold for any extended time during the period for which these estimates relate and we do not otherwise experience offsetting growth rates in other periods, we may not generate taxable income sufficient to realize the deferred income tax assets and may need to record a valuation allowance.

Management regularly reviews the model used to generate the estimates, including the underlying assumptions. If it determines that a valuation allowance is required for any reason, the amount would be determined based on the relevant circumstances at that time. To the extent we record a valuation allowance against our deferred income tax assets related to the goodwill and other intangible assets, we would record a corresponding decrease in the liability under the tax receivable agreement equal to approximately 69% of such amount; therefore, our consolidated net income (loss) would only be impacted by 31% of any valuation allowance recorded against the deferred income tax assets.

Actual taxable income may differ from the estimate described above, which was prepared solely for determining whether we currently expect to have sufficient future taxable income to realize the deferred income tax assets. Furthermore, actual or estimated future taxable income may be materially impacted by significant changes in AUM, whether as a result of fund investment performance or fund investor contributions or redemptions, significant changes to the assumptions underlying our estimates, future changes in income tax law, state income tax apportionment or other factors.

As of December 31, 2021, we had \$229.9 million of net operating losses available to offset future taxable income for federal income tax purposes that will expire between 2031 and 2037, and \$152.7 million of net operating losses available to be carried forward without expiration. Additionally, \$177.2 million of net operating losses are available to offset future taxable income for state income tax purposes and \$173.4 million for local income tax purposes that will expire between 2035 and 2040.

Based on the analysis set forth above, as of December 31, 2021, we have determined that it is not necessary to record a valuation allowance with respect to our deferred income tax assets related to the goodwill and other intangible assets deductible for tax purposes, and any related net operating loss carryforward. However, we have determined that we may not realize certain foreign income tax credits and accordingly, a valuation allowance of \$6.2 million has been established for these items.

# Impact of Recently Adopted Accounting Pronouncements on Recent and Future Trends

No changes to GAAP that went into effect during the year ended December 31, 2021, are expected to substantively impact our future trends.

# Expected Impact of Future Adoption of New Accounting Pronouncements on Future Trends

None of the changes to GAAP that have been issued but that we have not yet adopted are expected to substantively impact our future trends.

# **Economic Income Reconciliations**

The tables below present the reconciliations of total Economic Income and its components to the respective GAAP measures for the periods presented in this MD&A:

	Year Ended December 31,		
		2021	2020
	(dollars in thousands)		
Net (Loss) Income Attributable to Class A Shareholders—GAAP	\$	(8,605)	\$ 170,682
Change in redemption value of Preferred Units		25,924	6,952
Net Income Allocated to Sculptor Capital Management, Inc.—GAAP		17,319	177,634
Net loss allocated to Group A Units		(14,299)	(23,259)
Equity-based compensation, net of RSUs settled in cash		27,323	78,313
Adjustment to recognize deferred cash compensation in the period of grant		(5,313)	(18,340)
2020 Term Loan and Debt Securities non-cash discount accretion		1,269	4,182
Income taxes		13,705	75,272
Changes in fair value of warrant liabilities		27,460	7,548
Net losses on retirement of debt		30,198	5,011
Net gains on investments		(11,537)	(10,611)
Impairment of right-of-use asset		11,240	—
Adjustment for expenses related to compensation and profit-sharing arrangements based on fund investment performance		(57)	(346)
Changes in tax receivable agreement liability		9,238	2,554
Depreciation, amortization and net gains and losses on fixed assets		9,058	7,124
Other adjustments		3,767	1,029
Economic Income—Non-GAAP	\$	119,371	\$ 306,111

### **Economic Income Revenues**

	Year Ended December 31,		
	 2021	2020	
	(dollars in thousands)		
Management fees—GAAP	\$ 301,945	\$ 270,753	
Adjustment to management fees <sup>(1)</sup>	(21,472)	(20,720)	
Management Fees—Economic Income Basis—Non-GAAP	 280,473	250,033	
Incentive income—Economic Income Basis—GAAP	312,432	616,959	
Adjustment to incentive income <sup>(2)</sup>	1,736	36	
Incentive Income—Economic Income Basis— Non-GAAP	 314,168	616,995	
Other revenues—Economic Income Basis—GAAP	7,351	9,218	
Adjustment to other revenues <sup>(3)</sup>	(955)	—	
Other Revenues—Economic Income Basis—Non-GAAP	6,396	9,218	
Total Revenues—Economic Income Basis—Non-GAAP	\$ 601,037	\$ 876,246	

(1) Adjustment to present management fees net of recurring placement and related service fees, as management considers these fees a reduction in management fees, not an expense.

(2) Adjustment to exclude the impact of eliminations related to the consolidated entities.

(3) Adjustment for subrental income as management considers the revenue to be an offset to rent expense.

### **Economic Income Expenses**

	Year Ended December 31,			
		2021		2020
	(dollars in thousands)			ds)
Compensation and benefits—GAAP	\$	411,463	\$	409,228
Adjustment to compensation and benefits <sup>(1)</sup>		(21,953)		(59,627)
Compensation and Benefits—Economic Income Basis—Non-GAAP	\$	389,510	\$	349,601
Interest expense—GAAP	\$	15,586	\$	21,100
Adjustment to interest expense <sup>(2)</sup>		(1,269)		(4,182)
Interest Expense—Economic Income Basis—Non-GAAP	\$	14,317	\$	16,918
General, administrative and other expenses—GAAP	\$	121,210	\$	232,187
Adjustment to general, administrative and other expenses <sup>(3)</sup>		(43,371)		(28,572)
General, Administrative and Other Expenses—Economic Income Basis—Non-GAAP	\$	77,839	\$	203,615

(1) Adjustment to exclude equity-based compensation, as management does not consider these non-cash expenses to be reflective of our operating performance. The fair value of RSUs that are settled in cash to employees or executive managing directors, where the number of RSUs to be settled in cash is not certain at the time of the grant, is included as an expense at the time of settlement. Where the number of RSUs to be settled in cash is certain on the grant date, the expense is recognized during the performance period to which the award relates. In addition, expenses related to incentive income profit-sharing arrangements are generally recognized at the same time the related incentive income revenue is recognized, as management reviews the total compensation expense related to these arrangements in relation to any incentive income earned by the relevant fund. Deferred cash compensation is expensed in full during the performance period to which the award relates for Economic Income, rather than over the service period for GAAP.

(2) Adjustment to exclude amounts related to non-cash interest expense accretion on debt. The 2020 Term Loan and the Debt Securities were each recognized at a significant discount, as proceeds from each borrowing were allocated to warrant liabilities and the 2019 Preferred Units, respectively, resulting in non-cash accretion to par over time through interest expense for GAAP. Management excludes these non-cash expenses from Economic Income, as it does not consider them to be reflective of our economic borrowing costs.

(3) Adjustment to exclude depreciation, amortization, and losses on fixed assets, as management does not consider these items to be reflective of our operating performance. Impairment of right-of-use lease assets is excluded from Economic Income at the time impairment is recognized for GAAP and the impact is then amortized for Economic Income over the lease term. Further, rent expense is offset by subrental income. Additionally, recurring placement and related service fees are excluded, as management considers these fees a reduction in management fees, not an expense.



# **Distribution Holiday Economic Income Reconciliation**

The table below presents the reconciliation of Distribution Holiday Economic Income to net income (loss) attributable to Class A Shareholders from October 1, 2018, to December 31, 2021.

	From October 1, 2018 to December 31, 2021 (dollars in thousands)	
Net income attributable to Class A shareholders	\$	212,514
Change in redemption value of Preferred Units		(11,488)
Net Income Allocated to Sculptor Capital Management, Inc.—GAAP		201,026
Net loss allocated to Group A Units		(64,848)
Equity-based compensation, net of RSUs settled in cash		246,268
Adjustment to recognize deferred cash compensation in the period of grant		(40,335)
2020 Term Loan and Debt Securities non-cash discount accretion		19,991
Income taxes		135,961
Changes in fair value of warrant liabilities		35,008
Net losses on retirement of debt		41,584
Net gains on investments		(24,198)
Impairment of right-of-use asset		11,240
Adjustment for expenses related to compensation and profit-sharing arrangements based on fund investment performance		(6,853)
Changes in tax receivable agreement liability		4,798
Depreciation, amortization and net gains and losses on fixed assets		27,230
Other adjustments		5,152
Less: Dividends paid on 2019 Preferred Units		(6,952)
Less: Dividends to Class A Shareholders declared with respect to such periods		(115,355)
Distribution Holiday Economic Income—Non-GAAP	\$	469,717

## Item 7A. Quantitative and Qualitative Disclosures About Market Risk

Our predominant exposure to market risk is related to our role as general partner or investment manager for the funds, and the sensitivities to movements in the fair value of their investments that may adversely affect our management fees and incentive income.

The quantitative information provided in this section was prepared using estimates and assumptions that management believes are reasonable to provide an indication of the directional impact that a hypothetical adverse movement in certain risks would have on net income attributable to Class A Shareholders. The actual impact of a hypothetical adverse movement in these risks could be materially different from the amounts shown below.



## **Management of Market Risk**

Risk management is highly integrated with our investment process and the operations of our business. Our approach to investing and managing risk is based on (i) proactive risk management, (ii) preservation of capital, (iii) dynamic capital allocation and (iv) expertise across strategies and geographies. We constantly monitor risk and have instituted a formal and consistent process to disseminate information, conduct informed debate, and take proactive or responsive action across our portfolios. In addition to our formalized process, we conduct custom studies and optimizations for various groups on an as-needed, ad hoc basis such as bespoke hedge solutions, pre-trade what-if analysis, and portfolio rebalance alternatives. Our goal is to preserve capital during periods of market decline and generate competitive investment performance in rising markets. We use sophisticated risk tools and active portfolio management to govern exposures to market and other risk factors. We adhere strictly to each fund's mandate and provisions with respect to leverage. We are knowledgeable about the risks of fund leverage, respectful of its limits, and judicious in our application. We allocate to individual investments based on a thorough analysis of the risk/reward for each opportunity under consideration and the investment objectives for each of our funds. When managing our funds' exposure to market risks, we may from time to time use hedging strategies and various forms of derivative instruments to limit the funds' exposure to changes in the relative values of investments that may result from market developments, including changes in prevailing interest rates, currency exchange rates and commodity prices.

### **Changes in Fair Value**

Fair value of the financial assets and liabilities of our funds may fluctuate in response to changes in the value of investments, foreign currency exchange rates, commodity prices, and interest rates, among other factors. The fair value changes in the financial assets and liabilities of our funds may affect the amount of our AUM and may impact the amount of management fees and incentive income we may earn from the funds.

The amount of our AUM in our multi-strategy and opportunistic credit funds is generally based on net asset value (plus unfunded commitments in certain cases). A 10% change in the fair value of the net assets held by our funds as of December 31, 2021 and 2020, would have resulted in a change of approximately \$1.7 billion and \$1.6 billion, respectively, in AUM. AUM for our real estate funds and securitization vehicles is not based on net asset value.

### **Impact on Management Fees**

Management fees for our multi-strategy and opportunistic credit funds are generally based on the net asset value of those funds. Accordingly, management fees will generally change in proportion to changes in the fair value of investments held by these funds. Management fees for our real estate funds and securitization vehicles are not based on net asset value; therefore, management fees are not directly impacted by changes in the fair value of investments held by those funds.

A hypothetical 10% decline in the fair value of the net assets held by our funds would have resulted in a reduction of management fees by approximately \$20.5 million in 2021 and \$17.6 million in 2020.

## **Impact on Incentive Income**

Incentive income for our funds is generally based on a percentage of profits generated by our funds over a commitment period, which is impacted by global market conditions and other factors. Major factors that influence the degree of impact include how the investments held by our funds are impacted by changes in the market and the extent to which any hurdle rates or high-water marks impact our ability to earn incentive income. Consequently, incentive income cannot be readily predicted or estimated.



A 10% change in the fair value of the net assets held by our funds as of the end of any year could significantly affect our incentive income. We do not earn incentive income on unrealized gains attributable to Special Investments and certain other investments, and therefore a change in the fair value of those investments would have no effect on incentive income until such investments are sold or otherwise realized.

### **Exchange Rate Risk**

Changes in currency rates will impact the carrying value of financial instruments denominated in currencies other than the U.S. dollar. We hold certain cash and risk retention investments in the European CLOs as well as related financing (CLO Investments Loans and repurchase agreements) denominated in non-U.S. dollar currencies, which may be affected by movements in the rate of exchange between the U.S. dollar and foreign currencies. Additionally, a portion of our operating expenses and management fees are denominated in non-U.S. dollar currencies. We manage our exposure to exchange rate risks through our regular operating activities, wherein we may align foreign currency payments and receipts, and when appropriate, through the use of derivative financial instruments to economically hedge certain foreign currency exposure, although the impact of these were not material in 2021 and 2020.

We estimate that as of December 31, 2021 and 2020, a hypothetical 10% weakening or strengthening of the U.S. dollar against all foreign currency rates would not have a material direct impact on our revenues, net income attributable to Class A Shareholders or Economic Income. The impact on cash flows from financial instruments would be insignificant.

Our investment funds hold investments that are denominated in non-U.S. dollar currencies that may be affected by movement in the rate of exchange between the U.S. dollar and non-U.S. dollar currencies. The funds may seek to hedge resulting currency exposure through borrowings in foreign currencies or through the use of derivative financial instruments.

### **Interest Rate Risk**

Borrowings under the 2020 Term Loan and our investments in CLOs accrue interest at variable rates. Interest rate changes may therefore affect the amount of our interest payments, future earnings and cash flows. We estimate that as of December 31, 2021 and 2020, a hypothetical one percentage increase or decrease in variable interest rates would not have a material direct impact on our annual interest income, interest expense, net income attributable to Class A Shareholders or Economic Income. A tightening of credit and an increase in prevailing interest rates could make it more difficult for us to raise capital and sustain the growth rate of the funds.

Our investment funds hold investments that may be affected by changes in interest rates. A material increase in interest rates would be expected to negatively affect valuation of investments that accrue interest at fixed rates. The actual impact would be dependent upon the average duration of fixed income holdings at the time and may be partially offset by the use of derivative financial instruments and higher interest income on variable rate securities. For funds that pay management fees based on net asset value, we estimate that our management fees would change proportionally with such increases or decreases in net asset value.

## **Credit Risk**

Credit risk is the risk that counterparties or debt issuers may fail to fulfill their obligations or that the collateral value may become inadequate to cover our exposure. We manage credit risk by monitoring the credit exposure to and the creditworthiness of counterparties, requiring additional collateral where appropriate.

#### Item 8. Financial Statements and Supplementary Data

Our financial statements, the related notes thereto and the report of independent auditors are included in this annual report beginning on page F-1.

#### Item 9. Changes in and Disagreements with Accountants on Accounting and Financial Disclosure

None.

#### **Item 9A. Controls and Procedures**

### **Effectiveness of Disclosure Controls and Procedures**

We maintain disclosure controls and procedures (as defined in Rule 13a-15(e) under the Exchange Act) that are designed to ensure that information required to be disclosed in our reports filed or submitted under the Exchange Act is recorded, processed, summarized and reported within the time periods specified in the SEC's rules and forms, and that such information is accumulated and communicated to our management, including our Chief Executive Officer and Chief Financial Officer, as appropriate, to allow for timely decisions regarding required disclosure. In designing and evaluating the disclosure controls and procedures, management recognized that any controls and procedures, no matter how well designed and operated, can provide only reasonable assurance of achieving the desired control objectives, and management is required to apply its judgment in evaluating the cost-benefit relationship of possible controls and procedures.

As of December 31, 2021, we carried out an evaluation, under the supervision and with the participation of our management, including our Chief Executive Officer and our Chief Financial Officer, of the effectiveness of the design and operation of our disclosure controls and procedures. Based on the foregoing, our Chief Executive Officer and Chief Financial Officer concluded that our disclosure controls and procedures were effective and were operating at a reasonable assurance level.

#### **Inherent Limitations on Effectiveness of Controls**

Our management, including our Chief Executive Officer and Chief Financial Officer, does not expect that our disclosure controls or our internal control over financial reporting will prevent or detect all error and all fraud. A control system, no matter how well designed and operated, can provide only reasonable, not absolute, assurance that the control system's objectives will be met. The design of a control system must reflect the fact that there are resource constraints, and the benefits of controls must be considered relative to their costs. Further, because of the inherent limitations in all control systems, no evaluation of controls can provide absolute assurance that misstatements due to error or fraud will not occur or that all control issues and instances of fraud, if any, have been detected. These inherent limitations include the realities that judgments in decision-making can be faulty and that breakdowns can occur because of a simple error or mistake. Controls can also be circumvented by the individual acts of some persons, by collusion of two or more people, or by management override of the controls.

The design of any system of controls is based in part on certain assumptions about the likelihood of future events, and there can be no assurance that any design will succeed in achieving its stated goals under all potential future conditions. Projections of any evaluation of the effectiveness of controls to future periods are subject to risks. Over time, controls may become inadequate because of changes in conditions or deterioration in the degree of compliance with policies or procedures.

## Management's Annual Report on Internal Control over Financial Reporting

Our management is responsible for establishing and maintaining adequate internal control over financial reporting (as defined in Rule 13a-15(f) under the Exchange Act) to provide reasonable assurance regarding the reliability of our financial reporting and the preparation of financial statements for external purposes in accordance with GAAP and includes those policies and procedures that (i) pertain to the maintenance of records that, in reasonable detail, accurately and fairly reflect the transactions and dispositions of our assets, (ii) provide reasonable assurance that transactions are recorded as necessary to permit preparation of financial statements in accordance with GAAP, and that our receipts and expenditures are being made only in accordance with authorizations of our management and directors, and (iii) provide reasonable assurance regarding prevention or timely detection of unauthorized acquisition, use or disposition of our assets that could have a material effect on the financial statements.

Management assessed our internal control over financial reporting as of December 31, 2021. Management based its assessment on criteria established in Internal Control—Integrated Framework issued by the Committee of Sponsoring Organizations of the Treadway Commission in 2013. Management's assessment included evaluation of elements such as the design and operating effectiveness of key financial reporting controls, process documentation, accounting policies and our overall control environment.

Based on our assessment, management has concluded that our internal control over financial reporting was effective as of December 31, 2021. We reviewed the results of management's assessment and re-assessment with the Audit Committee of our Board of Directors.

Our independent registered public accounting firm, Ernst & Young LLP, independently assessed the effectiveness of the Company's internal control over financial reporting. Ernst & Young LLP has audited our financial statements included in this annual report and issued an attestation report on the effectiveness of our internal control over financial reporting as of December 31, 2021, which is set forth on the following page.

# **Changes in Internal Control over Financial Reporting**

There were no changes to our internal control over financial reporting, as defined in Rule 13a-15(f) under the Exchange Act, that occurred in the fourth quarter of 2021 that materially affected, or are reasonably likely to materially affect, our internal control over financial reporting.

# Item 9B. Other Information

None.

107

### **Report of Independent Registered Public Accounting Firm**

To the Shareholders and the Board of Directors of Sculptor Capital Management, Inc.

# **Opinion on Internal Control over Financial Reporting**

We have audited Sculptor Capital Management, Inc.'s internal control over financial reporting as of December 31, 2021, based on criteria established in Internal Control – Integrated Framework issued by the Committee of Sponsoring Organizations of the Treadway Commission (2013 framework) (the COSO criteria). In our opinion, Sculptor Capital Management, Inc. (the Company) maintained, in all material respects, effective internal control over financial reporting as of December 31, 2021, based on the COSO criteria.

We also have audited, in accordance with the standards of the Public Company Accounting Oversight Board (United States) (PCAOB), the consolidated balance sheets of the Company as of December 31, 2021 and 2020, the related consolidated statements of operations, comprehensive income (loss), changes in shareholders' equity (deficit) and cash flows for each of the three years in the period ended December 31, 2021, and the related notes and our report dated February 25, 2022 expressed an unqualified opinion thereon.

# **Basis for Opinion**

The Company's management is responsible for maintaining effective internal control over financial reporting and for its assessment of the effectiveness of internal control over financial reporting included in the accompanying Management's Annual Report on Internal Control over Financial Reporting. Our responsibility is to express an opinion on the Company's internal control over financial reporting based on our audit. We are a public accounting firm registered with the PCAOB and are required to be independent with respect to the Company in accordance with the U.S. federal securities laws and the applicable rules and regulations of the Securities and Exchange Commission and the PCAOB.

We conducted our audit in accordance with the standards of the PCAOB. Those standards require that we plan and perform the audit to obtain reasonable assurance about whether effective internal control over financial reporting was maintained in all material respects.

Our audit included obtaining an understanding of internal control over financial reporting, assessing the risk that a material weakness exists, testing and evaluating the design and operating effectiveness of internal control based on the assessed risk, and performing such other procedures as we considered necessary in the circumstances. We believe that our audit provides a reasonable basis for our opinion.

# Definition and Limitations of Internal Control Over Financial Reporting

A company's internal control over financial reporting is a process designed to provide reasonable assurance regarding the reliability of financial reporting and the preparation of financial statements for external purposes in accordance with generally accepted accounting principles. A company's internal control over financial reporting includes those policies and procedures that (1) pertain to the maintenance of records that, in reasonable detail, accurately and fairly reflect the transactions and dispositions of the assets of the company; (2) provide reasonable assurance that transactions are recorded as necessary to permit preparation of financial statements in accordance with generally accepted accounting principles, and that receipts and expenditures of the company are being made only in accordance with authorizations of management and directors of the company; and (3) provide reasonable assurance regarding prevention or timely detection of unauthorized acquisition, use, or disposition of the company's assets that could have a material effect on the financial statements.

Because of its inherent limitations, internal control over financial reporting may not prevent or detect misstatements. Also, projections of any evaluation of effectiveness to future periods are subject to the risk that controls may become inadequate because of changes in conditions, or that the degree of compliance with the policies or procedures may deteriorate.

/s/ Ernst & Young LLP

New York, New York February 25, 2022

# PART III

The information required to be disclosed in this Part III will be included in the definitive proxy statement for our 2022 annual meeting of shareholders, which we refer to as the "Proxy Statement," and is incorporated into this Part III by reference as indicated below.

# Item 10. Directors, Executive Officers and Corporate Governance

The information required by this item will be included in our Proxy Statement and is incorporated herein by reference. We will file such Proxy Statement with the SEC pursuant to Regulation 14A within 120 days after our fiscal year ended December 31, 2021.

Pursuant to Item 401(b) of Regulation S-K, the information required under this Item 10 pertaining to our executive officers is reported in "Item 1. Business—Information About Our Executive Officers," included in this annual report.

We have adopted a Code of Business Conduct and Ethics applicable to all our directors, officers and employees. Our Code of Business Conduct and Ethics is posted in the "Investor Relations" section of our website (*www.sculptor.com*). We will provide printed copies of our code free of charge on written request to us at Sculptor Capital Management, Inc., 9 West 57th Street, New York, New York 10019, Attention: Office of the Secretary. We intend to disclose any amendments to, or waivers from, provisions of our code that applies to our principal executive officer, principal financial officer, principal accounting officer or controller, or any person performing in similar functions, on our website promptly following the date of such amendment or waiver.

### **Item 11. Executive Compensation**

The information required by this item will be included in our Proxy Statement and is incorporated herein by reference. We will file such Proxy Statement with the SEC pursuant to Regulation 14A within 120 days after our fiscal year ended December 31, 2021.

The "Compensation Committee Report" contained in our Proxy Statement shall not be deemed "soliciting material" or "filed" with the SEC or otherwise subject to the liabilities of Section 18 of the Exchange Act, nor shall it be deemed incorporated by reference in any filing under the Securities Act or the Exchange Act, except to the extent we specifically request that such information be treated as soliciting material or specifically incorporate such information by reference into a document filed under the Securities Act or the Exchange Act.

### Item 12. Security Ownership of Certain Beneficial Owners and Management and Related Stockholder Matters

The information required by this item will be included in our Proxy Statement and is incorporated herein by reference. We will file such Proxy Statement with the SEC pursuant to Regulation 14A within 120 days after our fiscal year ended December 31, 2021.

## Item 13. Certain Relationships and Related Transactions, and Director Independence

The information required by this item will be included in our Proxy Statement and is incorporated herein by reference. We will file such Proxy Statement with the SEC pursuant to Regulation 14A within 120 days after our fiscal year ended December 31, 2021.

# Item 14. Principal Accountant Fees and Services

The information required by this item will be included in our Proxy Statement and is incorporated herein by reference. We will file such Proxy Statement with the SEC pursuant to Regulation 14A within 120 days after our fiscal year ended December 31, 2021.

# PART IV

# Item 15. Exhibits and Financial Statement Schedules

- 1. The financial statements included in this annual report are listed on page F-1.
- 2. Financial statement schedules:

None.

3. Exhibits included or incorporated by reference herein:

See Exhibit Index on the following page.

# Item 16. Form 10-K Summary

None.

# Exhibit Index

Exhibit No.	Description
<u>2.1</u> **	Agreement and Plan of Merger, dated as of February 7, 2019, by and between OZ Management LP and Orion Merger Sub 1 LP, incorporated herein by reference to Exhibit 2.1 of our Current Report on Form 8-K, filed on February 11, 2019.
<u>2.2</u> **	Agreement and Plan of Merger, dated as of February 7, 2019, by and between OZ Advisors LP and Orion Merger Sub II LP, incorporated herein by reference to Exhibit 2.2 of our Current Report on Form 8-K, filed on February 11, 2019.
<u>2.3</u> **	Agreement and Plan of Merger, dated as of February 7, 2019, by and between OZ Advisors II LP and Orion Merger Sub III LP, incorporated herein by reference to Exhibit 2.3 of our Current Report on Form 8-K, filed on February 11, 2019.
<u>2.4</u>	Agreement and Plan of Merger, dated as of April 1, 2019, by and between Och-Ziff Holding Corporation and Och-Ziff Holding LLC, incorporated herein by reference to Exhibit 2.1 of our Current Report on Form 8-K, filed on April 2, 2019.
<u>3.1</u>	Restated Certificate of Incorporation of Sculptor Capital Management, Inc., dated as of November 5, 2019, incorporated herein by reference to Exhibit 3.1 of our Quarterly Report on Form 10-Q filed on November 7, 2019.
<u>3.2</u>	Amended and Restated By-Laws of Sculptor Capital Management, Inc., effective as of September 12, 2019, incorporated herein by reference to Exhibit 3.2 of our Current Report on Form 8-K, filed on August 30, 2019.
<u>4.1</u>	Specimen of Class A Specimen Share Certificate (included in Exhibit 3.2).
<u>4.2</u>	Class B Shareholders Agreement by and among Och-Ziff Capital Management Group LLC and the Class B Shareholders, dated as of November 13, 2007, incorporated herein by reference to Exhibit 4.2 of our Annual Report on Form 10-K for the year ended December 31, 2007, filed on March 26, 2008.
<u>4.3</u>	Registration Rights Agreement by and among Och-Ziff Capital Management Group LLC and DIC Sahir Limited, dated as of November 19, 2007, incorporated herein by reference to Exhibit 4.4 of our Annual Report on Form 10-K for the year ended December 31, 2007, filed on March 26, 2008.
<u>4.4</u>	Indenture, dated as of November 20, 2014, among Och-Ziff Finance Co. LLC, the Guarantors party thereto and Wilmington Trust, National Association, as trustee, incorporated herein by reference to Exhibit 4.1 of our Current Report on Form 8-K, filed on November 20, 2014.
<u>4.5</u>	First Supplemental Indenture, dated as of November 20, 2014, among Och-Ziff Finance Co. LLC, the Guarantors party thereto and Wilmington Trust, National Association, as trustee, incorporated herein by reference to Exhibit 4.2 of our Current Report on Form 8-K, filed on November 20, 2014.
<u>4.6</u>	Form of 4.500% Senior Note due 2019 (included in Exhibit 4.5 hereto).
<u>4.7</u>	Second Amended and Restated Registration Rights Agreement of Och-Ziff Capital Management Group LLC, dated as of February 7, 2019, by and among Och-Ziff Capital Management Group LLC and the Covered Persons, incorporated herein by reference to Exhibit 10.7 of our Current Report on Form 8-K, filed on February 11, 2019.
<u>4.8</u>	OZ Management LP Unit Designation of the Preferences and Relative, Participating, Optional, and Other Special Rights, Powers and Duties of Class A Cumulative Preferred Units, dated as of February 7, 2019, by and among OZ Management LP, Och-Ziff Holding Corporation and Och-Ziff Capital Management Group LLC, incorporated herein by reference to Exhibit 4.1 of our Current Report on Form 8-K, filed on February 11, 2019.
<u>4.9</u>	OZ Advisors LP Unit Designation of the Preferences and Relative, Participating, Optional, and Other Special Rights, Powers and Duties of Class A Cumulative Preferred Units, dated as of February 7, 2019, by and among OZ Advisors LP, Och-Ziff Holding Corporation and Och-Ziff Capital Management Group LLC, incorporated herein by reference to Exhibit 4.2 of our Current Report on Form 8-K, filed on February 11, 2019.

Exhibit No.	Description
<u>4.10</u>	OZ Advisors II LP Unit Designation of the Preferences and Relative, Participating, Optional, and Other Special Rights, Powers and Duties of Class A Cumulative Preferred Units, dated as of February 7, 2019, by and among OZ Advisors II LP, Och-Ziff Holding LLC and Och-Ziff Capital Management Group LLC, incorporated herein by reference to Exhibit 4.3 of our Current Report on Form 8-K, filed on February 11, 2019.
<u>4.10.1</u>	Amendment to OZ Advisors II LP Unit Designation of the Preferences and Relative, Participating, Optional, and Other Special Rights, Powers and Duties of Class A Cumulative Preferred Units, dated as of April 1, 2019, by and between Och-Ziff Capital Management Group LLC and Och-Ziff Holding LLC, incorporated herein by reference to Exhibit 4.1 of our Current Report on Form 8-K, filed on April 2, 2019.
<u>4.11</u>	Senior Subordinated Term Loan and Guaranty Agreement, dated as of February 7, 2019, by and among OZ Management LP, OZ Advisors LP, OZ Advisors II LP, as borrowers, the lenders party thereto and Wilmington Trust, N.A., as administrative agent, incorporated herein by reference to Exhibit 4.4 of our Current Report on Form 8-K, filed on February 11, 2019.
<u>4.12</u>	Description of Capital Stock Registered Under Section 12 of Exchange Act, incorporated by reference to Exhibit 4.12 of our Annual Report on Form 10-K/A, filed on February 25, 2020.
<u>4.13</u>	Form of Indenture, incorporated herein by reference to Exhibit 4.7 of our Registration Statement on Form S-3, filed on May 18, 2020 (File No. 333-238477).
<u>4.14</u>	Sculptor Capital Management, Inc. Warrant to Purchase Class A Common Stock, incorporated by reference to Exhibit 4.1 of our Current Report on Form 8-K, filed on November 13, 2020.
<u>4.15</u>	Sculptor Capital Management, Inc. Warrant to Purchase Class A Common Stock or Receive Cash Equivalent Amounts, incorporated by reference to Exhibit 4.2 of our Current Report on Form 8-K, filed on November 13, 2020.
<u>10.1</u>	Amended and Restated Tax Receivable Agreement by and among inter alia Och-Ziff Capital Management Group LLC, Oz Holding Corp., Oz Holding LLC, OZ Management LP, OZ Advisors LP, and OZ Advisors II LP, dated as of January 12, 2009, incorporated herein by reference to Exhibit 10.3 of our Annual Report on Form 10-K for the year ended December 31, 2008, filed on March 12, 2009.
<u>10.1.1</u>	Amendment to Tax Receivable Agreement, dated as of September 29, 2016, by and among inter alia Och-Ziff Capital Management Group LLC, Och-Ziff Holding Corp., Och-Ziff Holding LLC, OZ Management LP, OZ Advisors LP, and OZ Advisors II LP, incorporated herein by reference to Exhibit 10.1 of our Current Report on Form 8-K, filed on September 29, 2016.
<u>10.1.2</u>	Amendment, dated as of February 7, 2019, to the First Amended and Restated Tax Receivable Agreement, dated as of January 12, 2009, by and among Och-Ziff Capital Management Group LLC, Och-Ziff Holding Corporation, Och-Ziff Holding LLC, OZ Management LP, OZ Advisors LP and OZ Advisors II LP, incorporated herein by reference to Exhibit 10.9 of our Current Report on Form 8-K, filed on February 11, 2019.
<u>10.2+</u>	Och-Ziff Capital Management Group LLC Amended and Restated 2007 Equity Incentive Plan, incorporated herein by reference to Exhibit 10.1 of our Registration Statement on Form S-8, filed on November 12, 2008 (File No. 333-155315).
<u>10.3+</u>	Form of Class A Restricted Share Unit Award Agreement Under the Och-Ziff Capital Management Group LLC 2013 Incentive Plan (for the Independent Directors), amended as of October 29, 2015, incorporated herein by reference to Exhibit 10.13 of our Annual Report on Form 10-K for the year ended December 31, 2015, filed on February 11, 2016.
<u>10.4+</u>	The Och-Ziff Capital Management Group LLC 2012 Partner Incentive Plan, approved as of August 1, 2012, incorporated herein by reference to Exhibit 10.1 of our Current Report on Form 8-K, filed on August 2, 2012.
<u>10.5+</u>	The Och-Ziff Capital Management Group LLC 2013 Incentive Plan, incorporated herein by reference to Exhibit 10.1 of our Current Report on Form 8-K, filed on May 8, 2013.
<u>10.5.1+</u>	Amendment to The Och-Ziff Capital Management LLC 2013 Incentive Plan, effective May 9, 2017, incorporated berein by reference to Exhibit 10.1 of our Current Report on Form 8-K filed May 9, 2017

Exhibit No.	Description
<u>10.5.2+</u>	Second Amendment to Och-Ziff Capital Management Group LLC 2013 Incentive Plan, dated as of February 7, 2019, incorporated herein by reference to Exhibit 10.16 of our Current Report on Form 8-K, filed on February 11, 2019.
<u>10.6</u>	Credit and Guaranty Agreement, dated as of November 20, 2014, among OZ Management LP, as borrower, OZ Advisors LP, OZ Advisors II LP and Och-Ziff Finance Co. LLC, as guarantors, the lenders party thereto, JPMorgan Chase Bank, N.A., as administrative agent, Goldman Sachs Bank USA, as syndication agent, and J.P. Morgan Securities LLC and Goldman Sachs Bank USA, as joint lead arrangers and joint bookrunners, incorporated herein by reference to Exhibit 10.1 of our Current Report on Form 8-K, filed on November 20, 2014.
<u>10.6.1</u>	Amendment No. 1 to Credit and Guaranty Agreement, dated as of December 29, 2015, among OZ Management LP, as borrower, OZ Advisors LP, OZ Advisors II LP and Och-Ziff Finance Co. LLC, as guarantors, the lenders party thereto, JPMorgan Chase Bank, N.A., as administrative agent, incorporated herein by reference to Exhibit 10.18 of our Annual Report on Form 10-K for the year ended December 31, 2015, filed on February 11, 2016.
<u>10.6.2</u>	Amendment No. 2 to Credit and Guaranty Agreement, dated as of June 13, 2017, among OZ Management LP, as borrower, OZ Advisors LP, OZ Advisors II LP and Och-Ziff Finance Co. LLC, as guarantors, the lenders party thereto, JPMorgan Chase Bank, N.A., as administrative agent, incorporated herein by reference to Exhibit 10.1 of our Quarterly Report on Form 10-Q, filed on August 2, 2017.
<u>10.7</u>	Securities Purchase Agreement, dated September 29, 2016, by and among OZ Management LP, OZ Advisors LP, OZ Advisors II LP and the Purchasers party thereto, incorporated herein by reference to Exhibit 10.1 of our Current Report on Form 8-K, filed on September 29, 2016.
<u>10.8</u>	Plea Agreement, dated as of September 29, 2016, by and among OZ Africa Management GP, LLC, the U.S. Department of Justice and the U.S. Attorney's Office for the Eastern District of New York, incorporated herein by reference to Exhibit 10.3 of our Quarterly Report on Form 10-Q, filed on November 2, 2016.
<u>10.9</u>	Deferred Prosecution Agreement, dated as of September 29, 2016, by and among Och-Ziff Capital Management Group LLC, the U.S. Department of Justice and the U.S. Attorney's Office for the Eastern District of New York, incorporated herein by reference to Exhibit 10.4 of our Quarterly Report on Form 10-Q, filed on November 2, 2016.
<u>10.9.1</u>	Amendment to Deferred Prosecution Agreement, dated as of January 23, 2020, by and among Sculptor Capital Management, Inc., the U.S. Department of Justice and the U.S. Attorney's Office for the Eastern District of New York, incorporated herein by reference to Exhibit 10.1 of our Current Report on Form 8-K, filed January 23, 2020.
<u>10.9.2</u>	Second Amendment to the Deferred Prosecution Agreement, dated as of November 3, 2020, by and among Sculptor Capital Management, Inc., the U.S. Department of Justice and the U.S. Attorney's Office for the Eastern District of New York, incorporated herein by reference to Exhibit 10.3 of our Quarterly Report on Form 10-Q, filed on November 9, 2020.
<u>10.10</u>	Order Instituting Administrative and Cease-and-Desist Proceedings pursuant to Section 21C of the Securities Exchange Act of 1934 and Sections 203(e) and (k) of the Investment Advisers Act of 1940, dated as of September 29, 2016, between Och-Ziff Capital Management Group LLC, et. al and the U.S. Securities and Exchange Commission, incorporated herein by reference to Exhibit 10.5 of our Quarterly Report on Form 10-Q, filed on November 2, 2016.
<u>10.11+</u>	Partner Agreement between OZ Management LP and James Levin, dated as of November 10, 2010, incorporated herein by reference to Exhibit 10.2 of our Quarterly Report on Form 10-Q, filed on May 2, 2014.
<u>10.12+</u>	Partner Agreement between OZ Advisors LP and James Levin, dated as of November 10, 2010, incorporated herein by reference to Exhibit 10.3 of our Quarterly Report on Form 10-Q, filed on May 2, 2014.
<u>10.13+</u>	Partner Agreement between OZ Advisors II LP and James Levin, dated as of November 10, 2010, incorporated herein by reference to Exhibit 10.4 of our Quarterly Report on Form 10-Q, filed on May 2, 2014.
<u>10.14+</u>	Partner Agreement between OZ Management LP and James Levin, dated as of June 22, 2011, incorporated herein by reference to Exhibit 10.5 of our Quarterly Report on Form 10-Q, filed on May 2, 2014.
<u>10.15+</u>	Partner Agreement between OZ Advisors LP and James Levin, dated as of June 22, 2011, incorporated herein by reference to Exhibit 10.6 of our Quarterly Report on Form 10-Q, filed on May 2, 2014.
<u>10.16+</u>	Partner Agreement between OZ Advisors II LP and James Levin, dated as of June 22, 2011, incorporated herein by reference to Exhibit 10.7 of our Quarterly Report on Form 10-Q. filed on May 2, 2014.

Exhibit No.	Description
<u>10.17+</u>	Partner Agreement between OZ Management LP and James Levin, dated as of December 13, 2011, incorporated herein by reference to Exhibit 10.8 of our Quarterly Report on Form 10-Q, filed on May 2, 2014.
<u>10.18+</u>	Partner Agreement between OZ Advisors LP and James Levin, dated as of December 13, 2011, incorporated herein by reference to Exhibit 10.9 of our Quarterly Report on Form 10-Q, filed on May 2, 2014.
<u>10.19+</u>	Partner Agreement between OZ Advisors II LP and James Levin, dated as of December 13, 2011, incorporated herein by reference to Exhibit 10.10 of our Quarterly Report on Form 10-Q, filed on May 2, 2014.
<u>10.20+</u>	Partner Agreement between OZ Management LP and James Levin, dated as of January 28, 2013, incorporated herein by reference to Exhibit 10.11 of our Quarterly Report on Form 10-Q, filed on May 2, 2014.
<u>10.21+</u>	Partner Agreement between OZ Advisors LP and James Levin, dated as of January 28, 2013, incorporated herein by reference to Exhibit 10.12 of our Quarterly Report on Form 10-Q, filed on May 2, 2014.
<u>10.22+</u>	Partner Agreement between OZ Advisors II LP and James Levin, dated as of January 28, 2013, incorporated herein by reference to Exhibit 10.13 of our Quarterly Report on Form 10-Q, filed on May 2, 2014.
<u>10.23+</u>	Och-Ziff Deferred Cash Interest Plan, incorporated herein by reference to Exhibit 10.39 of our Annual Report on Form 10-K for the year ended December 31, 2016, filed on March 1, 2017.
<u>10.24+</u>	Partner Agreement between OZ Management LP and James Levin, dated as of February 14, 2017, incorporated herein by reference to Exhibit 10.1 of our Quarterly Report on Form 10-Q, filed on May 2, 2017.
<u>10.25+</u>	Partner Agreement between OZ Advisors LP and James Levin, dated as of February 14, 2017, incorporated herein by reference to Exhibit 10.2 of our Quarterly Report on Form 10-Q, filed on May 2, 2017.
<u>10.26+</u>	Partner Agreement between OZ Advisors II LP and James Levin, dated as of February 14, 2017, incorporated herein by reference to Exhibit 10.3 of our Quarterly Report on Form 10-Q, filed on May 2, 2017.
<u>10.27+</u>	Class P Exchange Agreement by and among the Och-Ziff Capital Management Group LLC, Och-Ziff Corp, Och- Ziff Holding, OZ Management, OZ Advisors, OZ Advisors II, and the Och-Ziff Limited Partners, effective as of March 1, 2017, incorporated herein by reference to Exhibit 10.7 of our Quarterly Report on Form 10-Q, filed on May 2, 2017.
<u>10.28+</u>	Relinquishment Agreement among Och-Ziff Holding Corporation, Och-Ziff Holding LLC, Daniel S. Och, the Family Trust created under Article IV of the Daniel S. Och 2014 Descendants' Trust Agreement, the Family Trust created under Article III of the Jane C. Och 2011 Descendants' Trust Agreement and the Family Trust created under Article IV of the Och Children's Trust 2012 Agreement, effective as of March 1, 2017, incorporated herein by reference to Exhibit 10.8 of our Quarterly Report on Form 10-Q, filed on May 2, 2017.
<u>10.29+</u>	Partner Agreement between OZ Management LP and Wayne Cohen, dated as of November 10, 2010, incorporated herein by reference to Exhibit 10.9 of our Quarterly Report on Form 10-Q, filed on May 2, 2017.
<u>10.30+</u>	Partner Agreement between OZ Advisors LP and Wayne Cohen, dated as of November 10, 2010, incorporated herein by reference to Exhibit 10.10 of our Quarterly Report on Form 10-Q, filed on May 2, 2017.
<u>10.31+</u>	Partner Agreement between OZ Advisors II LP and Wayne Cohen, dated as of November 10, 2010, incorporated herein by reference to Exhibit 10.11 of our Quarterly Report on Form 10-Q, filed on May 2, 2017.
<u>10.32+</u>	Partner Agreement between OZ Management LP and Wayne Cohen, dated as of June 22, 2011, incorporated herein by reference to Exhibit 10.12 of our Quarterly Report on Form 10-Q, filed on May 2, 2017.
<u>10.33+</u>	Partner Agreement between OZ Advisors LP and Wayne Cohen, dated as of June 22, 2011, incorporated herein by reference to Exhibit 10.13 of our Quarterly Report on Form 10-Q, filed on May 2, 2017.
<u>10.34+</u>	Partner Agreement between OZ Advisors II LP and Wayne Cohen, dated as of June 22, 2011, incorporated herein by reference to Exhibit 10.14 of our Quarterly Report on Form 10-Q, filed on May 2, 2017.

Exhibit No.	Description
<u>10.35+</u>	Partner Agreement between OZ Management LP and Wayne Cohen, dated as of December 13, 2011, incorporated herein by reference to Exhibit 10.15 of our Quarterly Report on Form 10-Q, filed on May 2, 2017.
<u>10.36+</u>	Partner Agreement between OZ Advisors LP and Wayne Cohen, dated as of December 13, 2011, incorporated herein by reference to Exhibit 10.16 of our Quarterly Report on Form 10-Q, filed on May 2, 2017.
<u>10.37+</u>	Partner Agreement between OZ Advisors II LP and Wayne Cohen, dated as of December 13, 2011, incorporated herein by reference to Exhibit 10.17 of our Quarterly Report on Form 10-Q, filed on May 2, 2017.
<u>10.38+</u>	Partner Agreement between OZ Management LP and Wayne Cohen, dated as of April 15, 2013, incorporated herein by reference to Exhibit 10.18 of our Quarterly Report on Form 10-Q, filed on May 2, 2017.
<u>10.39+</u>	Partner Agreement between OZ Advisors LP and Wayne Cohen, dated as of April 15, 2013, incorporated herein by reference to Exhibit 10.19 of our Quarterly Report on Form 10-Q, filed on May 2, 2017.
<u>10.40+</u>	Partner Agreement between OZ Advisors II LP and Wayne Cohen, dated as of April 15, 2013, incorporated herein by reference to Exhibit 10.20 of our Quarterly Report on Form 10-Q, filed on May 2, 2017.
<u>10.41+</u>	Partner Agreement between OZ Management LP and Wayne Cohen, dated as of February 22, 2017, incorporated herein by reference to Exhibit 10.21 of our Quarterly Report on Form 10-Q, filed on May 2, 2017.
<u>10.42+</u>	Partner Agreement between OZ Advisors LP and Wayne Cohen, dated as of February 22, 2017, incorporated herein by reference to Exhibit 10.22 of our Quarterly Report on Form 10-Q, filed on May 2, 2017.
<u>10.43+</u>	Partner Agreement between OZ Advisors II LP and Wayne Cohen, dated as of February 22, 2017, incorporated herein by reference to Exhibit 10.23 of our Quarterly Report on Form 10-Q, filed on May 2, 2017.
<u>10.44+</u>	Employment Agreement between OZ Management LP and Robert Shafir, dated as of January 27, 2018, incorporated herein by reference of Exhibit 10.65 of our Annual Report on Form 10-K for the year ended December 31, 2017, filed on February 23, 2018.
<u>10.45+</u>	Och-Ziff Deferred Cash Interest Plan for Employees, incorporated herein by reference to Exhibit 10.66 of our Annual Report on Form 10-K for the year ended December 31, 2017, filed on February 23, 2018.
<u>10.46+</u>	Partner Agreement between OZ Management LP and James Levin, dated as of February 16, 2018 and effective January 1, 2018, incorporated herein by reference to Exhibit 10.1 of our Quarterly Report on Form 10-Q for the period ended March 31, 2018 filed on May 2, 2018.
<u>10.47+</u>	Partner Agreement between OZ Advisors LP and James Levin, dated as of February 16, 2018 and effective January 1, 2018, incorporated herein by reference to Exhibit 10.2 of our Quarterly Report on Form 10-Q for the period ended March 31, 2018 filed on May 2, 2018.
<u>10.48+</u>	Partner Agreement between OZ Advisor II LP and James Levin, dated as of February 16, 2018 and effective January 1, 2018, incorporated herein by reference to Exhibit 10.3 of our Quarterly Report on Form 10-Q for the period ended March 31, 2018 filed on May 2, 2018.
<u>10.49+</u>	Partner Agreement between OZ Management LP and Rob Shafir, dated as of March 6, 2018, incorporated herein by reference to Exhibit 10.4 of our Quarterly Report on Form 10-Q for the period ended March 31, 2018 filed on May 2, 2018.
<u>10.50+</u>	Partner Agreement between OZ Advisors LP and Rob Shafir, dated as of March 6, 2018, incorporated herein by reference to Exhibit 10.5 of our Quarterly Report on Form 10-Q for the period ended March 31, 2018 filed on May 2, 2018.
<u>10.51+</u>	Partner Agreement between OZ Advisors II LP and Rob Shafir, dated as of March 6, 2018, incorporated herein by reference to Exhibit 10.6 of our Quarterly Report on Form 10-Q for the period ended March 31, 2018 filed on May 2, 2018.
<u>10.52+</u>	Cancellation, Reallocation and Grant Agreement, dated as of March 28, 2018, incorporated herein by reference to Exhibit 10.7 of our Quarterly Report on Form 10-Q for the period ended March 31, 2018 filed on May 2, 2018.

Exhibit No.	Description
<u>10.53+</u>	The 2018 Partner Incentive Pool, incorporated herein by reference Exhibit 10.1 of our Quarterly Report on Form 10-Q for the period ended June 30, 2018 filed on August 2, 2018.
<u>10.54+</u>	Partner Agreement between OZ Management LP and Thomas Sipp, dated July 19, 2018 and effective May 3, 2018, incorporated herein by reference Exhibit 10.4 of our Quarterly Report on Form 10-Q for the period ended June 30, 2018 filed on August 2, 2018.
<u>10.55+</u>	Partner Agreement between OZ Advisors LP and Thomas Sipp, dated July 19, 2018, effective May 3, 2018, incorporated herein by reference Exhibit 10.5 of our Quarterly Report on Form 10-Q for the period ended June 30, 2018 filed on August 2, 2018.
<u>10.56+</u>	Partner Agreement between OZ Management Advisors II LP and Thomas Sipp, dated July 19, 2018, and effective May 3, 2018, incorporated herein by reference Exhibit 10.6 of our Quarterly Report on Form 10-Q for the period ended June 30, 2018 filed on August 2, 2018.
<u>10.57+</u>	First Amendment to the Omnibus Agreement Between Thomas Sipp and OZ Management LP, OZ Advisors LP and OZ Advisors II LP, dated July 10, 2019, incorporated herein by reference to Exhibit 10.2 of our Quarterly Report on Form 10-Q filed on August 6, 2019.
<u>10.58+</u>	CFO Sign-on RSU Agreement between OZ Management LP and Thomas Sipp, dated as of July 19, 2018, incorporated herein by reference Exhibit 10.7 of our Quarterly Report on Form 10-Q for the period ended June 30, 2018 filed on August 2, 2018.
<u>10.59</u>	Letter Agreement (including Term Sheet attached as Exhibit A), dated January 27, 2018, incorporated herein by reference Exhibit 10.1 of our Current Report on Form 8-K, filed on January 30, 2018.
<u>10.60</u>	Credit and Guaranty Agreement, dated as of April 10, 2018, among OZ Management LP, as borrower, OZ Advisors LP and OZ Advisors II LP, as guarantors, the lenders party thereto and JPMorgan Chase Bank, N.A., as administrative agent, incorporated herein by reference to Exhibit 10.1 of our Current Report on Form 8-K, filed on April 10, 2018.
<u>10.60.1</u>	Amendment No. 1, dated as of February 7, 2019, to the Credit and Guaranty Agreement, dated April 10, 2018, by and among OZ Management LP, as borrower, OZ Advisors LP and OZ Advisors II LP, as guarantors, the lenders party thereto and JPMorgan Chase Bank, N.A., as administrative agent, incorporated herein by reference to Exhibit 10.8 of our Current Report on Form 8-K, filed on February 11, 2019.
<u>10.61</u>	Letter Agreement (including Term Sheet attached as Exhibit A), dated December 5, 2018, incorporated herein by reference to Exhibit 10.1 of our Current Report on Form 8-K, filed on December 6, 2018.
<u>10.61.1</u>	Amendment to the Letter Agreement and Term Sheet, dated January 14, 2019, by and between Och-Ziff Capital Management Group LLC and Daniel S. Och, incorporated herein by reference to Exhibit 10.1 of our Current Report on Form 8-K, filed on January 14, 2019.
<u>10.61.2</u>	Amendment No. 2 to the Letter Agreement and Term Sheet, dated January 31, 2019, by and between Och-Ziff Capital Management Group LLC and Daniel S. Och, incorporated herein by reference to Exhibit 10.1 of our Current Report on Form 8-K, filed on February 1, 2019.
<u>10.61.3</u>	Amendment No. 3 to the Letter Agreement and Term Sheet, dated February 6, 2019, by and between Och-Ziff Capital Management Group LLC and Daniel S. Och, incorporated herein by reference to Exhibit 10.1 of our Current Report on Form 8-K, filed on February 7, 2019.
<u>10.62</u>	Amended and Restated Agreement of Limited Partnership of OZ Management LP, dated as of February 7, 2019, by and among Och-Ziff Holding Corporation, the Limited Partners and Och-Ziff Capital Management Group LLC, incorporated herein by reference to Exhibit 10.1 of our Current Report on Form 8-K, filed on February 11, 2019.
<u>10.62.1</u>	First Amendment to Amended and Restated Agreement of Limited Partnership of OZ Management LP, effective as of September 12, 2019, incorporated herein by reference to Exhibit 10.3 of our Current Report on Form 8-K, filed on August 30, 2019.
<u>10.63</u>	Amended and Restated Agreement of Limited Partnership of OZ Advisors LP, dated as of February 7, 2019, by and among Och-Ziff Holding Corporation, the Limited Partners and Och-Ziff Capital Management Group LLC, incorporated herein by reference to Exhibit 10.2 of our Current Report on Form 8-K, filed on February 11, 2019.

Exhibit No.	Description
<u>10.63.1</u>	First Amendment to Amended and Restated Agreement of Limited Partnership of OZ Advisors LP, effective as of September 12, 2019, incorporated herein by reference to Exhibit 10.4 of our Current Report on Form 8-K, filed on August 30, 2019.
<u>10.64</u>	Amended and Restated Agreement of Limited Partnership of OZ Advisors II LP, dated as of February 7, 2019, by and among Och-Ziff Holding Corporation, the Limited Partners and Och-Ziff Capital Management Group LLC, incorporated herein by reference to Exhibit 10.3 of our Current Report on Form 8-K, filed on February 11, 2019.
<u>10.64.1</u>	First Amendment to Amended and Restated Agreement of Limited Partnership of OZ Advisors II LP, effective as of September 12, 2019, incorporated herein by reference to Exhibit 10.5 of our Current Report on Form 8-K, filed on August 30, 2019.
<u>10.65+</u>	Robert Shafir Distribution Holiday Agreement, dated as of February 7, 2019, by and between Robert Shafir and Och-Ziff Capital Management Group LLC, incorporated herein by reference to Exhibit 10.4 of our Current Report on Form 8-K, filed on February 11, 2019.
<u>10.66+</u>	Form of Independent Director Distribution Holiday Agreement, dated as of February 7, 2019, incorporated herein by reference to Exhibit 10.5 of our Current Report on Form 8-K, filed on February 11, 2019.
<u>10.67</u>	Amended and Restated Exchange Agreement, dated as of February 7, 2019, by and among Och-Ziff Capital Management Group LLC, Och-Ziff Holding Corporation, Och-Ziff Holding LLC, OZ Management LP, OZ Advisors LP, OZ Advisors II LP and the Och-Ziff Limited Partners and Class B Shareholders, incorporated herein by reference to Exhibit 10.6 of our Current Report on Form 8-K, filed on February 11, 2019.
<u>10.68+</u>	Governance Agreement, dated as of February 7, 2019, among Och-Ziff Capital Management Group LLC, Och- Ziff Holding Corporation, Och-Ziff Holding LLC, OZ Management LP, OZ Advisors LP, OZ Advisors II LP and Daniel S. Och, incorporated herein by reference to Exhibit 10.10 of our Current Report on Form 8-K, filed on February 11, 2019.
<u>10.69</u>	Form of Recapitalization Consent, incorporated herein by reference to Exhibit 10.11 of our Current Report on Form 8-K, filed on February 11, 2019.
<u>10.70+</u>	Omnibus Agreement, dated as of February 7, 2019, by and among Wayne Cohen, OZ Management LP, OZ Advisors LP and OZ Advisors II LP, incorporated herein by reference to Exhibit 10.12 of our Current Report on Form 8-K, filed on February 11, 2019.
<u>10.71+</u>	Omnibus Agreement, dated as of February 7, 2019, by and among James Levin, OZ Management LP, OZ Advisors LP and OZ Advisors II LP, incorporated herein by reference to Exhibit 10.13 of our Current Report on Form 8-K, filed on February 11, 2019.
<u>10.72+</u>	Omnibus Agreement, dated as of February 7, 2019, by and among David Levine, OZ Management LP, OZ Advisors LP and OZ Advisors II LP, incorporated herein by reference to Exhibit 10.14 of our Current Report on Form 8-K, filed on February 11, 2019.
<u>10.73+</u>	Omnibus Agreement, dated as of February 7, 2019, by and among Thomas Sipp, OZ Management LP, OZ Advisors LP and OZ Advisors II LP, incorporated herein by reference to Exhibit 10.15 of our Current Report on Form 8-K, filed on February 11, 2019.
<u>10.74+</u>	Form of Class E Common Unit Award Agreement, dated as of February 7, 2019, incorporated herein by reference to Exhibit 10.17 of our Current Report on Form 8-K, filed on February 11, 2019.
<u>10.75</u>	Form of Indemnification Agreement, incorporated herein by reference to Exhibit 10.7 of our Quarterly Report on Form 10-Q filed on November 7, 2019.
<u>10.76</u>	Amended and Restated Certificate of Incorporation of Och-Ziff Holding Corporation dated May 28, 2019, incorporated herein by reference to Exhibit 10.1 of our Quarterly Report on Form 10-Q filed on August 6, 2019.
<u>10.76.1</u>	Certificate of Amendment to the Amended and Restated Certificate of Incorporation of Och-Ziff Holding Corporation, effective as of September 12, 2019, incorporated herein by reference to Exhibit 10.1 of our Current Report on Form 8-K, filed on August 30, 2019.
<u>10.77</u>	Second Amended and Restated By-Laws of Sculptor Capital Holding Corporation, effective as of September 12, 2019, incorporated herein by reference to Exhibit 10.2 of our Current Report on Form 8-K, filed on August 30, 2019.

Exhibit No.	Description
<u>10.78+</u>	Amended and Restated Partner Agreement between OZ Management LP and David Levine, dated as of June 2, 2017, incorporated herein by reference to Exhibit 10.1 of our Quarterly Report on Form 10-Q, filed on May 7, 2020.
<u>10.79+</u>	Amended and Restated Partner Agreement between OZ Advisors LP and David Levine, dated as of June 2, 2017, incorporated herein by reference to Exhibit 10.2 of our Quarterly Report on Form 10-Q, filed on May 7, 2020.
<u>10.80+</u>	Amended and Restated Partner Agreement between OZ Advisors LP II and David Levine, dated as of June 2, 2017, incorporated herein by reference to Exhibit 10.3 of our Quarterly Report on Form 10-Q, filed on May 7, 2020.
<u>10.81+</u>	Partner Agreement Between Sculptor Capital LP and Thomas Sipp dated as of November 8, 2020
<u>10.82+</u>	Partner Agreement Between Sculptor Capital Advisors LP and Thomas Sipp dated as of November 8,2020
<u>10.83+</u>	Partner Agreement Between Sculptor Capital Advisors II LP and Thomas Sipp dated as of November 8,2020
10.84+	Partner Agreement Between Sculptor Capital LP and Dava Ritchea, effective January 11, 2021
<u>10.85+</u>	Partner Agreement Between Sculptor Capital Advisors LP and Dava Ritchea, effective January 11, 2021
<u>10.86+</u>	Partner Agreement Between Sculptor Capital Advisors II LP and Dava Ritchea, effective January 11, 2021
<u>10.87+</u>	Amendment to Partner Agreement, by and among James Levin, Sculptor Capital Management, Inc., Sculptor Capital LP, Sculptor Capital Advisors LP and Sculptor Capital Advisors II LP, dated as of June 9, 2020, incorporated herein by reference to Exhibit 10.1 of our Current Report on Form 8-K, filed on June 10, 2020.
<u>10.88</u>	Settlement Agreement and Full and Final Release of All Claims, dated September 17, 2020, by and among OZ Africa Management GP, LLC and certain former shareholders of Africa Resources Ltd., incorporated herein by reference to Exhibit 10.1 of our Current Report on Form 8-K, filed on September 23, 2020.
<u>10.89</u>	Credit and Guaranty Agreement, dated as of September 25, 2020, among Sculptor Capital LP, as borrower, Sculptor Capital Advisors LP, Sculptor Capital Advisors II LP and the other guarantors party thereto from time to time, the lenders party thereto from time to time and Delaware Life Insurance Company, as administrative agent, incorporated herein by reference to Exhibit 10.1 of our Current Report on Form 8-K, filed on September 25, 2020.
<u>10.90</u>	Board Representation Agreement, dated as of November 13, 2020 by and among the Sculptor Capital Management, Inc. and Delaware Life Insurance Company, incorporated by reference to Exhibit 10.1 of our Current Report on Form 8-K, filed on November 13, 2020.
<u>10.91+</u>	Second Amendment to Partner Agreement between each of Sculptor Capital LP, Sculptor Capital Advisors LP and Sculptor Capital Advisors II LP, and James Levin, dated January 29, 2021, incorporated herein by reference to Exhibit 10.1 of our Quarterly Report on Form 10-Q, filed on May 6, 2021.
<u>10.92+</u>	Amendment to Partner Agreement between each of Sculptor Capital LP, Sculptor Capital Advisors LP and Sculptor Capital Advisors II LP, and Robert Shafir, dated January 29, 2021, incorporated herein by reference to Exhibit 10.2 of our Quarterly Report on Form 10-Q, filed on May 6, 2021.
<u>10.93+</u>	Partner Agreement Between Sculptor Capital LP and Robert Shafir, dated March 26, 2021, incorporated herein by reference to Exhibit 10.3 of our Quarterly Report on Form 10-Q, filed on May 6, 2021.
<u>10.94+</u>	Partner Agreement Between Sculptor Capital Advisors LP and Robert Shafir, dated March 26, 2021, incorporated herein by reference to Exhibit 10.4 of our Quarterly Report on Form 10-Q, filed on May 6, 2021.
<u>10.95+</u>	Partner Agreement Between Sculptor Capital Advisors II LP and Robert Shafir, dated March 26, 2021, incorporated herein by reference to Exhibit 10.5 of our Quarterly Report on Form 10-Q, filed on May 6, 2021.
<u>10.96</u>	Letter Agreement amending Credit and Guarantee Agreement, dated June 21, 2021, incorporated herein by reference to Exhibit 10.1 of our Quarterly Report on Form 10-Q, filed on August 5, 2021.
<u>10.97+</u>	The 2021 Sculptor Deferred Cash Interest Plan for Employees and Directors, incorporated herein by reference to Exhibit 10.2 of our Quarterly Report on Form 10-Q, filed on August 5, 2021.

Exhibit No.	Description
<u>10.98</u>	Class A Performance-Based Restricted Share Award Agreement between Sculptor Capital, LP, Sculptor Capital Advisors LP, and Sculptor Capital Advisors II LP and the Participant, dated December 17, 2021, incorporated herein by reference to Exhibit 10.1 of our Current Report on Form 8-K, filed on December 21, 2021.
<u>10.99</u>	Form of Service-Based Restricted Share Awarded Agreement between Sculptor Capital, LP, Sculptor Advisors LP and Sculptor Capital Advisors II LP and the Participant, dated December 17, 2021, incorporated herein by reference to Exhibit 10.2 of our Current Report on Form 8-K, filed on December 21, 2021.
<u>10.100</u>	Form of Cash-Settled RSU Award Agreement between Sculptor Capital, LP, Sculptor Advisors LP, and Sculptor Capital Advisors II LP and the Participant, dated December 17, 2021, incorporated herein by reference to Exhibit 10.3 of our Current Report on Form 8-K, filed on December 21, 2021.
<u>10.101</u>	Form of Class P-4 Common Unit Award Agreement between Sculptor Capital LP, Sculptor Capital Advisors LP and Sculptor Capital Advisors II LP and the Participant, dated December 17, 2021, incorporated herein by reference to Exhibit 10.4 of our Current Report on Form 8-K, filed on December 21, 2021.
<u>10.102*+</u>	Third Amendment to Partner Agreement between Each of Sculptor Capital LP, Sculptor Capital Advisors LP and Sculptor Capital Advisors II LP, and James Levin, dated December 17, 2021.
<u>10.103*+</u>	Management Shareholder Value Creation Plan Performance-Based Restricted Share Award Agreement, dated December 17, 2021.
<u>10.104*+</u>	Form of Class P-4 Common Unit Award Agreement between Sculptor Capital LP, Sculptor Capital Advisors LP and Sculptor Capital Advisors II LP and James Levin, dated December 17, 2021.
<u>10.105*+</u>	Letter Agreement of Election of Class P Common Units between Each of Sculptor Capital LP, Sculptor Capital Advisors II LP, and James Levin, dated December 17, 2021.
10.106*+	Sculptor Capital Management, Inc. Clawback Policy.
<u>21.1*</u>	Subsidiaries of the Registrant.
<u>23.1*</u>	Consent of Ernst & Young LLP.
<u>31.1*</u>	Certificate of Chief Executive Officer pursuant to Rule 13a-14(a)/Rule 15d-14(a) under the Securities Exchange Act of 1934.
<u>31.2*</u>	Certificate of Chief Financial Officer pursuant to Rule 13a-14(a)/Rule 15d-14(a) under the Securities Exchange Act of 1934.
<u>32.1*</u>	Certification pursuant to 18 U.S.C. Section 1350, as adopted pursuant to Section 906 of the Sarbanes-Oxley Act of 2002.
101*	The following financial information from the Annual Report on Form 10-K for the year ended December 31, 2021, formatted in iXBRL (Inline Extensible Business Reporting Language): (i) Consolidated Balance Sheets; (ii) Consolidated Statements of Operations; (iii) Consolidated Statements of Comprehensive Income (Loss); (iv) Consolidated Statements of Changes in Shareholders' Equity (Deficit); (v) Consolidated Statements of Cash Flows; and (vi) Notes to Consolidated Financial Statements.
104*	Cover Page Interactive Data File (formatted as iXBRL and contained in Exhibit 101)
*	Filed herewith
**	Certain schedules have been omitted pursuant to Item 601(a)(5) of Regulation S-K.
+	Management contract or compensatory plan or arrangement

# SIGNATURES

Pursuant to the requirements of Section 13 or 15(d) of the Securities Exchange Act of 1934, the registrant has duly caused this report to be signed on its behalf by the undersigned, thereunto duly authorized.

Dated: February 25, 2022

# SCULPTOR CAPITAL MANAGEMENT, INC.

By: /s/ Dava Ritchea

Dava Ritchea

Chief Financial Officer and Executive Managing Director

Pursuant to the requirements of the Securities Exchange Act of 1934, this report has been signed below by the following persons on behalf of the registrant and in the capacities and on the dates indicated.

Signature	Title	Date
/s/ James S. Levin James S. Levin	Chief Executive Officer, Chief Investment Officer, Executive Managing Director and Director (Principal Executive Officer)	February 25, 2022
/s/ Dava Ritchea Dava Ritchea	Chief Financial Officer and Executive Managing Director (Principal Financial Officer)	February 25, 2022
/s/ Herbert A. Pollard Herbert A. Pollard	Chief Accounting Officer and Executive Managing Director (Principal Accounting Officer)	February 25, 2022
/s/ Wayne Cohen Wayne Cohen	Chief Operating Officer, Executive Managing Director and Director	February 25, 2022
/s/ Marcy Engel Marcy Engel	Director	February 25, 2022
/s/ Bharath Srikrishnan Bharath Srikrishnan	Director	February 25, 2022
/s/ Charmel Maynard Charmel Maynard	Director	February 25, 2022
/s/ David Bonanno David Bonanno	Director	February 25, 2022

# SCULPTOR CAPITAL MANAGEMENT, INC. INDEX TO CONSOLIDATED FINANCIAL STATEMENTS

	Page
Report of Independent Registered Public Accounting Firm (PCAOB ID: 42)	<u>F-2</u>
Consolidated Balance Sheets as of December 31, 2021 and 2020	<u>F-4</u>
Consolidated Statements of Operations for the Years Ended December 31, 2021, 2020 and 2019	<u>F-5</u>
Consolidated Statements of Comprehensive Income (Loss) for the Years Ended December 31, 2021, 2020 and 2019	<u>F-6</u>
Consolidated Statements of Changes in Shareholders' Equity (Deficit) for the Years Ended December 31, 2021, 2020 and 2019	<u>F-7</u>
Consolidated Statements of Cash Flows for the Years Ended December 31, 2021, 2020 and 2019	<u>F-9</u>
Notes to Consolidated Financial Statements	<u>F-11</u>

# **Report of Independent Registered Public Accounting Firm**

To the Shareholders and the Board of Directors of Sculptor Capital Management, Inc.

### **Opinion on the Financial Statements**

We have audited the accompanying consolidated balance sheets of Sculptor Capital Management, Inc. (the Company) as of December 31, 2021 and 2020, the related consolidated statements of operations, comprehensive income (loss), changes in shareholders' equity (deficit) and cash flows for each of the three years in the period ended December 31, 2021, and the related notes (collectively referred to as the "consolidated financial statements"). In our opinion, the consolidated financial statements present fairly, in all material respects, the financial position of the Company at December 31, 2021 and 2020, and the results of its operations and its cash flows for each of the three years in the period ended December 31, 2021, in conformity with U.S. generally accepted accounting principles.

We also have audited, in accordance with the standards of the Public Company Accounting Oversight Board (United States) (PCAOB), the Company's internal control over financial reporting as of December 31, 2021, based on criteria established in Internal Control – Integrated Framework issued by the Committee of Sponsoring Organizations of the Treadway Commission (2013 framework) and our report dated February 25, 2022 expressed an unqualified opinion thereon.

### **Basis for Opinion**

These financial statements are the responsibility of the Company's management. Our responsibility is to express an opinion on the Company's financial statements based on our audits. We are a public accounting firm registered with the PCAOB and are required to be independent with respect to the Company in accordance with the U.S. federal securities laws and the applicable rules and regulations of the Securities and Exchange Commission and the PCAOB.

We conducted our audits in accordance with the standards of the PCAOB. Those standards require that we plan and perform the audit to obtain reasonable assurance about whether the financial statements are free of material misstatement, whether due to error or fraud. Our audits included performing procedures to assess the risks of material misstatement of the financial statements, whether due to error or fraud, and performing procedures that respond to those risks. Such procedures included examining, on a test basis, evidence regarding the amounts and disclosures in the financial statements. Our audits also included evaluating the accounting principles used and significant estimates made by management, as well as evaluating the overall presentation of the financial statements. We believe that our audits provide a reasonable basis for our opinion.

### **Critical Audit Matter**

The critical audit matter communicated below is a matter arising from the current period audit of the financial statements that was communicated or required to be communicated to the audit committee and that: (1) relates to accounts or disclosures that are material to the financial statements and (2) involved our especially challenging, subjective or complex judgments. The communication of the critical audit matter does not alter in any way our opinion on the consolidated financial statements, taken as a whole, and we are not, by communicating the critical audit matter below, providing a separate opinion on the critical audit matter or on the accounts or disclosures to which it relates.

	Fair value of investments that are held by the Funds managed by the Company and that are traded in inactive markets and/or are valued using unobservable inputs
Description of the matter	As described in Note 2 to the consolidated financial statements, management fees earned by the Company are primarily based on the net asset value of funds managed by the Company ("Funds"), while incentive income is based on the cumulative performance of those Funds. The net asset value and performance of the Funds is largely impacted by the fair value measurements of the assets and liabilities of the Funds. The Funds hold a variety of investments, certain of which are not publicly traded or that are otherwise illiquid. Significant judgment and estimation go into the assumptions (e.g., cash flows, implied yields, EBITDA multiples) that drive the fair value of such investments. The fair value of these investments may be estimated using a combination of observed transaction prices, prices from third parties (including independent pricing services and relevant broker quotes), models or other valuation methodologies based on pricing inputs that are neither directly nor indirectly market observable.
	Auditing the fair value of investments that are held by the Funds and are traded in inactive markets and/or are valued using unobservable inputs is especially challenging because determining the fair value can be complex, highly judgmental, and involves inputs, estimates, and assumptions that are not directly or indirectly observable in the market. Also, applying audit procedures to address the estimation uncertainty involves a high degree of auditor judgment and may involve the use of internal valuation specialists.
How we addressed the matter in our audit	We obtained an understanding of the types of instruments and related characteristics that affect estimation uncertainty and evaluated the design and tested the operating effectiveness of management's controls over the Company's valuation process for the Funds' investments, including management's review controls over the significant inputs, estimates, and assumptions utilized in the fair value measurements. Our audit procedures included, among others, evaluating on a sample basis, the valuation methodologies and significant inputs, estimates, and assumptions used by the Company in valuing the Funds' investments that trade in inactive markets and/or are valued using unobservable inputs, and testing on a sample basis, the mathematical accuracy of the Company's related valuation models. For a sample of the Funds' investments, we determined whether the values developed internally by the Company were the same as the values recorded by the Funds. For a sample of the Funds' investments, and with assistance from our internal valuation specialists, where applicable, we tested the Company's significant inputs, estimates and assumptions by comparing them to investee and relevant

market information and/or independently developed a range of fair value estimates and compared our estimates to the Funds' valuations. For example, for certain selected investments and with the assistance of our internal valuation specialists, we independently obtained market spreads, default rates, prepayment rates, recovery rates and implied market yields from third-party sources and market data, where available and as applicable, to independently develop a range of fair value estimates to compare to the Funds' valuations.

We evaluated, for a sample of the Funds' investments, whether subsequent events and transactions (including subsequent sales of positions) corroborated or contradicted the Funds' year-end valuations.

/s/ Ernst & Young LLP

We have served as the Company's auditor since 2007. New York, New York February 25, 2022

RestinctImage: state st		De	ecember 31, 2021	December 31, 2020		
Cash and cash equivalents         S         170,781         S         183,815           Restricted cash         7,289         3,162           Investments (includes assets measured at fair value of \$424,910 and \$309,805, including assets sold under agreements to repurchase of \$157,721 and \$123,616 as of December 31, 2021, respectively)         583,622         414,974           Income and fees receivable         28,037         144,865         593,623         144,865           Der form related parties         241,759         240,288         104,229         104,229         104,229         104,229         104,229         104,229         104,229         104,229         104,229         104,229         104,233         115,237         104,333         115,237         109,232         109,232         109,232			(dollars in	thousands)		
Restricted cash         7,289         3,162           Investments (includes assets measured at fair value of \$424.910 and \$309,805, including assets sold under agreements to reparchase of \$17,721 and \$123,616 as of December 31, 2021 and December 31, 2020, respectively)         533,622         414,974           Income and fees receivable         28,037         14 (886         539,623         280,037         14 (886           Dec from related parties         280,37         14 (886         281,735         104,729         240,288           Operating lease assets         35,735         104,729         240,288         0         -           Operating lease assets         284,601         -	Assets					
Investments (includes assets measured at fair value of \$424.910 and \$309.805, including assets sold under agreements to repurchase of \$157,212 and \$157,213 and \$157,212 and \$157,213 and \$157	Cash and cash equivalents	\$	170,781	\$	183,815	
repurchase of \$157,721 and \$123,616 as of December 31, 2021 and December 31, 2020, respectively)         \$83,622         414,974           Labelian and the served value         193,636         5139,623           Due from related parties         241,759         240,288           Deferred income tax assets         241,759         240,288           Operating lease assets         85,735         104,729           Other assets, not         77,091         82,500           Assets of consolidated entities:         234,6001            Restricted cash and cash equivalentis         5,304            Other assets of consolidated entities         5,304            Compensation payable         5         1,627,855         5         1,583,177           Labilities and Shareholders' Equity         115,277         190,292         0perating lease agreement liability         195,752         190,292           Operating lease liabilities         104,753         115,237         115,237           Warrant liabilities and and equivalent to repurchase         156,444         34,9472           Warrant liabilities, at fair value         65,287         37,827           Compensation payable         104,753         115,237           Warrant liabilities, at fair value         7,500	Restricted cash		7,289		3,162	
Due from related parties         28,037         14,086           Deferred income tax assets         241,759         240,288           Operating lease assets         85,735         104,729           Other assets, net         77,091         82,500           Assets of consolidated entities         234,601         —           Restricted cash and cash equivalents         234,601         —           Other assets of consolidated entities         5,304         —           Compensation payable         \$         1,627,885         \$         234,006           Unearred income and fees         62,800         62,800         61,880         109,252         109,232           Operating lease liabilities         104,753         115,237         115,237         115,237           Varrant liabilities of consolidated entities         38,790         51,444         334,972           Varrant liabilities, at fair value         55,287         37,827         37,827           Securities sold under agreement liability         104,753         115,237         14,486           Uber highilities of consolidated entities         106,473         115,237         37,827           Securities sold under agreements to repurchase         156,448         122,6444         34,4972			583,622		414,974	
Deferred income fax assets         241,759         240,288           Operating lease assets         85,735         104,729           Other assets of consolidated entities:         234,601         —           Restricted cash and cash equivalents         234,601         —           Other assets of consolidated entities:         \$         1.427,855         \$         1.583,177           Total Assets         \$         1.427,855         \$         1.583,177           Liabilities and Shareholders' Equity         \$         246,261         \$         234,006           Unearmed income and fees         62,800         61,880         61,880         61,880           Tax receivable agreement liability         195,752         190,292         190,292         190,292         190,292         190,292         190,292         190,292         190,292         190,292         190,292         190,292         190,292         190,292         190,292         190,292         190,292         196,448         112,26,38         115,444         122,638         115,444         122,638         115,444         122,638         156,444         122,638         156,444         122,638         144,517         -         1156,4148         122,638         166,414         122,638         166,414	Income and fees receivable		193,636		539,623	
Operating lease assets         85,735         104,729           Other assets, net         77,091         82,200           Assets of consolidated entities:         234,601         —           Consolidated entities         5,304         —           Total Assets         5,304         —           Compensation payable         5,246,261         \$         1,583,177           Liabilities         Compensation payable         \$         246,261         \$         234,000           Operating lease liabilities         62,800         61,880         0         60,820         61,880         0         106,753         115,237         109,292         0perating lease liabilities, at fair value         65,287         37,827         32,820         0         13,841         122,638         0         14,8297         14,8297         14,8297         108,173         115,237         108,173         115,237         108,173         115,237         108,173         115,237         138,790         51,445         122,638         0         164,648         122,638         0         164,648         122,638         0         164,173         115,237         1455         1455,648         122,638         0         -         0         164,172         148,297	Due from related parties		28,037		14,086	
Oher assets, net         77,091         82,500           Assets of consolidated entities         -         -           Other assets of consolidated entities         5,304         -           Other assets of consolidated entities         \$,304         -           Total Assets         \$         1,627,885         \$         1,583,1177           Liabilities and Shareholders' Equity         \$         246,261         \$         234,000           Onearmed income and fees         62,800         61,880         61,800         61,880           Tax receivable agreement liability         195,752         190,292         Operating lease liabilities         104,753         115,237           Debt obligations         126,474         334,970         51,448         122,638           Other liabilities of consolidated entities:         -         -         -           Warrant liabilities of consolidated entities:         -         -         -         -           Uher liabilities of consolidated entities:         -         -         -         -           Warrant liabilities of consolidated entities:         -         -         -         -         -         -         -         -         -         -         -         -         -	Deferred income tax assets		241,759		240,288	
Assets of consolidated entities:         234,601         —           Restricted cash and cash equivalents         5,304         —           Total Assets         \$ 1,627,855         \$ 1,583,177           Liabilities and Shareholders' Equity         —         —           Liabilities and Shareholders' Equity         —         —           Compensation payable         \$ 246,261         \$ 234,006           Uncarned income and fees         62,800         61,880           Tax receivable agreement liability         195,752         190,292           Operating lease liabilities         104,753         115,237           Debt obligations         126,474         334,972           Warrant liabilities, at fair value         65,287         37,827           Securities sold under agreements to repurchase         156,448         122,638           Unber liabilities of consolidated entities:         —         —           Warrant liabilities of consolidated entities:         —         —           Warrant liabilities of consolidated entities:         —         —           Unber liabilities of consolidated entities:         —         —           Warrant liabilities of consolidated entities:         —         —           Commitinest ado Consolidated entities:         10,0	Operating lease assets		85,735		104,729	
Restricted cash and cash equivalents         234,601            Other assets of consolidated entities         5,304            Total Assets         5         1,627,855         \$         1,583,177           Liabilities and Shareholders' Equity               Compensation payable         0         61,880         61,880         61,880         61,880           Tax receivable agreement liabilities         104,753         115,237         190,292         0erating lease liabilities         104,753         115,237         115,237           Operating lease liabilities         126,474         334,972         34,972         34,972         34,972           Varrant liabilities, at fair value         65,287         37,827         34,972           Varrant liabilities, at fair value         7,590             Other liabilities of consolidated entities:          10,817            Varrant liabilities, at fair value         7,590             Other liabilities of consolidated entities:          10,817            Commitments and Configencies (Note 18)           10,817            Class A Sha	Other assets, net		77,091		82,500	
Other assets of consolidated entities         5,304         —           Total Assets         S         1,627,855         S         1,583,177           Liabilities and Shareholders' Equity              Liabilities and Shareholders' Equity              Compensation payable         S         246,261         S         234,006           Uncamposition payable         Instrument and Instrument and Instrument and Para Intabilitios, at fair value         65,287         37,872           Varrant liabilities of consolidated entities:         Instrument and Para Para Para Para Para Para Para Par	Assets of consolidated entities:					
S         1.627,855         S         1.583,177           Liabilities and Shareholders' Equity	Restricted cash and cash equivalents		234,601		_	
Liabilities and Shareholders' Equity         Image: Compensation payable         Value           Compensation payable         \$ 246,261 \$ 234,006         Compensation come and fees         62,800         61,880           Tax receivable agreement liability         195,752         190,292         Operating lease liabilities         104,753         115,237           Operating lease liabilities         104,753         115,237         204,743         334,972           Warrant liabilities, at fair value         65,287         37,827         37,827           Securities sold under agreements to repurchase         156,448         122,038         014,445         34,970         51,445           Liabilities of consolidated entities:         38,790         51,445         10,817            Warrant liabilities of consolidated entities         10,817          -           Warrant liabilities of consolidated Entities (Note 4)         234,600          Shareholders' Equity         -           Commitments and Contingencies (Note 18)         Redeemable Noncontrolling Interests of Consolidated Entities (Note 4)         234,600            Class B Shares, par value \$0.01 per share, 75,000,000 and 75,000,000 shares authorized, 25,668,987 and 22,903,571 shares issued and outstanding as of December 31, 2021 and 2020, respectively         336         328	Other assets of consolidated entities		5,304		_	
Liabilities         S         246,261         S         234,006           Unearned income and fees         62,800         61,880           Tax receivable agreement liability         195,752         190,0292           Operating lease liabilities         104,753         115,237           Debt obligations         126,474         333,972           Varrant liabilities, at fair value         65,287         37,827           Securities sold under agreements to repurchase         156,448         122,638           Other liabilities of consolidated entities:         38,790         51,445           Liabilities of consolidated entities         10,817         —           Varrant liabilities, at fair value         7,590         —           Other liabilities of consolidated entities         10,817         —           Varrant liabilities, at fair value         10,817         —           Commitments and Contingencies (Note 18)         Redeemable Noncontrolling Interests of Consolidated Entities (Note 4)         234,600         —           Stared and outstanding as of December 31, 2021 and 2020, respectively         234,600         —           Class A Shares, par value 80.01 per share, 75,000,000 and 75,000,000 shares authorized, 25,668,987 and 22,903,571 shares         257         229           Class B Shares, par value 80.01 per sh	Total Assets	\$	1,627,855	\$	1,583,177	
Compensation payable         \$         246,261         \$         234,006           Uncarned income and fees         62,800         61,880           Tax receivable agreement liability         195,752         190,292           Operating lease liabilities         104,753         115,237           Debt obligations         126,474         334,972           Warrant liabilities, at fair value         65,287         37,827           Socurities sold under agreements to repurchase         156,448         122,638           Other liabilities of consolidated entities         38,790         51,445           Liabilities of consolidated entities         108,177         —           Varrant liabilities, at fair value         7,590         —           Other liabilities of consolidated entities         108,177         —           Total Liabilities         1,014,972         1,148,297           Commitments and Contingencies (Note 18)         234,600         —           Redeemable Noncontrolling Interests of Consolidated Entities (Note 4)         234,600         —           Shareholders' Equity         234,600         —         —           Class B Shares, par value 80.01 per share, 100,000,000 shares authorized, 25,668,987 and 22,903,571 shares issued and outstanding as of December 31, 2021 and 2020, respectively         257 <td>Liabilities and Shareholders' Equity</td> <td></td> <td></td> <td></td> <td></td>	Liabilities and Shareholders' Equity					
Uncarned income and fees $62,800$ $61,880$ Tax receivable agreement liability $195,752$ $190,292$ Operating lease liabilities $104,753$ $115,237$ Operating lease liabilities $104,753$ $115,237$ Det obligations $126,474$ $334,972$ Warrant liabilities, at fair value $65,287$ $37,827$ Securities sold under agreements to repurchase $156,448$ $122,638$ Other liabilities $38,790$ $51,445$ Cher liabilities of consolidated entities: $10,817$ Warrant liabilities of consolidated entities $10,817$ Commitments and Contingencies (Note 18) $100,4000$ obshares authorized, $25,668,987$ and $22,903,571$ shares $257$ $229$ Class A Shares, par value $80.01$ per share, $10,000,000$ and $75,000,000$ shares authorized, $33,613,023$ and $32,824,538$ shares $336$ $328$ Additional paid-in capital $184,691$ $166,917$ $446,469$ $445,448$ Accumulated deficit $(253,521)$ $(178,674)$ $722$ Accumulated other comprehensive income $51$ $732$ $73229$ Shareholders' equity attributable to Class A Shareholders $(68,186)$ $(104,689)$ $106,917$ Accumulated deficit $(253,521)$ $(178,674)$ $7322$ Additional paid-in capital $184,691$ $166,917$ $7322$ Accumulated other comprehensive income $51$ $7322$ Shareholders' equity attributable to Class A Shareholders $(68,186)$ $(104,689)$ Shareholders' equity attributable to Cla	Liabilities					
Tax receivable agreement liability195,752190,292Operating lease liabilities104,753115,237Debt obligations126,474334,972Warrant liabilities, at fair value65,28737,827Securities sold under agreements to repurchase156,448122,638Other liabilities38,79051,445Liabilities of consolidated entities:7,590Other liabilities, at fair value7,590Other liabilities of consolidated entities10,817Total Liabilities10,1817Commitments and Contingencies (Note 18)234,600Redeemable Noncontrolling Interests of Consolidated Entities (Note 4)234,600Shareholders' Equity257229Class A Shares, par value \$0.01 per share, 100,000,000 and 100,000,000 shares authorized, 25,668,987 and 22,903,571 shares issued and outstanding as of December 31, 2021 and 2020, respectively257229Class B Shares, par value \$0.01 per share, 75,000,000 and 75,000,000 shares authorized, 33,613,023 and 32,824,538 shares issued and outstanding as of December 31, 2021 and 2020, respectively336328Additional paid-in capital184,691166,917324,5321(178,674)Accumulated deficit(253,521)(178,674)342,548Auditional paid-in capital61,6469445,348446,469Auter onders' Equity attributable to Class A Shareholders' Equity316378,283434,880Total Shareholders' Equity attributable to noncontrolling interests446,469445,348 <td>Compensation payable</td> <td>\$</td> <td>246,261</td> <td>\$</td> <td>234,006</td>	Compensation payable	\$	246,261	\$	234,006	
Operating lease liabilities $104,753$ $115,237$ Debt obligations $126,474$ $334,972$ Waran liabilities, at fair value $65,287$ $37,827$ Securities sold under agreements to repurchase $156,448$ $122,638$ Other liabilities $38,790$ $51,445$ Liabilities of consolidated entities: $7,590$ -Waran liabilities of consolidated entities $10,817$ -Other liabilities of consolidated entities $10,1972$ $1,148,297$ Commitments and Contingencies (Note 18) $101,972$ $1,148,297$ Commitments and Contingencies (Note 18) $234,600$ -Shareholders' Equity $234,600$ -Class A Shares, par value \$0.01 per share, 100,000,000 and 100,000,000 shares authorized, 25,668,987 and 22,903,571 shares issued and outstanding as of December 31, 2021 and 2020, respectively $336$ Class A Shares, par value \$0.01 per share, 75,000,000 and 75,000,000 shares authorized, 33,613,023 and 32,824,538 shares issued and outstanding as of December 31, 2021 and 2020, respectively $336$ Additional paid-in capital $184,691$ $166,917$ Accumulated deficit $(253,521)$ $(178,674)$ Accumulated deficit $51$ $732$ Accumulated deficit $618,186$ $(10,468)$ Shareholders' equity attributable to class A Shareholders $618,186$ $(10,468)$ Shareholders' equity attributable to noncontrolling interests $446,469$ $445,348$ Total Shareholders' Equity $378,283$ $434,880$	Unearned income and fees		62,800		61,880	
Debt obligations126,474334,972Warrant liabilities, at fair value65,28737,827Securities sold under agreements to repurchase156,448122,638Other liabilities38,79051,445Liabilities of consolidated entities:7,590Warrant liabilities, at fair value7,590Other liabilities of consolidated entities10,817Total Liabilities10,14,9721,148,297Commitments and Contingencies (Note 18)234,600Redeemable Noncontrolling Interests of Consolidated Entities (Note 4)234,600Shareholders' Equity257229Class A Shares, par value \$0.01 per share, 100,000,000 and 100,000,000 shares authorized, 25,668,987 and 22,903,571 shares issued and outstanding as of December 31, 2021 and 2020, respectively257229Class B Asneres, par value \$0.01 per share, 75,000,000 and r50,000,000 shares authorized, 33,613,023 and 32,824,538 shares issued and outstanding as of December 31, 2021 and 2020, respectively336328Additional paid-in capital184,691166,917Accumulated deficit (253,521)(178,674)Accumulated deficit51732732Shareholders' deficit attributable to Class A Shareholders651732Shareholders' deficit attributable to Class A Shareholders(68,186)(10,468)Shareholders' equity attributable to noncontrolling interests446,469445,348Total Shareholders' Equity378,283434,880	Tax receivable agreement liability		195,752		190,292	
Warrant liabilities, at fair value65,28737,827Securities sold under agreements to repurchase156,448122,638Other liabilities38,79051,445Liabilities of consolidated entities:7,590-Warrant liabilities of consolidated entities10,817-Coher liabilities of consolidated entities10,817-Commitments and Contingencies (Note 18)1,014,9721,148,297Redeemable Noncontrolling Interests of Consolidated Entities (Note 4)234,600-Shareholders' Equity234,600-Class A Shares, par value \$0.01 per share, 75,000,000 and 100,000,000 shares authorized, 25,668,987 and 22,903,571 shares issued and outstanding as of December 31, 2021 and 2020, respectively257229Class D Shareholders' equit336328328Additional paid-in capital184,691166,917336Accumulated other comprehensive income5173273828Shareholders' equity attributable to Class A Shareholders(68,186)(10,468)Shareholders' equity attributable to class A Shareholders668,186)(10,468)Shareholders' equity attributable to class A Shareholders668,186)(10,468)Shareholders' equity attributable to class A Shareholders446,469445,348Total Shareholders' Equity378,283434,880	Operating lease liabilities		104,753		115,237	
Securities sold under agreements to repurchase156,448122,638Other liabilities38,79051,445Liabilities of consolidated entities:7,590-Warrant liabilities, at fair value7,590-Other liabilities of consolidated entities10,817-Total Liabilities1,014,9721,148,297Commitments and Contingencies (Note 18)234,600-Redeemable Noncontrolling Interests of Consolidated Entities (Note 4)234,600-Shareholders' Equity257229Class A Shares, par value \$0.01 per share, 10,000,000 and 100,000,000 shares authorized, 25,668,987 and 22,903,571 shares issued and outstanding as of December 31, 2021 and 2020, respectively257229Class B Shares, par value \$0.01 per share, 75,000,000 and 75,000,000 shares authorized, 33,613,023 and 32,824,538 shares issued and outstanding as of December 31, 2021 and 2020, respectively336328Additional paid-in capital184,691166,917Accumulated deficit(23,521)(178,674)Accumulated other comprehensive income51732Shareholders' deficit attributable to Class A Shareholders(68,186)(10,468)Shareholders' equity attributable to noncontrolling interests446,469445,348Total Shareholders' Equity378,283434,880	Debt obligations		126,474		334,972	
Other liabilities38,79051,445Liabilities of consolidated entities:7,590Warrant liabilities, at fair value7,590Other liabilities of consolidated entities10,817Total Liabilities1,014,9721,148,297Commitments and Contingencies (Note 18)234,600Redeemable Noncontrolling Interests of Consolidated Entities (Note 4)234,600Shareholders' Equity257229Class A Shares, par value \$0.01 per share, 100,000,000 and 100,000,000 shares authorized, 25,668,987 and 22,903,571 shares issued and outstanding as of December 31, 2021 and 2020, respectively257229Class B Shares, par value \$0.01 per share, 75,000,000 and 75,000,000 shares authorized, 33,613,023 and 32,824,538 shares issued and outstanding as of December 31, 2021 and 2020, respectively336328Additional paid-in capital184,691166,917Accumulated deficit(253,521)(178,674)Accumulated other comprehensive income51732Shareholders' equity attributable to Class A Shareholders(68,186)(10,468)Shareholders' equity attributable to noncontrolling interests446,469445,348Total Shareholders' Equity378,283434,880	Warrant liabilities, at fair value		65,287		37,827	
Liabilities of consolidated entities:Warrant liabilities, at fair value7,590Other liabilities of consolidated entities10,817Total Liabilities10,817Total Liabilities10,14,972I,148,297Commitments and Contingencies (Note 18)Redeemable Noncontrolling Interests of Consolidated Entities (Note 4)Shareholders' EquityClass A Shares, par value \$0.01 per share, 100,000,000 and 100,000,000 shares authorized, 25,668,987 and 22,903,571 sharesissued and outstanding as of December 31, 2021 and 2020, respectivelyClass A Shares, par value \$0.01 per share, 75,000,000 and 75,000,000 shares authorized, 33,613,023 and 32,824,538 sharesissued and outstanding as of December 31, 2021 and 2020, respectivelyClass A Shares, par value \$0.01 per share, 75,000,000 and 75,000,000 shares authorized, 33,613,023 and 32,824,538 sharesissued and outstanding as of December 31, 2021 and 2020, respectivelyAdditional paid-in capitalAccumulated deficit(253,521)(178,674)Accumulated other comprehensive income51732Shareholders' deficit attributable to Class A Shareholders(68,186)(10,468)Shareholders' Equity378,2833434,880Cotal Shareholders' Equity378,2833434,880	Securities sold under agreements to repurchase		156,448		122,638	
Warrant liabilities, at fair value7,590Other liabilities of consolidated entities10,817Total Liabilities1,014,9721,148,297Commitments and Contingencies (Note 18)234,600Redeemable Noncontrolling Interests of Consolidated Entities (Note 4)234,600Shareholders' Equity257229Class A Shares, par value \$0.01 per share, 100,000,000 and 100,000 oblares authorized, 25,668,987 and 22,903,571 shares issued and outstanding as of December 31, 2021 and 2020, respectively257229Class B Shares, par value \$0.01 per share, 75,000,000 and 75,000,000 shares authorized, 33,613,023 and 32,824,538 shares issued and outstanding as of December 31, 2021 and 2020, respectively336328Additional paid-in capital184,691166,917Accumulated deficit(253,521)(178,674)Accumulated other comprehensive income51732Shareholders' deficit attributable to Class A Shareholders(68,186)(10,468)Shareholders' equity attributable to noncontrolling interests446,469445,348Total Shareholders' Equity378,283434,880	Other liabilities		38,790		51,445	
Other liabilities of consolidated entities10,817Total Liabilities1,014,9721,148,297Commitments and Contingencies (Note 18)234,600Redeemable Noncontrolling Interests of Consolidated Entities (Note 4)234,600Shareholders' Equity257229Class A Shares, par value \$0.01 per share, 100,000,000 and 100,000,000 shares authorized, 25,668,987 and 22,903,571 shares issued and outstanding as of December 31, 2021 and 2020, respectively257229Class B Shares, par value \$0.01 per share, 75,000,000 and 75,000,000 shares authorized, 33,613,023 and 32,824,538 shares issued and outstanding as of December 31, 2021 and 2020, respectively336328Additional paid-in capital184,691166,917Accumulated deficit(253,521)(178,674)Accumulated other comprehensive income51732Shareholders' equity attributable to Class A Shareholders(68,186)(10,468)Shareholders' equity attributable to noncontrolling interests446,469443,348Total Shareholders' Equity378,283433,480Total Shareholders' Equity378,283433,480	Liabilities of consolidated entities:					
Total Liabilities1,014,9721,148,297Commitments and Contingencies (Note 18)Redeemable Noncontrolling Interests of Consolidated Entities (Note 4)234,600—Shareholders' EquityClass A Shares, par value \$0.01 per share, 100,000,000 and 100,000,000 shares authorized, 25,668,987 and 22,903,571 shares issued and outstanding as of December 31, 2021 and 2020, respectively257229Class B Shares, par value \$0.01 per share, 75,000,000 and 75,000,000 shares authorized, 33,613,023 and 32,824,538 shares issued and outstanding as of December 31, 2021 and 2020, respectively336328Additional paid-in capital184,691166,917Accumulated deficit(253,521)(178,674)Accumulated other comprehensive income51732Shareholders' equity attributable to Class A Shareholders(68,186)(10,468)Shareholders' equity attributable to noncontrolling interests378348,880Total Shareholders' Equity378,283434,880	Warrant liabilities, at fair value		7,590		_	
Commitments and Contingencies (Note 18)Redeemable Noncontrolling Interests of Consolidated Entities (Note 4)234,600Shareholders' EquityClass A Shares, par value \$0.01 per share, 100,000,000 and 100,000,000 shares authorized, 25,668,987 and 22,903,571 shares issued and outstanding as of December 31, 2021 and 2020, respectively257229Class B Shares, par value \$0.01 per share, 75,000,000 and 75,000,000 shares authorized, 33,613,023 and 32,824,538 shares issued and outstanding as of December 31, 2021 and 2020, respectively336328Additional paid-in capital184,691166,917Accumulated deficit(253,521)(178,674)Accumulated other comprehensive income51732Shareholders' deficit attributable to Class A Shareholders(68,186)(10,468)Shareholders' equity attributable to noncontrolling interests446,469445,348Total Shareholders' Equity378,283434,880	Other liabilities of consolidated entities		10,817		_	
Redeemable Noncontrolling Interests of Consolidated Entities (Note 4)234,600—Shareholders' EquityClass A Shares, par value \$0.01 per share, 100,000,000 and 100,000,000 shares authorized, 25,668,987 and 22,903,571 shares issued and outstanding as of December 31, 2021 and 2020, respectively257229Class B Shares, par value \$0.01 per share, 75,000,000 and 75,000,000 shares authorized, 33,613,023 and 32,824,538 shares issued and outstanding as of December 31, 2021 and 2020, respectively336328Additional paid-in capital184,691166,917Accumulated deficit(253,521)(178,674)Accumulated other comprehensive income51732Shareholders' deficit attributable to Class A Shareholders(68,186)(10,468)Shareholders' equity attributable to noncontrolling interests446,469445,348Total Shareholders' Equity378,283434,880	Total Liabilities		1,014,972		1,148,297	
Shareholders' EquityClass A Shares, par value \$0.01 per share, 100,000,000 and 100,000,000 shares authorized, 25,668,987 and 22,903,571 shares issued and outstanding as of December 31, 2021 and 2020, respectively257229Class B Shares, par value \$0.01 per share, 75,000,000 and 75,000,000 shares authorized, 33,613,023 and 32,824,538 shares issued and outstanding as of December 31, 2021 and 2020, respectively336328Additional paid-in capital184,691166,917Accumulated deficit(253,521)(178,674)Accumulated other comprehensive income51732Shareholders' deficit attributable to Class A Shareholders(68,186)(10,468)Shareholders' equity attributable to noncontrolling interests446,469445,348Total Shareholders' Equity378,283434,880Total Shareholders' Equity01.070,0001.070,000	Commitments and Contingencies (Note 18)					
Class A Shares, par value \$0.01 per share, 100,000,000 and 100,000,000 shares authorized, 25,668,987 and 22,903,571 shares issued and outstanding as of December 31, 2021 and 2020, respectively257229Class B Shares, par value \$0.01 per share, 75,000,000 and 75,000,000 shares authorized, 33,613,023 and 32,824,538 shares issued and outstanding as of December 31, 2021 and 2020, respectively336328Additional paid-in capital184,691166,917Accumulated deficit(253,521)(178,674)Accumulated other comprehensive income51732Shareholders' deficit attributable to Class A Shareholders(68,186)(10,468)Shareholders' equity attributable to noncontrolling interests446,469445,348Total Shareholders' Equity378,283434,880Total Shareholders' Equity01.070,000,000	Redeemable Noncontrolling Interests of Consolidated Entities (Note 4)		234,600		—	
issued and outstanding as of December 31, 2021 and 2020, respectively 257 229 Class B Shares, par value \$0.01 per share, 75,000,000 and 75,000,000 shares authorized, 33,613,023 and 32,824,538 shares issued and outstanding as of December 31, 2021 and 2020, respectively 336 328 Additional paid-in capital 184,691 166,917 Accumulated deficit (253,521) (178,674) Accumulated other comprehensive income 51 732 Shareholders' deficit attributable to Class A Shareholders (68,186) (10,468) Shareholders' equity attributable to noncontrolling interests 446,469 445,348 Total Shareholders' Equity 70 100 100 100 100 100 100 100 100 100	Shareholders' Equity					
issued and outstanding as of December 31, 2021 and 2020, respectively336328Additional paid-in capital184,691166,917Accumulated deficit(253,521)(178,674)Accumulated other comprehensive income51732Shareholders' deficit attributable to Class A Shareholders(68,186)(10,468)Shareholders' equity attributable to noncontrolling interests446,469445,348Total Shareholders' Equity37,203100,100	issued and outstanding as of December 31, 2021 and 2020, respectively		257		229	
Accumulated deficit(178,674)Accumulated deficit(253,521)(178,674)Accumulated other comprehensive income51732Shareholders' deficit attributable to Class A Shareholders(68,186)(10,468)Shareholders' equity attributable to noncontrolling interests446,469445,348Total Shareholders' Equity378,283434,880Control Control Contro			336		328	
Accumulated other comprehensive income51732Shareholders' deficit attributable to Class A Shareholders(68,186)(10,468)Shareholders' equity attributable to noncontrolling interests446,469445,348Total Shareholders' Equity378,283434,880Out 1 (27,037)0 1 (27,037)100,147	Additional paid-in capital		184,691		166,917	
Shareholders' deficit attributable to Class A Shareholders(68,186)(10,468)Shareholders' equity attributable to noncontrolling interests446,469445,348Total Shareholders' Equity378,283434,880Control Control Contr	Accumulated deficit		(253,521)		(178,674)	
Shareholders' equity attributable to noncontrolling interests446,469445,348Total Shareholders' Equity378,283434,8801 (22,23)1 (22,23)1 (22,23)	Accumulated other comprehensive income		51		732	
Total Shareholders' Equity         378,283         434,880           1	Shareholders' deficit attributable to Class A Shareholders		(68,186)	-	(10,468)	
	Shareholders' equity attributable to noncontrolling interests		446,469		445,348	
	Total Shareholders' Equity		378,283		434,880	
	Total Liabilities and Shareholders' Equity	\$	1,627,855	\$	1,583,177	

See notes to consolidated financial statements.

# CONSOLIDATED BALANCE SHEETS

	Year Ended December 31,					
		2021				2019
			(dolla	ars in thousands)		
Revenues						
Management fees	\$	301,945	\$	270,753	\$	253,011
Incentive income		312,432		616,959		321,621
Other revenues		7,351		9,218		15,982
Income of consolidated entities		4,340		90		6,732
Total Revenues		626,068		897,020		597,346
Expenses						
Compensation and benefits		411,463		409,228		418,349
Interest expense		15,586		21,100		24,900
General, administrative and other		121,210		232,187		149,961
Expenses of consolidated entities		2,823		53		646
Total Expenses		551,082		662,568		593,856
Other (Loss) Income						
Changes in fair value of warrant liabilities		(27,460)		(7,548)		_
Changes in tax receivable agreement liability		(9,238)		(2,554)		4,776
Net losses on retirement of debt		(30,198)		(5,011)		(6,375)
Net gains on investments		11,537		10,611		8,068
Net (losses) gains of consolidated entities		(481)				3,768
Total Other (Loss) Income		(55,840)		(4,502)		10,237
Income Before Income Taxes		19,146		229,950		13,727
Income taxes		13,705		75,272		34,112
Consolidated Net Income (Loss)		5,441		154,678		(20,385)
Less: Net loss attributable to noncontrolling interests		11,316		22,956		36,184
Less: Net loss (income) attributable to redeemable noncontrolling interests		562				(8,745)
Net Income Attributable to Sculptor Capital Management, Inc.		17,319		177,634		7,054
Change in redemption value of redeemable noncontrolling interests and Preferred Units		(25,924)		(6,952)		44,364
Net (Loss) Income Attributable to Class A Shareholders	\$	(8,605)	\$	170,682	\$	51,418
(Loss) Earnings per Class A Share						
(Loss) Earnings per Class A Share - basic	\$	(0.34)	\$	7.55	\$	2.48
(Loss) Earnings per Class A Share - diluted	\$	(0.56)	\$	3.00	\$	1.57
Weighted-average Class A Shares outstanding - basic		24,951,871		22,597,829		20,773,493
Weighted-average Class A Shares outstanding - diluted		40,810,782		49,872,078		46,300,690

See notes to consolidated financial statements.

# SCULPTOR CAPITAL MANAGEMENT, INC. CONSOLIDATED STATEMENTS OF OPERATIONS

	Year Ended December 31,					
		2021		2020		2019
			(doll	lars in thousands)		
Consolidated net income (loss)	\$	5,441	\$	154,678	\$	(20,385)
Other Comprehensive Income (Loss), Net of Tax						
Other comprehensive (loss) income - currency translation adjustment		(1,506)		1,809		
Comprehensive Income (Loss)		3,935		156,487		(20,385)
Less: Comprehensive loss attributable to noncontrolling interests		12,141		21,879		36,184
Less: Comprehensive loss (income) attributable to redeemable noncontrolling interests		562		—		(8,745)
Comprehensive Income Attributable to Sculptor Capital Management, Inc.	\$	16,638	\$	178,366	\$	7,054

See notes to consolidated financial statements.

# CONSOLIDATED STATEMENTS OF COMPREHENSIVE INCOME (LOSS)

	Sculptor Capital Management, Inc. Shareholders									
	Class A Shares	Class B Shares	Class A Shares Par Value	Class B Shares Par Value	Additional Paid in Capital	Accumulated Deficit	Accumulated Other Comprehensive Income	Shareholders' (Deficit) Equity Attributable to Class A Shareholders	Shareholders' Equity Attributable to Noncontrolling Interests	Total Shareholders' Equity
	(dollars in thousands, except share data)									
Balance at January 1, 2021	22,903,571	32,824,538	\$ 229	\$ 328	\$ 166,917	\$ (178,674)	\$ 732	\$ (10,468)	\$ 445,348	\$ 434,880
Equity-based compensation, net of taxes	2,451,569	2,134,059	25	21	39,697	_	_	39,743	16,768	56,511
Exchange of Group A Units for Class A Shares (Note 4)	313,847	(1,345,574)	3	(13)	(3,964)	_	_	(3,974)	(4,098)	(8,072)
Dividend equivalents on Class A restricted share units	_	—	_	—	7,965	(7,965)	—	—	—	_
Change in redemption value of SPAC Class A Shares	_	_	_	_	(25,924)	_	_	(25,924)	_	(25,924)
Cash dividends declared on Class A Shares (\$3.47 per share)	_	_		_	_	(84,201)	_	(84,201)	_	(84,201)
Consolidated net income (loss), excluding amounts attributable to redeemable noncontrolling interests	_	_	_	_	_	17,319	_	17,319	(11,316)	6,003
Currency translation adjustment	_	_	_			_	(681)	(681)	(825)	(1,506)
Capital contributions	_	_	_	_	_		_		6,693	6,693
Capital distributions	_	—	_		_		_	_	(6,101)	(6,101)
Balance at December 31, 2021	25,668,987	33,613,023	<b>\$ 257</b>	\$ 336	\$ 184,691	\$ (253,521)	\$ 51	\$ (68,186)	\$ 446,469	\$ 378,283
Balance at January 1, 2020	21,284,945	29,208,952	\$ 213	\$ 292	\$ 117,936	\$ (343,759)	s –	\$ (225,318)	\$ 440,779	\$ 215,461
Equity-based compensation, net of taxes	1,618,626	3,615,586	16	36	54,997	_	_	55,049	20,995	76,044
Dividend equivalents on Class A restricted share units	_	_	_	_	936	(936)	_	_	_	_
Change in redemption value of Preferred Units	_	_	_	_	(6,952)	_	_	(6,952)	_	(6,952)
Cash dividends declared on Class A Shares (\$0.53 per share)	_	_	_	_	_	(11,613)	_	(11,613)	_	(11,613)
Consolidated net income (loss)	—	—	_	_	—	177,634	—	177,634	(22,956)	154,678
Currency translation adjustment		—	—	—	—		732	732	1,077	1,809
Capital contributions			—	—	_				10,878	10,878
Capital distributions									(5,425)	(5,425)
Balance at December 31, 2020	22,903,571	32,824,538	\$ 229	\$ 328	\$ 166,917	\$ (178,674)	\$ 732	\$ (10,468)	\$ 445,348	\$ 434,880

# CONSOLIDATED STATEMENT OF CHANGES IN SHAREHOLDERS' EQUITY (DEFICIT)

	Sculptor Capital Management, Inc. Shareholders									
	Class A Shares	Class B Shares	Class A Shares Par Value	Class B Shares Par Value	Additional Paid in Capital	Accumulated Deficit	Accumulated Other Comprehensive Income	Shareholders' (Deficit) Equity Attributable to Class A Shareholders	Shareholders' Equity Attributable to Noncontrolling Interests	Total Shareholders' Equity
					(donars in the	ousands, except	snare data)			
Balance at January 1, 2019	19,905,126	29,458,948	<b>\$</b> —	<b>\$</b> —	\$3,135,841	\$(3,564,727)	s —	\$ (428,886)	\$ 419,431	\$ (9,455)
Equity-based compensation, net of taxes	1,379,819	(249,996)	8	_	83,061		_	83,069	37,853	120,922
Dividend equivalents on Class A restricted share units	_	_	_	_	1,739	(1,739)	_	_	_	_
Reclassification upon corporate conversion	_	_	205	292	(3,235,728)	3,235,231	_		_	_
Impact of changes in Sculptor Operating Group ownership	_	_	_	_	(124)	_	_	(124)	124	_
Reallocation of equity and income tax effects of Recapitalization	_	—	_	_	37,816	—	_	37,816	(39,086)	(1,270)
Amendment to tax receivable agreement	_		_	_	50,967		_	50,967	_	50,967
Change in redemption value of Preferred Units	_	—	_	_	44,364	_	_	44,364	57,042	101,406
Cash dividends declared on Class A Shares (\$0.95 per share)	_	_	_	_	_	(19,578)	_	(19,578)	_	(19,578)
Consolidated net income (loss), excluding amounts attributable to redeemable noncontrolling						7.054		7.054		(20, 120)
interests	_	_			_	7,054	_	7,054	(36,184)	(29,130)
Capital contributions	—	—			_	—	—	—	2,606	2,606
Capital distributions	21 294 045	20.208.052	0 212	¢ 101	0 117 026	e (242.750)	<u></u>	e (335.319)	(1,007)	(1,007)
Balance at December 31, 2019	21,284,945	29,208,952	\$ 213	\$ 292	\$ 117,936	\$ (343,759)	<u> </u>	\$ (225,318)	\$ 440,779	\$ 215,461

See notes to consolidated financial statements.

# CONSOLIDATED STATEMENT OF CHANGES IN SHAREHOLDERS' EQUITY (DEFICIT) — (continued)

		Year Ended			
	 2021		2020		2019
		(dollars in	thousands)		
Cash Flows from Operating Activities					
Consolidated net income (loss)	\$ 5,441	\$	154,678	\$	(20,385)
Adjustments to reconcile consolidated net income (loss) to net cash provided by operating activities:					
Amortization of equity-based compensation	62,989		80,420		127,505
Depreciation, amortization and net gains and losses on fixed assets	9,058		7,124		8,449
Changes in fair value of warrant liabilities	27,460		7,548		_
Net losses on retirement of debt	30,198		5,011		6,375
Deferred income taxes	5,414		69,456		26,935
Non-cash lease expense	32,050		21,398		21,222
Net losses (gains) on investments, net of dividends	55		(7,840)		(4,577)
Operating cash flows due to changes in:					
Income and fees receivable	345,865		(324,074)		(132,552)
Due from related parties	(13,896)		1,413		5,399
Other assets, net	5,787		(692)		7,733
Compensation payable	8,313		44,426		79,290
Unearned income and fees	920		771		(599)
Tax receivable agreement liability	2,018		(15,459)		(4,789)
Operating lease liabilities	(22,716)		(22,313)		(18,286)
Other liabilities	(9,966)		(13,444)		3,222
Consolidated entities related items:					
Net losses (gains) of consolidated entities	481				(3,768)
Purchases of investments					(128,917)
Proceeds from sale of investments					263,505
Other assets of consolidated entities	(5,786)		649		(31,832)
Other liabilities of consolidated entities	(6,955)		(389)		8,041
Net Cash Provided by Operating Activities	 476,730		8,683		211,971
Cash Flows from Investing Activities					
Purchases of fixed assets	(4,894)		(2,639)		(1,935)
Purchases of United States government obligations	(384,655)		(340,334)		(400,766)
Maturities and sales of United States government obligations	283.190		383,101		437,574
Investments in funds	(112,941)		(32,210)		(110,650)
Return of investments in funds	28,975		7,453		60,957
Net Cash (Used in) Provided by Investing Activities	 (190,325)		15,371		(14,820)

# SCULPTOR CAPITAL MANAGEMENT, INC. CONSOLIDATED STATEMENTS OF CASH FLOWS

	Year Ended December 31,					
		2021		2020		2019
	(dollars in tho			ars in thousands)		
				, i i		
Cash Flows from Financing Activities						
Amounts paid in exchange of Group A Units		(11,100)		_		_
Redemption of Preferred Units				(156,952)		_
Contributions from noncontrolling and redeemable noncontrolling interests		6,693		10,878		6,353
Distributions to noncontrolling and redeemable noncontrolling interests		(6,101)		(5,425)		(104,098)
Dividends on Class A Shares		(84,201)		(11,613)		(19,578)
Proceeds from debt obligations, net of issuance costs		9,112		311,773		3,423
Repayment of debt obligations, including prepayment costs		(249,731)		(245,036)		(192,790)
Proceeds from securities sold under agreements to repurchase, net of issuance costs		45,878		16,605		36,134
Other, net		(4,992)		(2,940)		(5,040)
Consolidated entities related items:						
Net proceeds from issuance of Class A Units of SPAC		234,600		—		—
Net Cash Used in Financing Activities		(59,842)		(82,710)		(275,596)
Effect of exchange rate changes on cash and cash equivalents and restricted cash		(869)	_	194		
Net change in cash and cash equivalents and restricted cash		225,694		(58,462)		(78,445)
Cash and cash equivalents and restricted cash, beginning of period		186,977		245,439		323,884
Cash and Cash Equivalents and Restricted Cash, End of Period	\$	412,671	\$	186,977	\$	245,439
Supplemental Disclosure of Cash Flow Information						
Cash paid during the period:						
Interest	\$	13,722	\$	15,530	\$	11,583
Income taxes	\$	7,581		5,280		4,978
	Ψ	7,501	Ψ	5,200	Ψ	1,770
Non-cash transactions:						
Increase in paid-in capital as a result of tax receivable agreement amendment	\$	_	\$	_	\$	50,967
Assets related to funds deconsolidated	\$	_	\$	_	\$	92,946
Liabilities related to funds deconsolidated	\$	_	\$	_	\$	49,588
Reconciliation of cash and cash equivalents and restricted cash:						
Cash and cash equivalents	\$	170,781	\$	183,815	\$	240,938
Restricted cash		7,289		3,162		4,501
Restricted cash and cash equivalents of the consolidated SPAC		234,601		—		_
Total Cash and Cash Equivalents and Restricted Cash	\$	412,671	\$	186,977	\$	245,439
···· ····· ···· ····· ················						

See notes to consolidated financial statements.

# SCULPTOR CAPITAL MANAGEMENT, INC. CONSOLIDATED STATEMENTS OF CASH FLOWS — (continued)

# 1. ORGANIZATION

Sculptor Capital Management, Inc. (the "Registrant"), a Delaware corporation, together with its consolidated subsidiaries (collectively, the "Company" or "Sculptor Capital"), is a leading institutional alternative asset management firm with a global presence with offices in New York, London, Hong Kong and Shanghai. The Company provides asset management services and investment products across Multi-Strategy, Credit, and Real Estate. The Company serves global clients through commingled funds, separate accounts and specialized products, as well as sponsoring a special purpose acquisition vehicle ("SPAC") (collectively, the "funds"). Sculptor Capital's distinct investment process seeks to generate attractive and consistent risk-adjusted returns across market cycles through a combination of bottom-up fundamental analysis, a high degree of flexibility, a collaborative team and integrated risk management. The Company's capabilities span all major geographies and asset classes, including fundamental equities, corporate credit, real estate debt and equity, merger arbitrage and structured credit.

The Company manages multi-strategy funds, dedicated credit funds, including opportunistic credit funds and Institutional Credit Strategies products, real estate funds and other alternative investment vehicles. Through Institutional Credit Strategies, the Company's asset management platform that invests in performing credits, the Company manages collateralized loan obligations ("CLOs"), aircraft securitization vehicles, collateralized bond obligations ("CBOs"), commingled products and other customized solutions for clients.

The Company's primary sources of revenues are management fees, which are generally based on the amount of the Company's Assets Under Management, as defined below, and incentive income, which is based on the investment performance of its funds. Accordingly, for any given period, the Company's revenues will be driven by the combination of Assets Under Management and the investment performance of the funds. Assets Under Management refer to the assets of the funds to which the Company provides investment management and advisory services. The Company's Assets Under Management are a function of the capital that is allocated to it by the investors in its funds and the investment performance of its funds.

The Company conducts its business and generates substantially all of its revenues primarily in the United States (the "U.S.") through one operating and reportable segment. The single reportable segment reflects how the Company's chief operating decision makers allocate resources, make operating decisions and assess financial performance on a consolidated basis under the Company's 'one-firm approach,' which includes operating collaboratively across business lines, with predominantly a single expense pool. The Company conducts its operations through Sculptor Capital LP, Sculptor Capital Advisors LP and Sculptor Capital Advisors II LP (collectively, the "Sculptor Operating Partnerships" and collectively with their consolidated subsidiaries, the "Sculptor Operating Group"). The Registrant holds its interests in the Sculptor Operating Group indirectly through Sculptor Capital Holding Corporation ("Sculptor Corp"), a wholly owned subsidiary of the Registrant.

References to the Company's "executive managing directors" include the current executive managing directors of the Company, and, except where the context requires otherwise, also include certain former executive managing directors who are no longer active in the Company's business. References to the Company's "active executive managing directors" refer to executive managing directors who remain active in the Company's business.

### **Company Structure**

The Registrant is a holding company that, through Sculptor Corp, holds equity ownership interests in the Sculptor Operating Group. The Registrant had issued and outstanding the following share classes:

• Class A Shares—Class A Shares are publicly traded and entitle the holders thereof to one vote per share on matters submitted to a vote of shareholders. The holders of Class A Shares are entitled to any distributions declared on the Class A Shares by the Registrant's Board of Directors.

# **DECEMBER 31, 2021**

Class B Shares—Class B Shares are held by executive managing directors, as further discussed below. These shares are not publicly traded but rather
entitle the executive managing directors to one vote per share on matters submitted to a vote of shareholders. These shares do not participate in the
earnings of the Registrant, as the executive managing directors participate in the related economics of the Sculptor Operating Group through their
direct ownership in the Sculptor Operating Group, subject to the Distribution Holiday discussed below.

The Company conducts its operations through the Sculptor Operating Group. The following is a list of the outstanding units of the Sculptor Operating Partnerships as of December 31, 2021:

**Group A Units**—Group A Units are limited partner interests issued to certain executive managing directors. In connection with the Recapitalization, as defined below, the Sculptor Operating Partnerships initiated a distribution holiday (the "Distribution Holiday"). Holders of Group A Units do not receive distributions on such units during the Distribution Holiday. Each executive managing director may exchange his or her vested and booked-up (as defined below) Group A Units for an equal number of Class A Shares (or the cash equivalent thereof) over a period of two years in three equal installments commencing upon the final day of the Distribution Holiday and on each of the first and second anniversary thereof (or, for units that become vested and booked-up Group A Units after the final day of the Distribution Holiday, from the later of the date on which they would have been exchangeable in accordance with the foregoing and the date on which they become vested and booked-up Group A Units (and thereafter such units will remain exchangeable), in each case, subject to certain restrictions. A "book-up" is achieved when sufficient appreciation has occurred to meet a prescribed capital account book-up target under the terms of the Sculptor Operating Partnership limited partnership agreements.

Group A Unit grants are accounted for as equity-based compensation. See Note 13 for additional information. The Company completed a recapitalization in February 2019 ("Recapitalization"). See Note 3 for additional details. In connection with the Recapitalization each Group A Unit outstanding on the Recapitalization date was recapitalized into 0.65 Group A Units and 0.35 Group A-1 Units.

- **Group A-1 Units**—Group A-1 Units are limited partner interests into which 0.35 of each Group A Unit was recapitalized in connection with the reallocation that was effectuated by the Recapitalization. The Group A-1 Units will be canceled at such time and to the extent that the Group E Units granted in connection with the Recapitalization vest and achieve a book-up. Group A-1 Units are not eligible to receive distributions at any time and do not participate in the net income (loss) of the Sculptor Operating Group. However, the holders of Group A-1 Units shall participate in any sale, change of control or other liquidity event that takes place prior to cancellation of the Group A-1 Units. In the Recapitalization, the holders of the 2016 Preferred Units, as defined below, forfeited an additional 749,813 Group A Units, which were recapitalized into Group A-1 Units.
- Group B Units—Sculptor Corp holds a general partner interest and Group B Units in each Sculptor Operating Partnership. Sculptor Corp owns all of the Group B Units, which represent equity interest in the Sculptor Operating Partnerships. Except during the Distribution Holiday as described above, the Group B Units are economically identical to the Group A Units held by executive managing directors but are not exchangeable for Class A Shares and are not subject to vesting, book-up, forfeiture or minimum retained ownership requirements.
- **Group E Units**—Group E Units are limited partner interests issued to certain executive managing directors that are only entitled to future profits and gains. Each Group E Unit converts into a Group A Unit and becomes exchangeable for one Class A Share (or the cash equivalent thereof) to the extent there has been a sufficient amount of appreciation for a Group E Unit to achieve a book-up target and, subject to other conditions contained in the limited partnership agreements of the Sculptor Operating Partnerships, the Distribution Holiday has ended (or an earlier exchange date is established by the Exchange Committee). The Group E Units are entitled to share in residual assets upon liquidation, dissolution or winding up and become eligible to participate in any tag along right, in a change of control transaction or other liquidity event only to the extent of their relative positive capital accounts (if any). Holders of Group E Units do not receive distributions during the Distribution Holiday. See Note 3 for



additional details. Group E Unit grants are accounted for as equity-based compensation. See Note 13 for additional information.

- **Group P Units**—Group P Units are limited partner interests issued to certain executive managing directors that are only entitled to future profits and gains upon satisfaction of certain service and market conditions. Each Group P Unit becomes exchangeable for one Class A Share (or the cash equivalent thereof), in each case upon satisfaction of certain service and market conditions at such time and, with respect to exchanges, to the extent there has been sufficient appreciation for a Group P Unit to achieve a book-up target and, subject to other conditions contained in the limited partnership agreements of the Sculptor Operating Partnerships, the Distribution Holiday has ended (or an earlier exchange date is established by the Exchange Committee). The Group P Units are entitled to share in residual assets upon liquidation, dissolution or winding up and become eligible to participate in any tag along right, in a change of control transaction or other liquidity event only to the extent that certain market conditions are met and to the extent of their relative positive capital accounts (if any). The terms of the Group P Units may be varied for certain executive managing directors. See Note 13 for additional information.
- **Preferred Units** The Preferred Units were non-voting preferred equity interests in the Sculptor Operating Partnerships. Preferred Units issued in 2016 and 2017 are collectively referred to as the "2016 Preferred Units." The 2016 Preferred Units were redeemed in full as a part of the Recapitalization. The Preferred Units issued in 2019 are referred to as the "2019 Preferred Units." The 2019 Preferred Units were redeemed in full at a 25% discount in the fourth quarter of 2020.

Executive managing directors hold a number of Class B Shares equal to the number of Group A Units, vested Group E Units, Group A-1 Units (to the extent the corresponding Class B Shares have not been canceled in connection with the vesting of certain Group E Units issued in connection with the Recapitalization, as further discussed in Note 3), and Group P Units held. Upon the exchange of a Group A Unit or Group P Unit for a Class A Share, the corresponding Class B Share is canceled and a Group B Unit is issued to Sculptor Corp. Class B Shares that relate to Group A-1 Units will be voted pro rata in accordance with the vote of the Class A Shares.

The following table presents the number of shares and units of the Registrant and the Sculptor Operating Partnerships, respectively, that were outstanding as of December 31, 2021:

	As of December 31, 2021
Sculptor Capital Management, Inc.	
Class A Shares	25,668,987
Class B Shares	33,613,023
RSAs (Note 13)	3,679,285
Warrants to purchase Class A Shares (Note 8)	4,338,015
Sculptor Operating Partnerships	
Group A Units	15,025,994
Group A-1 Units	9,244,477
Group B Units	25,668,987
Group E Units	13,009,152
Group P Units	5,455,715

In addition, the Company grants Class A restricted share units ("RSUs") and performance-based RSUs ("PSUs") to its employees and executive managing directors as a form of compensation. RSU and PSU grants are accounted for as equity-based compensation. See Note 13 for additional information.

# 2. SUMMARY OF SIGNIFICANT ACCOUNTING POLICIES

#### **Basis of Presentation**

These consolidated financial statements are prepared in accordance with U.S. generally accepted accounting principles ("GAAP") as set forth in the Financial Accounting Standards Board's ("FASB") Accounting Standards Codification ("ASC"). All intercompany transactions and balances have been eliminated in consolidation. The notes are an integral part of the Company's consolidated financial statements. Certain prior year amounts have been reclassified to conform to the current year presentation. In particular, the Company started presenting the tax receivable agreement liability as a stand-alone line item in the consolidated balance sheets.

# **Use of Estimates**

The preparation of financial statements in conformity with GAAP requires management to make estimates and assumptions that affect the amounts reported in the consolidated financial statements of the Company. The most critical of these estimates are related to (i) fair value measurements of the assets and liabilities of the funds, which impacts the Company's management fees and incentive income; (ii) the determination of whether or not to consolidate a variable interest entity or a voting interest entity; (iv) the estimate of future taxable income, which impacts the carrying amount of the Company's deferred income tax assets; (v) fair value measurements of investments in CLOs and warrant liabilities; and valuation of non-cash compensation. While management believes that the estimates utilized in preparing the consolidated financial statements are reasonable and prudent, actual results could differ materially from those estimates.

# **Foreign Currency**

The functional currency of substantially all of the Company's consolidated subsidiaries is the U.S. dollar, as their operations are considered extensions of the U.S. parent's operations. Monetary assets and liabilities denominated in foreign currencies are remeasured into U.S. dollars at the closing rates of exchange on the balance sheet date. Nonmonetary assets and liabilities denominated in foreign currencies are remeasured into U.S. dollars using the historical exchange rate. As a result, no transaction gains or losses are recognized for nonmonetary assets and liabilities. The profit or loss arising from foreign currencies due to changes in exchange rates are remeasured using the rate in effect on the date of any relevant transaction. Gains and losses on transactions denominated in foreign currencies due to changes in exchange rates are recorded within general, administrative and other. Unrealized gains and losses due to changes in exchange rates related to investments held in a currency other than an entity's functional currency are reported in net gains (losses) on investments in the consolidated statements of operations.

The Company has a subsidiary whose functional currency is the Euro, and the financial statements of such entity are translated into U.S. dollars using the exchange rates prevailing at the end of each reporting period, and the statement of operations of the entity is translated using the rate in effect on the date of any relevant transaction. Gains and losses arising from the translation of monetary assets and liabilities are recorded as a currency translation adjustment in the consolidated statements of comprehensive income (loss) and are included in accumulated other comprehensive income (loss) in the consolidated balance sheets.

# Consolidation

The Company's multi-strategy funds, open-end opportunistic credit funds and certain other funds are generally organized using a "master-feeder" structure. Fund investors, including the Company's executive managing directors, employees and other related parties, to the extent they invest in a given fund, generally invest directly into the feeder funds. These feeder funds are typically limited partnerships or limited companies that hold direct or indirect interests in a master fund. The master fund, together with its subsidiaries, is the primary investment vehicle for its feeder funds. The Company generally collects its management fees and incentive income from the feeder funds or subsidiaries of the feeder funds ("intermediate funds"), and generally does not collect any management fees or incentive income directly from the master funds.

# **DECEMBER 31, 2021**

The Company also organizes certain funds (e.g., its real estate funds and closed-end opportunistic credit funds) without the use of a master-feeder structure. These are typically organized as limited partnerships, in which the Company is the general partner and collects management fees and incentive income directly from these entities; however, in the case of the real estate funds, the Company collects management fees directly from those funds' investors.

CLOs are collateralized financing vehicles that issue notes to investors and use those proceeds to acquire various types of credit-related investments that serve as collateral for the notes. Senior notes issued by these vehicles make periodic payments based on a stated interest rate, while the most subordinated notes have no stated interest rate but receive periodic payments from excess cash flows remaining after periodic payments have been made to the other notes and for fees and expenses due.

The Company generally directs the activities of its funds through its role as general partner, investment manager, or CLO collateral manager.

The Company first evaluates whether it holds a variable interest in an entity. Where the Company holds a variable interest in an entity, it is required to determine whether it should consolidate the entity. Fee arrangements are not considered variable interests when they are commensurate with the level of effort required to provide services and include only terms, conditions, or amounts that are customarily present in arrangements for similar services negotiated at arm's length, and where the Company does not hold other interests in the entity that would absorb more than an insignificant amount of the variability of the entity.

Where the Company does not have a variable interest in the entity, it will not consolidate the entity. Where the Company has a variable interest, it is required to determine whether the entity will be considered as a Variable Interest Entity ("VIE") or Voting Interest Entity ("VOE"), the classification of which will determine the analysis that the Company is required to perform when determining whether it should consolidate the entity.

The consolidated financial statements include the accounts of the Registrant and entities in which it, directly or indirectly, is determined to have a controlling financial interest under the following set of guidelines:

- *VIEs*—The Company determines whether, if by design, an entity has any of the following characteristics: (i) equity investors who lack the characteristics of a controlling financial interest; (ii) the entity does not have sufficient equity at risk to finance its expected activities without additional subordinated financial support from other parties; or (iii) substantially all of the activities of the entity are performed on behalf of a party with disproportionately few voting rights. An entity with any one of these characteristics is a VIE. Partnerships, and similarly structured entities, will be considered as VIEs where a simple majority of third party investors with equity at risk are not able to exercise substantive kick-out or participating rights over the general partner.
- *VOEs*—Where an entity does not have the characteristics of a VIE, it is a VOE.

The determination of whether a fund or an entity is a VIE or a VOE is based on the facts and circumstances for each individual fund or entity in accordance with the guidelines described below. Classification of such entities is reassessed where there is a substantive change in the governing documents or contractual arrangements of the entity, to the capital structure of the entity or in the activities of the entity. The Company continuously reassesses whether it should consolidate a VIE or VOE.

# Funds that are VIEs

Funds that are VIEs are generally VIEs because fund investors are deemed to lack the characteristics of a controlling financial interest or the entity does not have sufficient equity at risk.

The party identified as the primary beneficiary of a VIE is required to consolidate the entity. A party is the primary beneficiary of a VIE where it has a controlling financial interest in the entity, which is defined as (i) the power to direct the

activities of the entity that most significantly impact the entity's economic performance; and (ii) the obligation to absorb losses or the right to receive benefits from the entity that could potentially be significant to the entity.

Where the Company holds a variable interest in an entity, it is required to determine whether it should consolidate the entity. Where the Company does not have a controlling financial interest, but is part of a related party group under common control that collectively has characteristics of a controlling financial interest, the Company may be required to determine which party within the related party group is more closely associated with the VIE and would therefore consolidate a VIE. This assessment would also be performed where power is shared within a related party group that collectively has characteristics of a controlling financial interest. For the purposes of determining whether it is the primary beneficiary of a fund that is a VIE, the Company considers its indirect economic interests in a VIE held through related parties that are under common control on a proportionate basis, consistent with the way it would evaluate its indirect economic interests held through related parties that are not under common control.

The types of funds that are VIEs and not consolidated are generally (i) master funds and intermediate fund vehicles for the Company's multi-strategy funds, as well as opportunistic credit, real estate and certain other fund vehicles, as third party investors in these entities have not been granted substantive removal rights; and (ii) CLOs, as they lack sufficient equity at risk to finance their expected activities without additional subordinated financial support from other parties. The Company does not consolidate VIEs where it does not have a controlling financial interest.

The Company did not consolidate any VIEs that were material as of December 31, 2021. For additional information related to our VIEs see Note 6.

# Funds and entities that are VOEs

Funds that are corporations, or similarly structured entities, that are not VIEs would be consolidated by the Company where the Company has a majority equity investment and has control over significant operating, financial and investing decisions of the entity. The Company will generally not consolidate partnerships, or similarly structured entities, that are not VIEs where a single investor or simple majority of third party investors with equity have the ability to exercise substantive kick-out or participating rights.

The types of funds that are VOEs and not consolidated by the Company are generally feeder funds of the Company's multi-strategy funds, as third party fund investors in these entities have been granted substantive removal rights.

## Consolidation of SPAC

On December 13, 2021, the Company's first sponsored consolidated SPAC, Sculptor Acquisition Corporation I ("SAC I"), completed its initial public offering raising gross proceeds of \$230.0 million, which included the underwriter's full exercise of their overallotment option. Prior to the completion of a business combination, Sculptor Acquisition Sponsor I, LLC, the sponsor of SAC I, a subsidiary of the Company, owns the majority of the Class B ordinary shares outstanding of SAC I. The Company consolidates SAC I under the voting interest model and reflects the results of SAC I as a consolidated entity. The SPAC's Class A ordinary shareholders have redemption rights that are considered to be outside of the Company's control, and as a result, these shares are presented as redeemable noncontrolling interests on the consolidated balance sheets.

Including the results of the consolidated entities may significantly increase the reported amounts of the assets, liabilities, revenues, expenses and cash flows in the accompanying consolidated financial statements; however, the consolidated entity's results included herein have no direct effect on income attributable to Sculptor Capital Management, Inc. or shareholders' deficit attributable to Class A shareholders. Economic ownership interests of the investors in the consolidated SPAC are reflected as redeemable non-controlling interests on the consolidated balance sheets.

# Allocations of Sculptor Operating Group Earnings and Capital

Prior to the Recapitalization, the attribution of net income (loss) of each Sculptor Operating Partnership was based on the relative ownership percentages of the Group A Units (noncontrolling interests) and the Group B Units (indirectly held by the Registrant). In applying the substantive profit-sharing arrangements in the Sculptor Operating Partnership limited partnership agreements to our consolidated financial statements, for periods subsequent to the Recapitalization and for the duration of the Distribution Holiday, we will allocate net income of each Sculptor Operating Partnership in any fiscal year solely to the Group B Units and any net loss on a pro rata basis based on the relative ownership percentages of the Group A Units and Group B Units. To the extent a Sculptor Operating Partnership incurs a net loss in an interim period, any net income recognized in a subsequent interim period in the same fiscal year is allocated on a pro rata basis to the extent of previously allocated net loss. Conversely, to the extent a Sculptor Operating Partnership recognizes net income in an interim period, any net loss incurred in a subsequent interim period in the same fiscal year is allocated solely to the Group B Units to the extent of previously allocated net income.

As of December 31, 2021, Group P Units are not participating in the earnings of the Sculptor Operating Group, as certain service and market performance conditions, as described in Note 13, have not been met as of the reporting period end.

See Note 4 for additional information regarding the Company's interest in the Sculptor Operating Group.

### **Noncontrolling Interests**

The Group A Units represent interests in the Sculptor Operating Group not held by the Company, and amounts attributable to these units are presented as noncontrolling interests in the consolidated balance sheets, and allocations to these interests are presented as net income (loss) attributable to noncontrolling interests in the consolidated statements of operations.

In 2021, the Company consolidated a SPAC which issued redeemable Class A Shares, and until the third quarter of 2019, the Company consolidated certain credit funds that it manages, wherein investors were able to redeem their interests on a monthly basis. Amounts relating to these interests in these funds and entities are presented as redeemable noncontrolling interests in the consolidated balance sheets. Profits and losses attributable to these interests are presented as net income (loss) attributable to redeemable noncontrolling interests in the consolidated statements of operations. Redeemable noncontrolling interests also included Preferred Units up until their redemption in November 2020, as described below.

The redeemable noncontrolling interests related to the SPAC were initially recorded at their original issue price, net of offering costs and the initial fair value of separately traded warrants. At each balance sheet date, the carrying value of the redeemable interest is presented at the redemption amount. The Company recognizes changes in the redemption amount immediately as they occur and adjusts the carrying value of the security at the end of each reporting period through a charge against additional paid-in capital for the difference between the carrying value of the SPAC's Class A ordinary shares, adjusted for SPAC's earnings attributable to noncontrolling interest holders, and their redemption value. As of December 31, 2021, all 23,000,000 Class A ordinary shares of the SPAC were classified outside of permanent equity. See Note 4 for additional information regarding noncontrolling interests.

# **Preferred Units**

Up until their redemption in November 2020, the Company presented Preferred Units as redeemable noncontrolling interests, outside of permanent equity on the Company's consolidated balance sheet, as the redemption of the Preferred Units have been effected in a manner not solely in control of the Company. The Company recorded the proceeds from the issuance and sale net of transactions costs. As the redemption of the Preferred Units was outside of the control of the Company, the Company carried the Preferred Units at redemption value at each period end. The change in redemption value was treated as a reduction of the common equity holders' interests in the Sculptor Operating Group. The pro rata share of the change in redemption value that was allocable to the Registrant was treated as an adjustment to net income (loss) attributable to Class A Shareholders when calculating earnings (loss) per Class A Share.

# **Revenue Recognition**

The Company provides asset management services to its customers, including certain administrative services related to the funds' operations, in exchange for management and incentive fees, which are included in the Company's agreements with its customers. The services provided in connection with the identified performance obligations are satisfied over time. The agreements are generally automatically renewed on an annual basis unless the agreements are terminated by the general partner or directors of the respective funds.

#### **Management Fees**

Management fees for the Company's multi-strategy funds typically range from 1.00% to 2.00% annually of Assets Under Management based on the net asset value of these funds. For the Company's opportunistic credit funds, management fees typically range from 0.75% to 1.75% annually based on the net asset value of these funds. Management fees for Institutional Credit Strategies, which primarily relate to CLOs, generally range from 0.25% to 0.50% annually based on the par value of the collateral and cash held in the CLOs. Management fees for the Company's real estate funds, exclusive of co-investment vehicles, generally range from 0.75% to 1.50% annually based on the amount of capital committed or invested during the investment period, and on the amount of invested capital after the investment period. Management fees are recognized over the period during which the related services are performed.

Management fees are generally calculated and paid to the Company on a quarterly basis in advance, based on the amount of Assets Under Management at the beginning of the quarter. Management fees are prorated for capital inflows and redemptions during the quarter. Accordingly, changes in the Company's management fee revenues from quarter to quarter are driven by changes in the quarterly opening balances of Assets Under Management, the relative magnitude and timing of inflows and redemptions during the respective quarter, as well as the impact of differing management fee rates charged on those inflows and redemptions.

The Company considers management fees to be a form of variable consideration, as the amount earned each quarter may depend on various contingencies, such as the value of Assets Under Management, capital inflows and outflows during the period, or changes in committed or invested capital. Management fees, however, are generally recognized at the end of each reporting period and are not subject to clawback and, therefore, the value of the management fees the Company is entitled to receive at the end of each quarter is generally no longer subject to the constraint.

A portion of the management fees the Company earns from its CLOs is subordinated to other obligations of the CLOs, including principal and interest on the notes issued by the CLOs. When certain overcollateralization tests are triggered, cash flows received on the underlying collateral in the CLOs that would have otherwise been distributed as subordinated management fees to the Company are redirected to pay principal and interest on the more senior obligations of the CLOs. In the event a CLO fails to satisfy one or more overcollateralization tests, the Company will stop recognizing management fees for the CLO until if and when the collateral tests are remedied and all fees are paid.

### **Incentive Income**

The Company earns incentive income based on the cumulative performance of the funds over a commitment period. The Company recognizes incentive income when such amounts are probable of not significantly reversing.

Incentive income is considered variable consideration, the recognition of which is subject to constraint. Incentive income is no longer constrained when it is probable that a significant reversal will not occur. Determining the amount of incentive income to record is subject to qualitative and quantitative factors including, where a fund is in its life-cycle, whether the Company has received or is entitled to receive incentive income distributions and potential sales of fund investments. The Company continuously evaluates whether there are additional considerations that could potentially impact the recognition of incentive income. To the extent that distributions have been received, but for which the recognition of incentive income is not appropriate, the Company will recognize a liability for unearned incentive income.

### **DECEMBER 31, 2021**

Incentive income is typically equal to 20% of the realized and unrealized profits, net of management fees, attributable to each fund investor in the Company's multi-strategy funds, open-end opportunistic credit funds and certain other funds. Incentive income excludes unrealized gains and losses attributable to investments that the Company, as investment manager, believes lack a readily ascertainable market value, are illiquid or should be held until the resolution of a special event or circumstance ("Special Investments"). For the Company's closed-end opportunistic credit funds, real estate funds and certain other funds, incentive income is typically equal to 20% of the realized profits, net of management fees, attributable to each fund investor. For CLOs, incentive income is typically 20% of the excess cash flows available to the holders of the subordinated notes.

The Company's ability to earn incentive income from some of its funds may be impacted by hurdle rates, whereby the Company is not entitled to incentive income until the investment returns exceed an agreed upon benchmark. For a portion of these assets subject to hurdle rates, once the investment performance has exceeded the hurdle rate, the Company may receive a preferential "catch-up" allocation, equal to a full 20% of the net profits attributable to investors in these assets.

All of the Company's multi-strategy funds and open-end opportunistic credit funds are subject to a perpetual loss carry forward, or perpetual "high-water mark," meaning the Company will not be able to earn incentive income with respect to positive investment performance it generates for a fund investor in any year following negative investment performance until that loss is recouped, at which point a fund investor's investment surpasses the high-water mark. The Company earns incentive income on any profits, net of management fees, in excess of the high-water mark.

The commitment period for most of the Company's multi-strategy Assets Under Management is for a period of one year on a calendar-year basis with incentive income recognized annually on December 31. The Company may also recognize incentive income related to fund investor redemptions at other times during the year, and on Assets Under Management subject to commitment periods that are longer than one year where the commitment period expires during the year. The Company may also recognize incentive income for tax distributions that the Company is entitled to that cover estimated tax obligations of the Company related to the management of certain funds, as such distributions are not subject to clawback once distributed to the Company.

See Note 12 for additional information regarding the Company's revenues.

# **Other Revenues**

Other revenues consist primarily of interest income on investments in CLOs and cash and cash equivalents and subrental income. Interest income is recognized on an effective yield basis. Subrental income is recognized on a straight-line basis over the lease term. For the years ended December 31, 2021, 2020, and 2019, the Company recognized \$4.8 million, \$7.0 million, and \$12.5 million, respectively, of interest income.

#### **Compensation and Benefits**

Compensation and benefits is comprised of salaries, employee benefits, payroll taxes, and discretionary and guaranteed cash bonus expense. The Company generally recognizes compensation and benefits expenses over the related service period.

# **Bonus Compensation**

On an annual basis, compensation and benefits comprise a significant portion of total expenses, with discretionary cash bonuses generally comprising a significant portion of total compensation and benefits. The Company accrues minimum annual discretionary cash bonus on a straight-line basis during the year. The total amount of discretionary cash bonuses ultimately recognized for the full year, which is determined in the fourth quarter of each year, could differ materially from the minimum amount accrued during the first three quarters of each year, as the total discretionary cash bonus is dependent upon a variety of factors, including fund performance for the year.

# **Equity-Based** Compensation

Compensation expense related to equity-classified share-based payments with a service condition is based on the grant-date fair value and recognized on a straight-line basis over the requisite service period for awards with both cliff vesting and graded vesting. The Company accounts for forfeitures on share-based compensation arrangements as they occur. The Company recognizes all income tax effects of awards within consolidated net income (loss) when the awards vest or are settled.

Compensation expense related to equity-classified share-based payments with market or performance conditions is based on the estimated fair value of the awards at the date of grant, using graded vesting, which separately considers and recognizes compensation expense over the requisite service period for each tranche. For awards with post-vesting performance conditions, at each reporting date, compensation expense is updated to reflect the fair value per share at the grant date, using the most probable outcome related to the underlying performance conditions.

For liability-classified share-based payments, the Company recognizes compensation expense over the requisite service period and adjusts to the fair value as of the end of the reporting period.

See Note 13 for additional information on the Company's equity-based compensation plans.

#### **Profit Sharing Arrangements**

The Company also has profit-sharing arrangements whereby certain employees and executive managing directors are entitled to a share of incentive income distributed to the Company from its real estate funds. To the extent that the payments made by the Company to the employees and executive managing directors are probable and reasonably estimable, the Company accrues these payments as compensation expense, which may occur prior to the recognition of the related incentive income.

# **Deferred Cash Interests (DCIs)**

DCIs are granted to certain employees and executive managing directors as a form of compensation. DCIs generally vest over a three year period, subject to an employee's or executive managing director's continued service. Upon vesting, the Company pays the employee or executive managing director an amount in cash equal to the notional investment in specified funds represented by the DCIs, as adjusted for fund performance over the service period. Except as otherwise provided in the relevant deferred cash interest plan or in an award agreement, in the event of a termination of the employee's or executive managing director's service, any portion of the DCIs that are unvested as of the date of termination will be forfeited. The Company recognizes the total notional investment as compensation expense, as adjusted for notional fund performance, over the related service period.

# **Income Taxes**

Deferred income tax assets and liabilities resulting from temporary differences between the GAAP and tax bases of assets and liabilities are measured at the balance sheet date using enacted income tax rates expected to apply to taxable income in the years the temporary differences are expected to reverse. The Company offsets deferred income tax assets and liabilities for presentation in its consolidated balance sheets when such assets and liabilities are within the same legal entity and related to the same taxing jurisdiction.

The realization of deferred income tax assets depends upon the existence of sufficient taxable income within the carryback or carryforward periods under the enacted tax law in the applicable tax jurisdiction. A valuation allowance is established when management determines, based on available information, that it is more likely than not that deferred income tax assets will not be realized. Significant judgment is required in determining whether a valuation allowance should be established, as well as the amount of such allowance.

# NOTES TO CONSOLIDATED FINANCIAL STATEMENTS

#### **DECEMBER 31, 2021**

The Company recognizes the income tax accounting effects of changes in tax law or rates (including retroactive changes) in the period of enactment. Future events such as changes in tax legislation could have an impact on the provision for income taxes and the effective income tax rate. Any such changes could significantly affect the amounts reported in the consolidated financial statements in the year these changes occur.

The Company records interest and penalties related to income taxes within income taxes in the consolidated statements of operations.

### **Comprehensive Income (Loss)**

Comprehensive income consists of net income and other comprehensive income. The Company's other comprehensive income is comprised of foreign currency translation adjustments associated with the Company's Euro denominated subsidiary and related income tax effects. The Company would release income tax effects from accumulated other comprehensive income if and when the investment in the foreign entity is sold or liquidated.

# Cash and Cash Equivalents and Restricted Cash

The Company considers highly-rated liquid investments that have an original maturity of three months or less from the date of purchase to be cash equivalents. Cash equivalents (excluding investments in U.S. government obligations, as discussed below) are recorded at amortized cost plus accrued interest. Interest income from cash and cash equivalents is recorded in other revenues in the consolidated statements of operations. As of December 31, 2021, excluding investments in U.S. government obligations, substantially all of the Company's cash and cash equivalents were held with one major financial institution, which exposes the Company to a certain degree of credit risk concentration.

Restricted cash represents the security deposit on the New York office lease, as well as amounts that are restricted as to usage due to regulatory reasons. Restricted cash and cash equivalents of SAC I are held in a trust account and include money market funds consisting of U.S. Treasury bills with original maturities of 60 days or less when purchased, that were purchased with funds raised through the initial public offering of the consolidated entity. The \$234.6 million in funds as of December 31, 2021, are restricted for use and may only be used for purposes of completing an initial business combination or redemption of public shares as set forth in SAC I's trust agreement. The restricted cash of SAC I is separately presented in restricted cash of consolidated entities on the consolidated balance sheets.

#### Investments

### Investments in CLOs

The Company elected to measure its investments in CLOs at fair value through consolidated net income (loss). Changes in fair value of these investments are included within net gains on investments in the consolidated statements of operations. The Company accrues interest income on its investments in CLOs using the effective interest method.

### Investments in Other Funds

The Company's equity investments in funds, where the Company exercises significant influence but for which the Company has not elected the fair value option, are accounted for under the equity method of accounting. The Company recognizes its share of earnings within net gains on investments in the consolidated statements of operations. The carrying amounts of equity method investments are recorded in investments in the consolidated balance sheets.

# Investments in U.S. Government Obligations

The Company invests in U.S. government obligations to manage excess liquidity. These investments are carried at fair value, as the Company has elected the fair value option. Interest income on such securities is separately presented from the overall

NOTES TO CONSOLIDATED FINANCIAL STATEMENTS

#### **DECEMBER 31, 2021**

change in fair value and is recognized in other revenues in the consolidated statements of operations. Any remaining change in fair value of such securities is recognized in net gains on investments in the consolidated statements of operations. These investments are recorded in the consolidated balance sheet within cash and cash equivalents for investments with an original maturity from the date of purchase of three months or less, and within investments for those longer than three months. Interest income and changes in fair value of these investments were immaterial for the years ended December 31, 2021, 2020 and 2019.

#### **Transfers of Financial Assets**

Historically, the Company purchased loans in the open market and sold the loans at cost to CLOs it manages. The Company accounted for the transfers of these loans as sales upon meeting the following requirements: (i) the transferred assets were legally isolated from the Company; (ii) holders of the notes issued by the CLO (other than the Company) had the right to sell or pledge their notes; and (iii) the Company did not maintain effective control over the transferred loans. See Note 5 for additional information.

#### Leases

Right-of-use assets and liabilities related to operating leases are included within operating lease assets and operating lease liabilities, respectively, in the Company's consolidated balance sheets. Right-of-use assets and liabilities related to finance leases are included within other assets and other liabilities, respectively, in the Company's consolidated balance sheets.

The Company determines if an arrangement is a lease at inception. Right-of-use lease assets and lease liabilities are recognized at commencement date based on the present value of lease payments over the lease term. Right-of-use lease assets represent the Company's right to use a leased asset for the lease term and lease liabilities represent the Company's obligation to make lease payments arising from the lease. The Company does not recognize right-of-use lease assets and lease liabilities for leases with an initial term of one year or less.

As the Company's leases do not provide an implicit rate, the Company uses its estimated incremental borrowing rate based on information available at the lease commencement date in determining the present value of lease payments. The determination of an appropriate incremental borrowing rate requires judgment. The Company determines its incremental borrowing rate based on publicly available data for instruments with similar characteristics, including recently issued debt, as well as other factors.

The operating lease assets include any lease payments made and excludes lease incentives. Lease terms include options to extend or terminate when it is reasonably certain that the Company will exercise that option. In addition, the Company separates lease and non-lease components embedded within lease agreements, except for data center leases.

Lease expense for operating lease payments, which is comprised of amortization of right-of-use assets and interest accretion on lease liabilities, is generally recognized on a straight-line basis over the lease term and included within general, administrative and other expenses in the consolidated statements of operations. Amortization of right-of-use lease assets related to finance leases is included within general, administrative and other expenses and interest accretion on lease liabilities related to finance leases is included within interest expense.

Subrental income is recognized on a straight-line basis over the lease term and is included within other revenues in the consolidated statements of operations. Where the Company has entered into a sublease arrangement, the Company will evaluate the lease arrangement for impairment. To the extent an impairment of the right-of-use lease asset is recognized, the Company will amortize the remaining lease asset on a straight-line basis over the remaining lease term.

#### **Fixed Assets**

Fixed assets are recorded at cost less accumulated depreciation and amortization within other assets, net in the consolidated balance sheets. The Company evaluates fixed assets for impairment whenever events or changes in circumstances

## NOTES TO CONSOLIDATED FINANCIAL STATEMENTS

#### **DECEMBER 31, 2021**

indicate that an asset's carrying value may not be fully recovered. Depreciation and amortization of fixed assets are calculated using the straight-line method over the following depreciable lives: the shorter of the related lease term or expected useful life for leasehold improvements and 3 years to 7 years for all other fixed assets.

#### Goodwill

Goodwill is included within other assets, net in the Company's consolidated balance sheets and relates to the Company's 2007 acquisition of a noncontrolling interest in its real estate business. The Company tests goodwill for impairment on an annual basis or more frequently if events or circumstances justify conducting an interim test.

## **Debt Obligations**

Debt obligations are carried at amortized cost and are reported net of any debt issuance costs, discounts and premiums. Debt issuance costs, discounts and premiums are amortized to interest expense over the life of the instrument using the effective interest method. Unamortized debt issuance costs, discounts and premiums are written off to net losses on retirement of debt in the consolidated statements of operations when the Company prepays borrowings prior to maturity.

#### Warrant Liabilities

Warrants of the Company are classified as liabilities due to the cash settlement feature in the event of a change in control specified in the warrant agreements. Warrants of the consolidated SPAC are classified as derivative liabilities as they are not considered indexed to the SPAC's stock and due to their tender offer provisions outlined in the underlying agreement. Warrant liabilities are recognized at fair value, with changes in fair value included in other loss in the consolidated statements of operations.

## Securities Sold Under Agreements to Repurchase

Securities sold under agreements to repurchase ("repurchase agreements") are accounted for as collateralized financing transactions. The Company provides securities to counterparties to collateralize amounts borrowed under repurchase agreements on terms that permit the counterparties to repledge or resell the securities to others. Securities transferred to counterparties under repurchase agreements are included within investments in the consolidated balance sheets. Cash received under a repurchase agreement is recognized as a liability within securities sold under agreements to repurchase in the consolidated balance sheets. Interest expense is recognized on an effective yield basis and is included within interest expense in the consolidated statements of operations. See Note 9 for additional information.

#### **Policies of Consolidated Entities**

In 2021, the Company consolidated a SPAC. The SPAC accrues interest income on money market investments held in a trust account, and incurs certain operational expenses related to legal, insurance and deal research costs. The SPAC issued warrants which are described earlier in this note.

Until the third quarter of 2019, the Company consolidated certain credit funds. These funds were considered investment companies for GAAP purposes. Pursuant to specialized accounting guidance for investment companies and the retention of that guidance in the Company's consolidated financial statements, the investments held by the consolidated entities were reflected in the consolidated financial statements at their estimated fair values. The Company continues to consolidate certain funds that are currently not material to the Company's consolidated financial statements.

#### **Income of Consolidated Entities**

Income of consolidated entities consisted of fee revenue, interest income, dividend income and other miscellaneous items. Interest income was recorded on an accrual basis. Dividend income was recorded on the ex-dividend date, net of

withholding taxes, if applicable. Premiums and discounts were amortized and accreted, respectively, to income of consolidated entities in the consolidated statements of operations.

#### **Expenses of Consolidated Entities**

Expenses of consolidated entities consisted of general, administrative and other miscellaneous expenses, as well as interest expense. Interest expense was recorded on an accrual basis.

### **Recently Adopted Accounting Pronouncements**

No changes to GAAP that went into effect in the year ended December 31, 2021, had a material effect on the Company's consolidated financial statements.

#### **Future Adoption of Accounting Pronouncements**

No changes to GAAP that are not yet effective are expected to have a material effect on the Company's consolidated financial statements.

#### **3. RECAPITALIZATION**

On February 7, 2019, the Company completed the Recapitalization, which included a series of transactions that involved the reallocation of certain ownership interests in the Sculptor Operating Partnerships to existing members of senior management, the Distribution Holiday and various other related transactions.

As part of the Recapitalization in February 2019, (i) \$200.0 million of the 2016 Preferred Units was restructured into Debt Securities (as described in Note 8) and (ii) \$200.0 million of the 2016 Preferred Units was restructured into 2019 Preferred Units. As a result of the Recapitalization, Preferred Units reported in redeemable noncontrolling interests in the Company's balance sheet decreased to a balance of \$150.0 million, which represented the redemption value of the 2019 Preferred Units net of the negotiated prepayment discount available as of that date. The adjustment to the redemption value was taken as an adjustment to the net income (loss) allocable to Class A Shareholders. The restructuring of the 2016 Preferred Units into Debt Securities resulted in the Company initially recognizing the Debt Securities at fair value of \$167.8 million net of discount and debt issuance costs, and the discounts and debt issuance costs were amortized through interest expense through the date the Debt Securities were repaid in November 2020.

## **Reallocation of Equity**

In connection with the Recapitalization, holders of Group A Units collectively reallocated 35% of their Group A Units to existing members of senior management and for potential grants to new hires. The reallocation was effected by (i) recapitalizing such Group A Units into Group A-1 Units, and (ii) creating and making grants to existing members of senior management (and reserving for future grants to active managing directors and new hires) of Group E Units, which were treated as new grants of equity-based compensation. An equivalent number of Group A-1 Units will be canceled at such time and to the extent that Group E Units vest and achieve a book-up. Upon vesting, holders of Group E Units that were received in connection with the reallocation of Group A Units will be entitled to vote a corresponding number of Class B Shares previously allocated to Group A-1 Units. Until such time as the relevant Group E Units become vested, the Class B Shares corresponding to the Group A-1 Units will be voted pro rata in accordance with the vote of the Class A Shares. In connection with the Recapitalization, the holders of the 2016 Preferred Units forfeited an additional 749,813 Group A Units (which were recapitalized into Group A-1 Units). As a result of the reallocation of equity and related income tax effects of Recapitalization, the Company recorded \$37.8 million to additional paid-in capital and a reduction of \$39.1 million to noncontrolling interests in the year ended December 31, 2019.

### **Distribution Holiday**

The Sculptor Operating Partnerships initiated the Distribution Holiday on the Group A Units, Group E Units and Group P Units and on certain RSUs that will terminate on the earlier of (x) 45 days after the last day of the first calendar quarter as of which the achievement of \$600.0 million of Distribution Holiday Economic Income (as defined in the Sculptor Operating Partnerships' limited partnership agreements) is realized and (y) April 1, 2026.

During the Distribution Holiday, (i) the Sculptor Operating Partnerships shall only make distributions with respect to Group B Units, (ii) the performance thresholds of Group P Units, PSUs and RSAs shall be adjusted to take into account performance and distributions during such period, and (iii) RSUs will continue to receive dividend equivalents in respect of dividends or distributions paid on the Class A Shares. For certain executive managing directors, distributions on RSUs, as well as distributions counted in determining whether market performance conditions of Group P Units, RSAs, PSUs are met, are limited to an aggregate amount not to exceed \$4.00 per Group P Unit, PSU, RSAs or RSU, as applicable, cumulatively during the Distribution Holiday. Following the termination of the Distribution Holiday, Group A Units and Group E Units (whether vested or unvested) shall receive distributions even if such units have not been booked-up.

The Distribution Holiday was effective retroactively to October 1, 2018. As a result, in the year ended December 31, 2019, the Company recorded an increase of \$37.8 million to additional paid-in capital and a reduction of \$39.1 million to noncontrolling interests to reallocate a portion of pre-Recapitalization earnings and related income tax effects from noncontrolling interests to the Company's additional paid-in capital. Such adjustment is recorded within Recapitalization adjustment in the consolidated statement of shareholders' equity (deficit).

### 4. NONCONTROLLING INTERESTS

Noncontrolling interests represent ownership interests in the Company's subsidiaries held by parties other than the Company, and primarily relate to the Group A Units held by executive managing directors.

Prior to the Recapitalization, the attribution of net income (loss) of each Sculptor Operating Partnership was based on the relative ownership percentages of the Group A Units (noncontrolling interests) and the Group B Units (indirectly held by the Registrant). In applying the substantive profit-sharing arrangements in the Sculptor Operating Partnerships' limited partnership agreements to the Company's consolidated financial statements, for periods subsequent to the Recapitalization and for the duration of the Distribution Holiday, the Company will allocate net income of each Sculptor Operating Partnership in any fiscal year solely to the Group B Units and any net loss on a pro rata basis based on the relative ownership percentages of the Group A Units and Group B Units. To the extent a Sculptor Operating Partnership incurs a net loss in an interim period, any net income recognized in a subsequent interim period in the same fiscal year is allocated solely to the Group B Units to the extent of previously allocated net loss. Conversely, to the extent a Sculptor Operating Partnership recognizes net income in an interim period, any net loss incurred in a subsequent interim period in the same fiscal year is allocated solely to the Group B Units to the extent of previously allocated net income.

Noncontrolling interests are presented as a separate component of shareholders' equity on the Company's consolidated balance sheets. The primary components of noncontrolling interests are separately presented in the Company's consolidated statements of changes in shareholders' equity (deficit) to distinguish the shareholders' equity (deficit) attributable to Class A shareholders and noncontrolling interest holders. Net income (loss) includes the net income (loss) attributable to the holders of noncontrolling interest on the Company's consolidated statements of operations.

#### **Sculptor Operating Group Ownership**

The Company's equity interest in the Sculptor Operating Group increased to 47.8% as of December 31, 2021, from 44.1% as of December 31, 2020. Changes in the Company's interest in the Sculptor Operating Group have historically been, and in the future may be, driven by the following: (i) the exchange of Group A Units, Group P Units and RSAs for Class A Shares, at which time the related Class B Shares are also canceled; (ii) the issuance of Class A Shares under the Company's Amended and

## **DECEMBER 31, 2021**

Restated 2007 Equity Incentive Plan and 2013 Incentive Plan related to the settlement of Class A restricted share units (the "RSUs") or Class A performance-based RSUs (the "PSUs"); (iii) the forfeiture of Group A Units and participating Group P Units by a departing executive managing director; and (iv) the repurchase of Class A Shares and Group A Units. The Company's interest in the Sculptor Operating Group is expected to continue to increase over time as additional Class A Shares are issued upon the exchange of Group A Units and Group P Units, as well as the settlement of vested RSUs, PSUs and RSAs. Additionally, the Company's economic interest in the Sculptor Operating Group P Units begin to participate, as described in Note 13.

The table below sets forth the calculation of noncontrolling interests related to the Group A Units for each Sculptor Operating Partnership (rounding differences may occur). The blended participation percentages presented below take into account ownership changes throughout the periods presented. In addition, the blended participation percentages in 2019 take into account the difference in methodology described above for the period prior to the Recapitalization Date compared to the period following the Recapitalization Date. For example, Sculptor Capital Advisors LP had net income in the period prior to the Recapitalization Date, and as a result, allocates a portion of its net income for the year ended December 31, 2019 to the Group A Units.

		Year Ended December 31,						
		2021		2020		2019		
			(do	ollars in thousands)				
Sculptor Capital LP								
Net loss	\$	(1,922)	\$	(56,514)	\$	(101,557)		
Blended participation percentage		37 %		41 %		43 %		
Net Loss Attributable to Group A Units	\$	(710)	\$	(23,259)	\$	(43,612)		
Sculptor Capital Advisors LP								
Net (loss) income	\$	(36,803)	\$	155,967	\$	37,667		
Blended participation percentage		37 %		0 %		18 %		
Net (Loss) Income Attributable to Group A Units	<u>\$</u>	(13,589)	\$		\$	6,695		
Sculptor Capital Advisors II LP								
Net income	\$	59,129	\$	128,295	\$	56,953		
Blended participation percentage		0 %		0 %		0 %		
Net Income Attributable to Group A Units	<u>\$</u>		\$		\$			
Total Sculptor Operating Group								
Net income (loss)	\$	20,404	\$	227,748	\$	(6,937)		
Blended participation percentage		-70 %		-10 %		n/m		
Net Loss Attributable to Group A Units	\$	(14,299)	\$	(23,259)	\$	(36,917)		

n/m - not meaningful

## **DECEMBER 31, 2021**

The following table presents the components of the net loss attributable to noncontrolling interests:

	Year Ended December 31,					
	2021	2020			2019	
		(do	llars in thousands)			
\$	(14,299)	\$	(23,259)	\$	(36,917)	
	2,983		303		733	
\$	(11,316)	\$	(22,956)	\$	(36,184)	

The following table presents the components of the shareholders' equity attributable to noncontrolling interests:

	December 31, 2021	December 31, 2020
	(dollars in	thousands)
Group A Units	\$ 431,304	\$ 433,756
Other	15,165	11,592
	\$ 446,469	\$ 445,348

## **Redeemable noncontrolling interests**

The Preferred Units (which were redeemed in the fourth quarter of 2020) and fund investors' interests in certain consolidated entities (which were deconsolidated in the third quarter of 2019) were redeemable outside of the Company's control. These interests were classified within redeemable noncontrolling interests in the consolidated balance sheets. In 2021, the Company consolidated the SPAC it sponsors. The Class A shares issued by the consolidated SPAC are redeemable for cash by the public shareholders in the event the SPAC is unable to complete a business combination or a tender offer provision by a set date. Therefore, the investors' interests in the SPAC are classified within redeemable noncontrolling interests in the consolidated balance sheets. The following table presents the activity in redeemable noncontrolling interests:

			Y	ear En	ded December	31,					
	 2021		2020			2019					
	 SPAC	Pr	eferred Units	Funds		Preferred Units			Total		
				(dolla	rs in thousands	)					
Beginning balance	\$ 	\$	150,000	\$	157,660	\$	420,000	\$	577,660		
SPAC initial carrying value	209,238		_		_						
Change in redemption value of Class A Shares of consolidated SPAC	25,924		_		_						
Fair value of Debt Securities exchanged for 2016 Preferred Units	_		_		_		(167,799)		(167,799)		
Fair value of 2019 Preferred Units exchanged for 2016 Preferred Units	_		_		_		(137,759)		(137,759)		
Issuance of 2019 Preferred Units, net of issuance costs	_		_		_		136,964		136,964		
Change in redemption value of Preferred Units	_		6,952		_		(101,406)		(101,406)		
Redemption of 2019 Preferred Units, net of discount	_		(156,952)		_						
Capital contributions	_		_		3,747				3,747		
Capital distributions	_		_		(126,778)				(126,778)		
Funds deconsolidation	_		_		(43,374)				(43,374)		
Comprehensive income	(562)		_		8,745				8,745		
Ending Balance	\$ 234,600	\$		\$	_	\$	150,000	\$	150,000		

#### Exchange of Group A Units for Class A Shares and Cash

On November 3, 2021, the Company exchanged 993,512 Sculptor Operating Group A Units held by certain former executive managing directors for a combination of \$11.1 million cash and 313,847 Class A Shares. The Company exchanged 397,404 Group A Units for 313,847 Class A Shares at an exchange ratio of 0.8 Class A Shares per Group A Unit and repurchased 596,108 Group A Units at a price per unit of \$18.62, for an aggregate of \$11.1 million. Following such exchange and repurchase, 993,512 Group A Units were canceled. In addition, pursuant to the terms of the exchange agreement by and among the Company and such former executive managing directors, 534,969 Group A-1 Units held by such former executive managing directors were canceled. 1,345,574 Class B Shares were also canceled.

As a result of the transaction, the Company recorded a decrease to paid in capital of \$4.0 million and a decrease to noncontrolling interests of \$4.1 million. The Class A Share exchange also generated an increase to the tax receivable liability of \$3.4 million. The exchange for Class A Shares and cash, also resulted in \$6.5 million of additional deferred income tax assets for tax deductible goodwill, that is expected to be subsequently amortized, and result in future taxable deductions and cash savings to the Company. The net increase in the deferred income tax assets was recorded as an increase to paid-in capital.

#### 5. INVESTMENTS AND FAIR VALUE DISCLOSURES

The following table presents the components of the Company's investments as reported in the consolidated balance sheets:

	Decen	iber 31, 2021	Decen	iber 31, 2020
		(dollars in	thousands	3)
U.S. government obligations, at fair value	\$	205,400	\$	104,295
CLOs, at fair value		219,510		205,510
Equity method investments		158,712		105,169
Total Investments	\$	583,622	\$	414,974

December 21 2021

December 21 2020

The Company invests in U.S. government obligations to manage excess liquidity, and these investments are carried at fair value under the fair value option election. Changes in fair value are recorded within net gains on investments in the consolidated statements of operations.

CLOs, at fair value, consist of investments in notes of unconsolidated CLOs and are carried at fair value under the fair value option. Changes in fair value are included within net gains on investments in the consolidated statements of operations.

The Company's equity investments include investments in funds, which are not consolidated, but in which the Company exerts significant influence. The Company has not elected the fair value option and accounts for such investments under the equity method. The Company recognizes its share of the underlying earnings of such entities within net gains on investments in the consolidated statements of operations. The carrying amounts of equity method investments are recorded in investments in the consolidated balance sheets. Refer to Note 17 for details of the related party nature of such investments.

#### **Fair Value Disclosures**

Fair value represents the price that would be received upon the sale of an asset or paid to transfer a liability in an orderly transaction between market participants as of the measurement date (i.e., an exit price). The Company and the funds it manages hold a variety of investments, certain of which are not publicly traded or that are otherwise illiquid. Significant judgement and estimation go into the assumptions that drive the fair value of these investments. The fair value of these investments may be estimated using a combination of observed transaction prices, prices from third parties (including independent pricing services and relevant broker quotes), models or other valuation methodologies based on pricing inputs that are neither directly nor indirectly market observable. Due to the inherent uncertainty of valuations of investments that are determined to be illiquid or do

not have readily ascertainable fair values, the estimates of fair value may differ from the values ultimately realized, and those differences can be material.

GAAP establishes a hierarchical disclosure framework that prioritizes and ranks the level of market price observability used in measuring assets and liabilities at fair value. Market price observability is impacted by a number of factors, including the type and the specific characteristics of the financial instrument. Financial instruments with readily available, actively quoted prices or for which fair value can be measured from actively-quoted prices generally will have a higher degree of market price observability and lesser degree of judgment used in measuring fair value.

Financial instruments measured at fair value are classified and disclosed into one of the following categories based on the observability of inputs used in the determination of fair values:

- Level I Quoted prices that are available in active markets for identical financial instruments as of the reporting date. The types of financial instruments that would generally be included in this category are certain listed equities, U.S. government obligations and certain listed derivatives.
- Level II Quotations received from dealers making a market for financial instruments ("broker quotes"), valuations obtained from independent thirdparty pricing services, the use of models or other valuation methodologies based on pricing inputs that are either directly or indirectly market observable as of the measurement date. The types of financial instruments that would generally be included in this category are certain corporate bonds, certain credit default swap contracts, certain bank debt securities, certain commercial real estate debt, less liquid equity securities, forward contracts and certain over the-counter ("OTC") derivatives where the fair value is based on observable inputs. These financial instruments exhibit higher levels of liquid market observability as compared to Level III financial instruments.
- Level III Pricing inputs that are unobservable in the market and includes situations where there is little, if any, market activity for the financial instrument. The inputs into the determination of fair value of financial instruments in this category may require significant management judgment or estimation. The fair value of these financial instruments may be estimated using a combination of observed transaction prices, independent pricing services, relevant broker quotes, models or other valuation methodologies based on pricing inputs that are neither directly or indirectly market observable (e.g., cash flows, implied yields, EBITDA multiples). The types of financial instruments that would generally be included in this category include CLOs, warrant liabilities, certain credit default swap contracts, certain bank debt securities, certain OTC derivatives, asset-backed securities, collateralized debt obligations and investments in affiliated credit funds.

In certain cases, the inputs used to measure fair value may fall into different levels of the fair value hierarchy. In such cases, a financial instrument's level within the fair value hierarchy is based on the lowest level of input that is significant to the fair value measurement. The assessment of the significance of a particular input to the fair value measurement in its entirety requires judgment and considers factors specific to the financial instrument when the fair value is based on unobservable inputs.

For financial instruments for which the Company uses independent pricing services for valuation, the Company performs analytical procedures and compares independent pricing service valuations to other vendors' pricing as applicable. The Company also performs due diligence reviews on independent pricing services on an annual basis and performs other due diligence procedures as may be deemed necessary.

### Fair Value Measurements Categorized within the Fair Value Hierarchy

The following table summarizes the Company's financial assets and liabilities measured at fair value on a recurring basis within the fair value hierarchy as of December 31, 2021:

	 As of December 31, 2021									
	 Level I	Level II		Level III			Total			
			(dollars in	thou	isands)					
Assets, at Fair Value										
Included within investments:										
U.S. government obligations	\$ 205,400	\$	_	\$		\$	205,400			
CLOs <sup>(1)</sup>	\$ _	\$	_	\$	219,510	\$	219,510			
Included within restricted cash and cash equivalents of consolidated entities:										
U.S. government obligations	\$ 234,601	\$	_	\$		\$	234,601			
Liabilities, at Fair Value										
Warrants	\$ 	\$	_	\$	65,287	\$	65,287			
Warrants of consolidated SPAC	\$ —	\$	_	\$	7,590	\$	7,590			

(1) As of December 31, 2021, investments in CLOs had contractual principal amounts of \$205.9 million outstanding, which excludes the Company's investments in subordinated tranches of the notes, as these do not have contractual principal payments.

The following table summarizes the Company's financial assets and liabilities measured at fair value on a recurring basis within the fair value hierarchy as of December 31, 2020:

	As of December 31, 2020							
		Level I		Level II Level III		Level III		Total
				(dollars in	thou	sands)		
Assets, at Fair Value								
Included within cash and cash equivalents:								
U.S. government obligations	\$	29,999	\$	_	\$	_	\$	29,999
Included within investments:								
U.S. government obligations	\$	104,295	\$	—	\$	_	\$	104,295
CLOs <sup>(1)</sup>	\$	_	\$	_	\$	205,510	\$	205,510
Liabilities, at Fair Value								
Warrants	\$	_	\$	—	\$	37,827	\$	37,827

(1) As of December 31, 2020, investments in CLOs had contractual principal amounts of \$194.5 million outstanding, which excludes the Company's investments in subordinated tranches of the notes, as these do not have contractual principal payments.

## Reconciliation of Fair Value Measurements Categorized within Level III

Gains and losses on investments categorized within Level III, excluding those related to foreign currency translation adjustments, are recorded within net gains on investments in the consolidated statements of operations. Gains and losses related to foreign currency translation adjustments are recorded in the statements of comprehensive income (loss). Amortization of

## **DECEMBER 31, 2021**

premium, accretion of discount and foreign exchange gains and losses on non-U.S. dollar investments are also included within gains and losses in the tables below. Changes in fair value of warrant liabilities is included in other (loss) income in the consolidated statements of operations. Changes in fair value of warrant liabilities of the consolidated entity is included in net (losse) gains of consolidated entities in the consolidated statements of operations.

The following table summarizes the changes in the Company's Level III financial assets and liabilities for the year ended December 31, 2021:

	D	ecember 31, 2020	Purchases / Issuances	estment Sales Settlements	Gains / (Losses) Included in Earnings		icluded in Ó Compre		D	ecember 31, 2021
				(dollars	in the	ousands)				
Assets, at Fair Value										
Included within investments:										
CLOs	\$	205,510	\$ 41,296	\$ (16,460)	\$	1,019	\$	(11,855)	\$	219,510
Liabilities, at Fair Value										
Warrants	\$	37,827	\$ —	\$ —	\$	(27,460)	\$	—	\$	65,287
Warrants of consolidated SPAC	\$	_	\$ 7,590	\$ _	\$	—	\$	—	\$	7,590

The following table summarizes the changes in the Company's Level III financial assets for the year ended December 31, 2020:

	D	ecember 31, 2019	rchases / suances	estment Sales Settlements	Gains / (Losses) Included in Earnings		cluded in Ó Compr		De	ecember 31, 2020
				(dollars	in thousands	i)				
Assets, at Fair Value										
Included within investments:										
CLOs	\$	182,870	\$ 26,666	\$ (13,973)	\$ (2	,056)	\$	12,003	\$	205,510
Liabilities, at Fair Value										
Warrants	\$	—	\$ 30,279	\$ —	\$ (7	,548)	\$	—	\$	37,827

The table below summarizes the net change in unrealized gains and (losses) on the Company's Level III financial instruments still held as of the reporting date:

	 Year Ended	December	31,	
	 2021		2020	
	(dollars in thousands)			
Assets, at Fair Value				
Included within investments:				
CLOs	\$ (10,081)	\$	9,947	
Liabilities, at Fair Value				
Warrants	\$ (27,460)	\$	(7,548)	

### Valuation Methodologies for Fair Value Measurements Categorized within Level III

Investments in CLOs are valued using independent pricing services. The Company performs procedures over the values provided by the pricing services as discussed above. Warrant liabilities of the Company are valued by independent pricing services using a Black-Scholes option pricing model, for which the Company's Class A share price, warrant exercise price, risk free rate, volatility, dividend yield, redemption trigger price and term to expiry are the primary inputs to the valuation. Warrant liabilities of the consolidated SPAC are valued by independent pricing services using a Monte Carlo simulation model, for which SAC I's Class A share price, exercise price, risk free rate, volatility and term to expiry are the primary inputs to the valuation. The Company reviews inputs, assumptions and valuation methodologies used in the warrants' valuations.

The significant unobservable quantitative input used for the fair value measurements of the warrant liabilities of the Company and of the consolidated SPAC, which are categorized as Level III under the fair value hierarchy, was volatility. For the warrant liabilities of the Company, the volatility used in the fair value measurement was 55.00%, and 50.00% on November 13, 2020 (initial measurement) and December 31, 2021, respectively. For the warrant liabilities of the consolidated SPAC, the volatility used in both the initial fair value measurement on December 13, 2021 (initial measurement) and December 31, 2021 was 13.00%.

### Financial Instruments Not Measured at Fair Value

Management estimates that the carrying value of the Company's financial instruments not measured at fair value, including its debt obligations and repurchase agreements, approximated their fair values as of December 31, 2021. The fair value measurements for the Company's debt obligations and repurchase agreements are categorized as Level III within the fair value hierarchy and were determined using independent pricing services.

## Loans Sold to CLOs Managed by the Company

From time to time the Company may sell loans to CLOs managed by the Company. These loans are purchased by the Company in the open market and simultaneously sold for cash to the CLOs. The loans are accounted for as transfers of financial assets as they meet the criteria for derecognition under U.S. GAAP. No loans were sold in each of the years ended December 31, 2021 and 2020. The Company invests in senior secured and subordinated notes issued by certain CLOs to which it sold loans in the past. These investments represent retained interests to the Company and are in the form of a 5% vertical strip (i.e., 5% of each of the senior and subordinated tranches of notes issued by each CLO). The retained interests are reported within investments on the Company's consolidated balance sheet. As of December 31, 2021 and 2020, the Company's investments in these retained interests had a fair value of \$87.9 million and \$90.3 million, respectively.

The Company is subject to risks associated with the performance of the underlying collateral and the market yield of the assets. The Company's risk of loss from retained interest is limited to its investments in these interests. The Company receives quarterly payments of interest and principal, as applicable, on these retained interests. In the years ended December 31, 2021 and

## NOTES TO CONSOLIDATED FINANCIAL STATEMENTS

#### **DECEMBER 31, 2021**

2020, the Company received \$2.7 million and \$3.0 million, respectively, of interest and principal payments related to the retained interests. Additionally in 2021, the Company refinanced a CLO resulting in a sale of investment of \$4.0 million and a new purchase of investment in CLOs of \$3.8 million.

The Company uses independent pricing services to value its investments in the CLOs, including the retained interests, and therefore the only key assumption is the price provided by such service. A corresponding adverse change of 10% or 20% on price would have a corresponding impact on the fair value of the Company's investments in CLOs.

## 6. VARIABLE INTEREST ENTITIES

In the ordinary course of business, the Company sponsors the formation of funds that are considered VIEs. See Note 2 for a discussion of entities that are VIEs and the evaluation of those entities for consolidation by the Company.

The Company's direct involvement with funds that are VIEs and not consolidated by the Company is generally limited to providing asset management services and, in certain cases, insignificant investments in the VIEs. The maximum exposure to loss represents the potential loss of current investments or income and fees receivables from these entities, as well as the obligation to repay unearned revenues, primarily incentive income subject to clawback, in the event of any future fund losses, as well as unfunded commitments to certain funds that are VIEs, as discussed in Note 18. The Company does not provide, nor is it required to provide, any type of non-contractual financial or other support to its VIEs that are not consolidated.

The table below presents the net assets of unconsolidated VIEs in which the Company has variable interests along with the maximum risk of loss as a result of the Company's involvement with VIEs:

De	cember 31, 2021	Dec	ember 31, 2020
	(dollars in	thousand	ls)
\$	11,304,196	\$	10,481,312
	62,800		61,880
	61,273		192,826
	249,104		233,638
	60,474		71,399
\$	433,651	\$	559,743
		\$ 11,304,196 62,800 61,273 249,104 60,474	(dollars in thousand \$ 11,304,196 \$ 62,800 61,273 249,104 60,474



## 7. LEASES

The Company has non-cancelable operating leases for its headquarters in New York and its offices in London, Hong Kong, Shanghai, and various other locations and data centers. The Company does not have renewal options for any of its current leases. The Company also subleases a portion of its office space in London and New York through the end of the lease term. In addition, the Company has finance leases for computer hardware. As of December 31, 2021, the Company has pledged collateral related to its lease obligations of \$6.2 million, which is included within restricted cash in the consolidated balance sheets.

In September 2021, the Company entered into a non-cancellable agreement to sublease a portion of its New York office space through the end of the original lease maturity in 2029. As a result of this agreement, the Company recognized an impairment loss on its right-of-use asset of \$11.2 million and wrote-off related leasehold improvements and fixed assets in the amount of \$2.3 million. These losses were recorded in the general, administrative and other expenses within the consolidated statements of operations. The Company used a discounted cash flows method to value the right-of-use asset to determine the impairment amount.

The tables below represent components of lease expense and associated cash flows:

	Year Ended December 31,								
		2021	2020	)		2019			
	(dollars in thousa			ousands)					
Lease Cost									
Operating lease cost	\$	19,990	\$	20,593	\$	20,579			
Short-term lease cost		18		49		58			
Finance lease cost - amortization of leased assets		795		728		548			
Finance lease cost - imputed interest on lease liabilities		25		76		94			
Less: Sublease income		(2,069)		(1,541)		(1,522)			
Net Lease Cost	\$	18,759	\$	19,905	\$	19,757			

	Year Ended December 31,									
		2021		2020		2019				
			(	(dollars in thousands)						
Supplemental Lease Cash Flow Information										
Cash paid for amounts included in the measurement of lease liabilities										
Operating cash flows for operating leases	\$	21,950	\$	22,521	\$	18,669				
Operating cash flows for finance leases	\$	1	\$	6	\$	7				
Finance cash flows for finance leases	\$	865	\$	907	\$	611				
Right-of-use assets obtained in exchange for lease obligations										
Operating leases	\$	2,893	\$	6	\$	126,007				
Finance leases	\$		\$	745	\$	1,702				



## **DECEMBER 31, 2021**

	December 31, 2021	Dece	mber 31, 2020		
Lease Term and Discount Rate					
Weighted average remaining lease term					
Operating leases	7.6 у	ears	8.5 years		
Finance leases	1.3 у	ears	1.6 years		
Weighted average discount rate					
Operating leases	7.8	%	7.9 %		
Finance leases	6.3	%	7.2 %		
	Operating Leases		Finance Leases		
	(d	ollars in thousand	is)		
Maturity of Lease Liabilities - Contractual Payments to be Paid	¢	0.706	240		
2022		0,786 \$	248		
2023 2024		0,027	_		
2024 2025		6,131	—		
2025		4,329			
Thereafter		5,353 2,689	—		
			249		
Total Lease Payments Imputed interest		9,315	248		
-		4,562) 4,753 <b>\$</b>	(4) <b>244</b>		
Total Lease Liabilities - Contractual Payments to be Paid	<u>\$ 10</u>	4,755 5	244		
		<u> </u>	perating Leases		
Subless Port Contractual Permants to be Dessived		(doll	ars in thousands)		
Sublease Rent - Contractual Payments to be Received 2022		\$	2,093		
2022		Ф	2,093		
2024			1,920		
2024			1,920		
2026			1,920		
Thereafter			6,120		
		\$	17,156		
Total Sublease Rent - Contractual Payments to be Received		φ	17,150		

#### 8. DEBT OBLIGATIONS AND WARRANTS

	2020 Term Loan CLO Investmen Loans			Total		
			(dollars in thousands)			
Maturity of Debt Obligations						
2022	\$		\$ —	\$		
2023			5,892		5,892	
2024			—			
2025			_			
2026			_			
Thereafter		95,000	39,034		134,034	
Total Payments		95,000	44,926		139,926	
Unamortized discounts & deferred financing costs		(13,228)	(224)		(13,452)	
Total Debt Obligations	\$	81,772	\$ 44,702	\$	126,474	

#### 2020 Credit Agreement

On September 25, 2020, Sculptor Capital LP, as borrower, (the "Borrower"), and certain other subsidiaries of the Company, as guarantors, entered into a credit and guaranty agreement (the "2020 Credit Agreement"), consisting of (i) a senior secured term loan facility in an initial aggregate principal amount of \$320.0 million (the "2020 Term Loan") and (ii) a senior secured revolving credit facility in an initial aggregate principal amount of \$25.0 million (the "2020 Revolving Credit Facility"). The proceeds from the 2020 Term Loan were first allocated to the full fair value of the warrants issued in connection with the 2020 Credit Agreement (which establishes both a liability and a debt discount, as described below), and the residual proceeds, net of deferred offering costs and discounts, of \$275.8 million was then recognized as the initial carrying value of the 2020 Term Loan.

Certain prepayments of the 2020 Term Loan are subject to a prepayment premium (the "Call Premium") equal to (a) prior to the second anniversary of the Closing Date, a customary "make-whole" premium equal to the present value of all required interest payments that would be due from the date of prepayment through and including the second anniversary of the Closing Date plus a premium of 3.0% of the principal amount of loans prepaid, (b) on or after the second anniversary of the Closing Date but prior to the third anniversary of the Closing Date, a premium of 3.0% of the principal amount of loans prepaid, (c) on or after the third anniversary of the Closing Date but prior to the four anniversary of the Closing Date, a premium of 2.0% of the principal amount of loans prepaid and (d) thereafter, 0%. On June 21, 2021, the Company entered into a letter agreement amending the 2020 Credit Agreement to increase the amount of voluntary prepayments for which the Call Premium shall not apply from \$175.0 million to \$225.0 million in exchange for an amendment fee of \$1.75 million. As such, no Call Premium was due on the first \$225.0 million prepaid by the Company. The amendment fee was recorded as an additional discount to the 2020 Term Loan in the second quarter of 2021. In the years ended December 31, 2021, the Company prepaid \$224.4 million of the 2020 Term Loan, resulting in an outstanding balance of \$95.0 million, which is due at maturity. The Company recognized a \$30.2 million loss on this retirement of debt. As a result of the \$175.0 million of aggregate prepayments made through March 31, 2021, the Company is no longer subject to the cash sweep or financial maintenance covenants, other than the covenant requiring \$20.0 billion minimum fee-paying Assets Under Management described below.

The 2020 Term Loan and the 2020 Revolving Credit Facility mature on the seventh and sixth anniversary, respectively, of the initial funding of the 2020 Term Loan, which occurred on November 13, 2020 (the "Closing Date"). Proceeds from the 2020 Term Loan, together with cash on hand, were used to repay the Debt Securities and the 2018 Term Loan, as well as to redeem the 2019 Preferred Units in full.

## NOTES TO CONSOLIDATED FINANCIAL STATEMENTS

#### **DECEMBER 31, 2021**

Borrowings under the 2020 Credit Agreement bear interest at a per annum rate equal to, at the Company's option, one, two, three or six-month LIBOR (subject to a 0.75% floor) plus 6.25%, or a base rate (subject to a 1.75% floor) plus 5.25%. The Borrower is also required to pay an undrawn commitment fee at a rate per annum equal to 0.50% of the undrawn portion of the 2020 Revolving Credit Facility.

The 2020 Credit Agreement prohibits the total fee-paying Assets Under Management, subject to certain exclusions, of the Borrower, the guarantors and their consolidated subsidiaries as of the last day of any fiscal quarter to be less than \$20.0 billion. The 2020 Credit Agreement contains customary events of default for a transaction of this type, after which obligations under the 2020 Credit Agreement may be declared immediately due and payable and sets forth certain types of bankruptcy or insolvency events of default involving the Borrower, the guarantors or any of the material subsidiaries of the foregoing after which the obligations under the 2020 Credit Agreement also provided the counterparty a seat on the Company's Board of Directors.

#### Warrants

In connection with the 2020 Credit Agreement, the Company has issued and outstanding warrants to purchase 4,338,015 Class A Shares. The warrants have a 10-year term from the Closing Date and an initial exercise price per share equal to \$11.93. The exercise price is subject to reduction by an amount equal to any dividends paid on Class A Shares. As a result, the exercise price was \$8.46 per share as of December 31, 2021. The warrants provide for customary adjustments in the event of a stock split, stock dividend, recapitalization or similar event. In lieu of making a cash payment otherwise contemplated upon exercise, the holder may exercise the warrants in whole or in part to receive a net number of Class A Shares. In addition, one of the warrants provides that, upon exercise in whole or in part by the holder, the Company may decide in its sole discretion whether the holder's exercise of such warrant will be settled by delivery of Class A Shares (which shares may be reduced to a net number of Class A Shares in accordance with the procedure described in the preceding sentence) or by the Company's payment to the holder of an amount in cash equal to the Black-Scholes value as provided for in the applicable warrant agreement. If the Company undergoes a change of control prior to the expiration date, the holder will have the right to require the Company to repurchase any remaining portion of the warrants not yet exercised at their Black-Scholes value as provided for in the applicable agreement. The warrants restrict transfers and other dispositions for 18 months from the Closing Date, subject to certain exceptions.

### Warrants of the Consolidated SPAC

At the time of IPO in December 2021, SAC I issued 11.2 million warrants to the Company and 11.5 million warrants to third parties. The warrants have a 5-year term from the day of the SAC I IPO and an initial exercise price per share equal to \$11.50. The warrants are subject to other customary terms common for instruments of this type. The Company eliminates the SPAC warrants it holds in consolidation.

#### **CLO** Investments Loans

The Company entered into loans to finance portions of investments in certain CLOs (collectively, the "CLO Investments Loans"). In general, the Company will make interest payments on the loans at such time interest payments are received on its investments in the CLOs, and will make principal payments on the loans to the extent principal payments are received on its investments in the CLOs, with any remaining balance due upon maturity.

The loans are subject to customary events of default and covenants and also include terms that require the Company's continued involvement with the CLOs. In addition to customary events of default included in financing arrangements of this type, an event of default would also be triggered if there is an event of default at the CLO level. Prior to the relevant CLO's maturity date, this would include certain material covenant breaches, regulatory and insolvency events for the relevant CLO issuer, as well as a payment default, where the relevant CLO is unable to make interest payments on the senior, non-deferrable interest notes issued by the CLO. The CLO Investments Loans do not have any financial maintenance covenants and are secured by the related investments in CLOs, which investments had fair values of \$43.1 million and \$66.5 million as of December 31, 2021 and December 31, 2020, respectively.

### NOTES TO CONSOLIDATED FINANCIAL STATEMENTS

#### **DECEMBER 31, 2021**

Carrying amounts presented in the table below are net of discounts, if any, and unamortized deferred financing costs. The interest rates on the CLO Investments Loans are variable based on LIBOR or EURIBOR (subject to a floor of zero percent). The maturity date for each CLO Investments Loan is the earlier of the final maturity date presented in the table below or the date at which the Company no longer holds a risk retention investment in the respective CLO.

Initial Borrowing Date	Contractual Rate	Final Maturity Date		Carryin	ig Value			
			December 31, 2021		Decer	nber 31, 2020		
				(dollars in	thousands)			
June 7, 2017	LIBOR plus 1.48%	November 16, 2029	\$	17,221	\$	17,200		
August 2, 2017	LIBOR plus 1.41%	January 21, 2030		21,589		21,584		
September 14, 2017	EURIBOR plus 2.21%	September 14, 2024		_		19,868		
February 27, 2020	EURIBOR plus 0.80%	January 11, 2022		—		505		
October 21, 2021	EURIBOR plus 0.85%	August 29, 2023		5,892				
			\$	44,702	\$	59,157		

### 9. SECURITIES SOLD UNDER AGREEMENTS TO REPURCHASE

The Company has a  $\notin$ 200.0 million master credit facility agreement (the "CLO Financing Facility") to finance portions of the risk retention investments in certain CLOs managed by the Company. Subject to the terms and conditions of the CLO Financing Facility, the Company and the counterparty may enter into repurchase agreements on such terms agreed upon by the parties. Each transaction entered into under the CLO Financing Facility will bear interest at a rate based on the weighted average effective interest rate of each class of securities that have been sold plus a spread to be agreed upon by the parties. As of December 31, 2021,  $\notin$ 61.4 million of the CLO Financing Facility remained available.

Each transaction entered into under the CLO Financing Facility provides for payment netting and, in the case of a default or similar event with respect to the counterparty to the CLO Financing Facility, provides for netting across transactions. Generally, upon a counterparty default, the Company can terminate all transactions under the CLO Financing Facility and offset amounts it owes in respect of any one transaction against collateral it has received in respect of any other transactions under the CLO Financing Facility; provided, however, that in the case of certain defaults, the Company may only be able to terminate and offset solely with respect to the transaction affected by the default. During the term of a transaction entered into under the CLO Financing Facility, the Company will deliver cash or additional securities acceptable to the counterparty if the securities sold are in default. In addition to customary events of default included in financing arrangements of this type, an event of default would also be triggered if there is an event of default at the CLO level. Prior to the relevant CLO's maturity date, this would include certain material covenant breaches, regulatory and insolvency events for the relevant CLO issuer, as well as a payment default where the relevant CLO is unable to make interest payments on the senior, non-deferrable interest notes issued by the CLO. Upon termination of a transaction, the Company will repurchase the previously sold securities from the counterparty at a previously determined repurchase price. The CLO Financing Facility may be terminated at any time upon certain defaults or circumstances agreed upon by the parties.

The repurchase agreements may result in credit exposure in the event the counterparty to the transaction is unable to fulfill its contractual obligations. The Company minimizes the credit risk associated with these activities by monitoring counterparty credit exposure and collateral values. Other than margin requirements, the Company is not subject to additional terms or contingencies which would expose the Company to additional obligations based upon the performance of the securities pledged as collateral.



## NOTES TO CONSOLIDATED FINANCIAL STATEMENTS

### **DECEMBER 31, 2021**

The table below presents securities sold under agreements to repurchase that are offset, if any, as well as securities transferred to counterparties related to such transactions (capped so that the net amount presented will not be reduced below zero). No other material financial instruments were subject to master netting agreements or other similar agreements:

Securities Sold under Agreements to Repurchase	ross Amounts of ognized Liabilities	the Consolid	ints Offset in lated Balance leet	I	Net Amounts of Liabilities in the nsolidated Balance Sheet	Sec	urities Transferred	 Net Amount
				(doll	lars in thousands)			
As of December 31, 2021	\$ 156,448	\$	—	\$	156,448	\$	156,448	\$ _
As of December 31, 2020	\$ 122,638	\$	—	\$	122,638	\$	122,638	\$ —

The securities sold under agreements to repurchase have a set scheduled maturity date that corresponds to the maturities of the securities sold under such transaction. The table below presents the remaining final contractual maturity of the securities sold under agreement to repurchase by class of collateral pledged:

	 Investments in CLOS									
Securities Sold under Agreements to Repurchase	 Overnight and Continuous		Up to 30 Days	30-90 Days		Greater Than 90 Day	ys_	Total		
				(dollars in thousands	)					
As of December 31, 2021	\$ —	\$	_	\$ -	_	\$ 156,44	8	\$ 156,448		
As of December 31, 2020	\$ —	\$	—	\$ -	_	\$ 122,63	8	\$ 122,638		

## **10. OTHER ASSETS, NET**

The following table presents the components of other assets, net as reported in the consolidated balance sheets:

	Dec	December 31, 2021		ember 31, 2020
		(dollars in	thousand	ls)
Fixed Assets:				
Leasehold improvements	\$	47,797	\$	52,801
Computer hardware and software		55,320		50,085
Furniture, fixtures and equipment		8,013		8,411
Accumulated depreciation and amortization		(83,371)		(80,833)
Fixed assets, net		27,759		30,464
Goodwill		22,691		22,691
Prepaid expenses		17,095		19,229
Other		9,546		10,116
Total Other Assets, Net	\$	77,091	\$	82,500



## **11. OTHER LIABILITIES**

The following table presents the components of other liabilities as reported in the consolidated balance sheets:

Decer	nber 31, 2021	Decembe	r 31, 2020
	(dollars in t	thousands)	
\$	16,949	\$	16,904
	8,250		8,250
	3,017		11,933
	1,513		3,494
	9,061		10,864
\$	38,790	\$	51,445
		\$ 16,949 8,250 3,017 1,513 9,061	(dollars in thousands) \$ 16,949 \$ 8,250 3,017 1,513 9,061

 $\overline{(1)}$  To the extent that a fee-paying fund is an investor in another fee-paying fund, the Company rebates a corresponding portion of the management fees charged in the investee fund. Due to funds amounts also reflect certain incentive income and management fee waivers.

## **12. REVENUES**

The following table presents management fees and incentive income recognized as revenues for the years ended December 31, 2021, 2020 and 2019:

	Year Ended December 31,											
		20	21			20		2019				
	Mana	gement Fees	Inc	Incentive Income		Management Fees		centive Income	ome Managemen		Inc	entive Income
					(dollars in thousands)							
Multi-strategy funds	\$	154,310	\$	178,104	\$	130,297	\$	377,703	\$	134,404	\$	240,517
Credit												
Opportunistic credit funds		52,042		94,123		46,429		218,802		43,729		48,526
Institutional Credit Strategies		58,484		_		54,041		_		57,877		_
Real estate funds		37,109		40,205		39,978		19,574		16,111		32,578
Other		—		—		8		880		890		_
Total	\$	301,945	\$	312,432	\$	270,753	\$	616,959	\$	253,011	\$	321,621

The following table presents the composition of the Company's income and fees receivable as of December 31, 2021, 2020 and 2019:

	December 31, 2021		December 31, 2020		December	· 31, 2019
			(dollars in thousa	nds)		
Management fees	\$	25,520	\$ 25	5,937	\$	25,726
Incentive income		168,116	513	3,686		189,669
Income and Fees Receivable	\$	193,636	\$ 53	9,623	\$	215,395

The Company recognizes management fees over the period in which the performance obligation is satisfied. The Company records incentive income when it is probable that a significant reversal of income will not occur. The majority of management fees and incentive income receivable at each balance sheet date is generally collected during the following quarter.

The following table presents the Company's unearned income and fees for the years ended December 31, 2021, 2020 and 2019:

	Dece	mber 31, 2021	December 31, 2020			December 31, 2019		
Management fees	\$	84	\$	78	\$	311		
Incentive income		62,716		61,802		60,798		
Unearned Income and Fees	\$	62,800	\$	61,880	\$	61,109		

A liability for unearned incentive income is generally recognized when the Company receives incentive income distributions from its funds, primarily its real estate funds, whereby the distributions received have not yet met the recognition threshold of being probable that a significant reversal of cumulative revenue will not occur. A liability for unearned management fees is generally recognized when management fees are paid to the Company on a quarterly basis in advance, based on the amount of Assets Under Management at the beginning of the quarter. In the years ended December 31, 2021, 2020 and 2019, the Company recognized \$19.4 million, \$14.2 million, and \$22.8 million, respectively, of the beginning balance of unearned incentive income for each respective year. The Company recognized all of the beginning balances of unearned management fees during the respective quarter.

### 13. EQUITY-BASED COMPENSATION EXPENSES

The Company grants equity-based compensation in the form of RSUs, RSAs, PSUs, Group A Units, Group E Units and Group P Units to its executive managing directors, employees and the independent members of the Board under the terms of the 2007 Equity Incentive Plan and the 2013 Incentive Plan.

Equity based awards granted as compensation are measured based on the grant-date fair value of the award. Vested equity based awards that do not require future service are expensed immediately. Equity based awards that only require future service are expensed over the relevant service period. Equity based awards that are also subject to market performance conditions are expensed over the requisite service period, which is the longer of the explicit or derived service period.

The following table presents information regarding the impact of equity-based compensation grants on the Company's consolidated statements of operations:

	 Year Ended December 31,								
	 2021		2020		2019				
Expense recorded within compensation and benefits	\$ 62,989	\$	80,420	\$	127,505				
Corresponding tax benefit	\$ 13,737	\$	9,090	\$	7,738				

The following tables present activity related to the Company's unvested equity awards for the year ended December 31, 2021:

	Equity-Classi	fied R	fied RSUs Liability-Classified RSUs			PSUs			
	Unvested RSUs		ghted-Average ant-Date Fair Value	Weighted-Average Grant-Date Fair Unvested RSUs Value		-Date Fair Unvested		nted-Average nt-Date Fair Value	
December 31, 2020	3,177,548	\$	24.11	350,230	\$	48.98	1,000,000	\$	11.82
Granted	2,145,919		18.82	189,915		18.62	_		_
Vested	(2,315,075)		23.59	(174,772)		48.93	(200,000)		14.10
Canceled or forfeited	(37,516)		23.13	—		—	_		—
December 31, 2021	2,970,876	\$	20.71	365,373	\$	33.22	800,000	\$	11.25

	Group E Units			Group P	s	RSAs			
	Unvested Group E Units	Weighted-Average Grant-Date Fair Value		Unvested Group P Units	Weighted-Average Grant-Date Fair Value		Unvested RSAs		
December 31, 2020	5,991,633	\$	8.39	3,385,000	\$	12.46		\$	_
Granted	200,000		8.05	4,905,715		13.01	3,679,285		15.13
Vested	(2,880,833)		8.15	_		_	_		
Canceled or forfeited	(166,666)		8.05	(2,835,000)		12.46	—		_
December 31, 2021	3,144,134	\$	8.14	5,455,715	\$	12.96	3,679,285	\$	15.13

## **Restricted Share Units (RSUs)**

The fair value of the RSUs granted by the Company is based on the grant-date fair value, which considers the public share price of the Company's Class A shares. An RSU entitles the holder to receive a Class A Share, or cash equal to the fair value of a Class A Share at the election of the Board, upon completion of the requisite service period. All of the RSUs granted to date accrue dividend equivalents equal to the dividend amounts paid on the Company's Class A Shares. To date, these dividend

## **DECEMBER 31, 2021**

equivalents have been awarded in the form of additional RSUs that also accrue additional dividend equivalents. As a result, dividend equivalents declared on equity-classified RSUs are recorded similar to a stock dividend, resulting in (i) increases in the Company's accumulated deficit and the accumulated deficit component of noncontrolling interests on the same pro rata basis as earnings of the Sculptor Operating Group are allocated and (ii) increases in the Company's additional paid-in capital and the paid-in capital component of noncontrolling interests on the same pro rata basis. No compensation expense is recognized related to these dividend equivalents as they are forfeitable and the delivery of dividend equivalents on outstanding RSUs is contingent upon the vesting of the underlying RSUs.

As a result of the Recapitalization, the Company modified certain RSUs provided to certain executive managing directors to cap the cumulative distributions that the RSUs would be entitled to receive during the Distribution Holiday. As the resulting fair value of the modified RSUs was lower than the original grant-date fair value, the Company continues to recognize the compensation expense that would have been previously recognized prior to the modification.

The weighted-average grant-date fair value of equity-classified RSUs granted was \$18.82, \$23.11, and \$15.33 for the years ended December 31, 2021, 2020 and 2019, respectively. As of December 31, 2021, total unrecognized compensation expense related to equity-classified RSUs totaled \$33.2 million, with a weighted-average amortization period of 1.8 years.

The weighted-average grant-date fair value of liability-classified RSUs granted was \$18.62, \$23.15 and \$15.25 for the years ended December 31, 2021, 2020 and 2019, respectively. As of December 31, 2021, total unrecognized compensation expense related to liability-classified RSUs totaled \$10.4 million, with a weighted-average amortization period of 1.17 years.

The estimated total grant-date fair value of the RSUs is charged to compensation expense on a straight line basis over the vesting period, which is generally annual vesting over 3 years, except grants to the Company's Board, which vest annually.

The following table presents information related to the settlement of RSUs:

	 Year Ended December 31,						
	 2021 2020 2019						
		(6	lollars in thousands)				
Fair value of RSUs settled in Class A Shares	\$ 50,182	\$	28,202	\$	24,131		
Fair value of RSUs settled in cash	\$ 3,472	\$	2,107	\$	2,570		
Fair value of RSUs withheld to satisfy tax withholding obligations	\$ 2,550	\$	1,976	\$	3,727		
Number of RSUs withheld to satisfy tax withholding obligations	306,379		261,474		300,714		

On January 31, 2022, the Company granted 1,570,477 liability-classified RSUs to its executive managing directors with a grant-date fair value of \$18.93 which will vest over a 3 year service period.

### **PSUs**

In 2018, the Company began granting PSUs. A PSU entitles the holder to receive a Class A Share or cash equal to the fair value of a Class A Share at the election of the Board of Directors, upon completion of the requisite service period, as well as satisfying certain market performance conditions based on achievement of targeted total shareholder return on Class A Shares ("PSU Market Conditions"). PSUs do not begin to accrue dividend equivalents until the requisite service period has been completed and the PSU Market Conditions have been achieved.

In the year ended December 31, 2018, the Company granted 1,000,000 PSUs, with a weighted-average grant-date fair value of \$11.82 per unit. The fair value was determined using the Monte-Carlo simulation valuation model, with the following assumptions: volatility of 35%, dividend rate of 10%, and risk-free discount rate of 2.6%. The requisite service period for these awards was estimated to be 3.1 years at the time of the grant. The Company used historical volatility in its estimate of the expected

NOTES TO CONSOLIDATED FINANCIAL STATEMENTS

#### **DECEMBER 31, 2021**

volatility. Compensation cost for these awards was recognized using an accelerated recognition method over the requisite service period for each tranche. As of December 31, 2021, all compensation expense related to the PSUs has been recognized due to completion of the requisite service period. However, as of December 31, 2021, only the first of the PSU Market Conditions, as defined below, was met, resulting in 20% of PSUs vesting, at which time they were converted into Class A shares.

The PSUs granted to date generally vest subject to continued and uninterrupted service ("PSU Service Condition") until the third anniversary of the grant date and the meeting of a market performance threshold of the total shareholder return on Class A Shares of the Company ("PSU Market Conditions"). The PSU Market Conditions is defined as follows: 20% of PSUs vest if a total shareholder return of 25% is achieved; an additional 40% of PSUs vest if a total shareholder return of 50% is achieved; an additional 20% of PSUs vest if a total shareholder return of 75% is achieved; and the final 20% of PSUs vest if a total shareholder return of 125% is achieved; and the final 20% of PSUs vest if a total shareholder return of 125% is achieved. In each case, the PSU Market Conditions must be met for each threshold by the sixth anniversary of the grant date. If the PSU grant has not satisfied both the PSU Service Condition and the PSU Market Conditions by the sixth anniversary of the grant date, it will be forfeited and canceled immediately.

## Group A Units

The Company recognizes compensation expense for Group A Units equal to the market value of the Company's Class A Shares at the date of grant, less a 5% discount for transfer restrictions that remain in place after vesting. The weighted-average grant-date fair value of Group A Units was \$21.85 for the year ended December 31, 2017. There were no grants for the years ended December 31, 2021, 2020, and 2019. As of December 31, 2021, there were no unvested Group A Units outstanding.

### Group E Units

As a part of the Recapitalization described in Note 3, the Company granted Group E Units. The Group E Units are not entitled to participate in distributions during the Distribution Holiday. The right of the Group E Units to participate in distributions is considered a performance condition that does not affect vesting. The Company is required to recognize compensation cost based on the grant-date fair value of Group E Units where the performance condition is probable of being met. The fair value of the Group E Units was calculated using the price of the Company's Class A Shares at the date of grant, adjusted to reflect that Group E Units are not entitled to participate in distributions during the Distribution Holiday and for post-vesting transfer restrictions. As of December 31, 2021, total unrecognized compensation expense related to these units totaled \$7.3 million with a weighted-average amortization period of 1.3 years. Expense for the Group E Units is recognized on an accelerated basis (i.e., each tranche will be recognized over its respective service period), as the value of the award is dependent at least in part on a performance condition.

#### Group P Units

In March 2017, the Company granted 7,185,000 Group P Units ("2017 Incentive Award"), with a weighted-average grant-date fair value of \$12.50 per unit. The fair value was determined using the Monte-Carlo simulation valuation model, with the following assumptions: volatility of 36%, dividend rate of 10%, and risk-free discount rate of 2.2%. The Company used historical volatility in its estimate of the expected volatility. The requisite service period for these awards was estimated to be 3.7 years at the time of the grant. As of December 31, 2021, all compensation expense related to these units has been recognized due to completion of the requisite service period, however the Market Condition, as defined below, has not been met.

The 2017 Incentive Award will conditionally vest upon the applicable executive managing directors satisfying a service condition (the "Service Condition") and certain market performance-based targets, expressed as percentages (the "Market Condition"). The Market Condition's achievement is dependent on the return provided to shareholders during a specified period, which is defined as follows: 20% of Group P Units vest if a total shareholder return of 25% is achieved; an additional 40% of Group P Units vest if a total shareholder return of 50% is achieved; an additional 20% of Group P Units vest if a total shareholder return of 75% is achieved; and the final 20% of Group P Units vest if a total shareholder return of 125% is achieved.

### **DECEMBER 31, 2021**

In December 2021, the Company granted 4,905,715 Group P Units ("2021 Group P Unit Grant") to certain current executive managing directors. That grant included 905,714 Group P Units issued in exchange for previously issued Group P Units that were forfeited, in addition to 4,000,001 newly issued Group P Units.

The 905,714 Group P Units described above, along with 679,286 RSAs (discussed in the section below), were issued in exchange for the forfeiture of 2,820,000 previously issued Group P Units. This transaction was accounted for as a modification of previously issued Group P Units. The grant-date fair value of the cancelled Group P Units had previously already been fully expensed at the time of cancellation. The cancellation of the previously issued Group P Units and issuance of the new 2021 Group P Units and RSAs resulted in an incremental fair value of \$17.0 million that will be recognized as compensation expense on an accelerated basis over the modified requisite service period.

The Company granted the Group P Units discussed above on December 17, 2021 and December 30, 2021 with weighted-average grant date fair values of \$12.75 and \$13.97, respectively. The grant-date fair value of the newly issued Group P Units was determined using the Monte-Carlo simulation valuation model, with the following assumptions: volatility of 55%, dividend rate of 6.6%, and risk-free discount rate of 1.34% and 1.44% for the units granted on December 17, 2021 and December 30, 2021, respectively. The Company used historical volatility in its estimate of the expected volatility. The requisite service period for these awards was estimated to be between 3 and 5 years, depending on tranche, at the time of the grant. As of December 31, 2021, total unrecognized compensation expense related to the 4,000,001 newly issued Group P Units totaled \$51.4 million with a weighted-average amortization period of 4.0 years. The Market Condition, as defined above, has not been met.

The 2021 Group P Unit Grant of 4,905,715 Group P Units, inclusive of the 905,714 Group P Units exchanged for the forfeited Group P Units described above, will conditionally vest upon the applicable executive managing directors satisfying a service condition (the "Service Condition") and certain market performance-based targets, expressed as percentages (the "Market Condition"). The Service Condition is generally satisfied as to one-third of the Group P Units vesting on each of the third, fourth and fifth anniversaries of the grant date. The Market Condition's achievement is dependent on the return provided to shareholders during a specified period, which is defined as follows: 25% of P Units vest if a total shareholder return of 66% is achieved; an additional 25% of P Units vest if a total shareholder return of 94% is achieved; and the final 25% of P Units vest if a total shareholder return of 108% is achieved, in each case based on a reference price of \$24.00 per Class A Share. Achievement of the applicable Market Conditions earlier than estimated can materially affect the amount of equity-based compensation expense recognized by the Company in any given period.

The 2021 grant of Group P Units accrue dividend equivalents equal to the dividend amounts paid on the Company's Class A Shares. These dividend equivalents will be awarded in the form of additional Group P Units that also accrue additional dividend equivalents. No compensation expense is recognized related to these dividend equivalents. Delivery of dividend equivalents on outstanding Group P Units is contingent upon the vesting of the underlying Group P Units.

Executive managing directors will be entitled to receive distributions on the 2017 Incentive Award only after satisfaction of the Service Condition and the Market Condition, from which time the executive managing director will be entitled to receive the same distributions per unit on each Group P Unit as holder.

If a holder of a 2017 Incentive Award and 2021 Group P Unit Grant has not satisfied both the Service Condition and the applicable Market Condition by the sixth anniversary and seventh anniversary, respectively, of the grant date, such units will be forfeited and canceled immediately.

Upon satisfaction of the Service Condition and the Market Condition, Group P Units may be exchanged at the executive managing director's discretion for Class A Shares (or the cash value thereof, as determined by the Board of Directors) provided that sufficient Appreciation (as defined in the Sculptor Operating Partnerships' limited partnership agreements) has occurred for each Group P Unit to have become economically equivalent to a Group A Unit. Upon the exchange of a Group P Unit for a

Class A Share (or the cash equivalent), the exchanging executive managing director will have a right to potential future payments owed to him or her under the tax receivable agreement.

#### Restricted Class A Shares (RSAs)

In 2021, the Company began granting RSAs. The RSAs granted in 2021 vest upon the applicable executive managing directors satisfying a service condition (the "RSAs Service Condition") and certain market performance-based targets, expressed as percentages (the "RSAs Market Condition"). The RSAs Service Condition is generally satisfied as to one-third of the RSAs vesting on each of the third, fourth and fifth anniversaries of the grant date. The RSAs Market Condition's achievement is dependent on the return provided to shareholders during a specified period, which is defined as follows: 33.3% of RSAs vest if a total shareholder return of 25% is achieved; an additional 33.3% of RSAs vest if a total shareholder return of 53% is achieved, in each case based on a reference price of \$24.00 per Class A Share. If a Class A Restricted Share has not satisfied the RSAs Market Condition by the seventh anniversary of the grant date, it will be forfeited and canceled immediately.

RSAs granted in December 2021 are only entitled to dividends declared by the Company on Class A Shares upon satisfaction of an RSAs Market Condition. For RSAs that have satisfied an RSAs Market Condition, but have not yet achieved an RSAs Service Condition, these RSAs shall accrue dividend equivalents equal to the dividend amounts paid by the Company to Class A Shares. Upon satisfaction of both the RSAs Market Condition and RSAs Service Condition, these RSAs are entitled to dividends declared by the Company on Class A Shares.

The RSA grant in December 2021 discussed above included 3,679,285 RSAs, inclusive of the 679,286 RSAs exchanged for the forfeited Group P Units described above. The RSAs were granted on December 17, 2021 and December 30, 2021 with weighted-average grant date fair values of \$14.84 and \$16.19, respectively. The fair value was determined using the Monte-Carlo simulation valuation model, with the following assumptions: volatility of 55%, dividend rate of 6.6%, and risk-free discount rate of 1.34% and 1.44% for the units granted on December 17, 2021 and December 30, 2021, respectively. The Company used historical volatility in its estimate of the expected volatility. The requisite service period for these awards was estimated to be 3 to 5 years at the time of the grant. As of December 31, 2021, total unrecognized compensation expense related to the newly granted RSAs totaled \$44.9 million.

In January 2022, the Company granted an additional 1,570,483 RSAs. These RSAs are subject to a service condition; however, unlike the RSAs granted in 2021, they are not subject to a market condition. These RSAs had a grant-date fair value of \$18,93 per unit. The fair value was based on the Company's Class A Share price at the time of grant. The service period for these awards was 3 years at the time of the grant.

#### **14. INCOME TAXES**

The Sculptor Operating Partnerships are partnerships for U.S. federal income tax purposes. The Registrant was a partnership for U.S. federal income tax purposes until the Corporate Classification Change on April 1, 2019. Prior to the Corporate Classification Change, only a portion of the income the Company earned was subject to corporate-level income taxes in the U.S. and foreign jurisdictions.

As a result of the Corporate Classification Change, the Company recognized \$5.6 million of additional tax expense during the second quarter of 2019. Had the Company been treated as a corporation in prior periods presented herein, there would not have been a material change in income tax expense. Following the Corporate Classification Change, generally all of the income the Registrant earns will be subject to corporate-level income taxes in the U.S. allowing us to realize a portion of our deferred tax assets on an accelerated basis as compared to under our prior structure.

The amount of incentive income the Company earns in a given year, the resultant flow of revenues and expenses through the Company's legal entity structure, the effect that changes in the Class A Share price may have on the ultimate deduction the Company is able to take related to the settlement of RSUs, and any change in future enacted income tax rates may have a significant impact on the Company's income tax provision and effective income tax rate.

## **DECEMBER 31, 2021**

The following table presents the components of the Company's provision for income taxes:

	 Year Ended December 31,				
	 2021	2020	2019		
		(dollars in thousands)			
Included within Income taxes on Statements of Operations					
Current:					
Federal income taxes	\$ —	\$ —	\$ (370)		
State and local income taxes	2,989	943	1,702		
Foreign income taxes	5,302	4,873	5,845		
	8,291	5,816	7,177		
Deferred:					
Federal income taxes	13,645	59,148	16,621		
State and local income taxes	(8,272)	10,759	10,272		
Foreign income taxes	41	(451)	42		
	 5,414	69,456	26,935		
Total Provision for Income Taxes - Continuing Operations	\$ 13,705	\$ 75,272	\$ 34,112		
Included within Other Comprehensive Income (Loss):					
Current:					
Foreign income taxes	 (111)	617			
	(111)	617	_		
Deferred:					
Federal income taxes	(549)	657	—		
State and local income taxes	(228)	156	—		
	(777)	813	_		
Total Provision for Income Taxes - Other Comprehensive Income	\$ (888)	\$ 1,430	<u>\$                                    </u>		

The foreign income tax provision was calculated on \$27.3 million, \$22.5 million and \$17.7 million of pre-tax income generated in foreign jurisdictions for the years ended December 31, 2021, 2020 and 2019, respectively.

Deferred income tax assets and liabilities represent the tax effects of the temporary differences between the GAAP bases and tax bases of the Company's assets and liabilities.

The following table presents the Company's deferred income tax assets and liabilities before the impact of offsetting deferred income tax assets and liabilities within the same legal entity and tax jurisdiction:

	Decem	December 31, 2021		cember 31, 2020
		(dollars in	thousar	nds)
Deferred Income Tax Assets:				
Tax goodwill	\$	117,143	\$	141,800
Net operating loss		105,665		101,493
Investments in partnerships		12,465		—
Tax credit carryforwards		9,964		13,875
Employee compensation		1,522		1,132
Other		4,307		2,171
		251,066		260,471
Valuation allowance		(6,178)		(9,797)
Total Deferred Income Tax Assets	\$	244,888	\$	250,674
Investments in partnerships		_		8,562
Other		3,129		1,824
Total Deferred Income Tax Liabilities	\$	3,129	\$	10,386
Net Deferred Tax Asset	\$	241,759	\$	240,288

The majority of the Company's deferred income tax assets relate to tax goodwill in the U.S. that arose in connection with the Company's initial public offering and concurrent private Class A Share offering in 2007 (collectively, the "2007 Offerings"), as well as subsequent exchanges of Group A Units for Class A Shares. These deferred income tax assets are derived from goodwill recognized for tax purposes that are subsequently amortized and result in future taxable deductions and cash savings to the Company. The Company entered into a tax receivable agreement to pay a portion of these tax savings to the Company's executive managing directors and the Ziffs (as defined in Note 17). The tax goodwill amounts presented above include the increases that these tax receivable agreement payments will have on future tax goodwill. See Note 18 for additional information regarding the tax receivable agreement.

The following table presents changes in the Company's deferred tax asset valuation allowance for the periods indicated:

	 Year Ended December 31,						
	 2021 2020			2019			
		(dollar	rs in thousands)				
Beginning balance	\$ 9,797	\$	11,083	\$	11,959		
Deductions	(3,619)		(1,286)		(876)		
Ending Balance	\$ 6,178	\$	9,797	\$	11,083		

The Company has determined that it may not realize certain foreign income tax credits within the limited carryforward period available. Accordingly, a valuation allowance has been established for these items. For the periods presented above, additions relate to changes to the Company's forecasted realizability of existing foreign tax credits and deductions are a result of a reduction in available foreign income tax credits.

As of December 31, 2021, the Company had foreign tax credit carryforwards of approximately \$9.8 million that, if not used, will expire between 2022 and 2026. As of December 31, 2021, the Company had \$229.9 million of net operating losses

available to offset future taxable income for federal income tax purposes that will expire between 2031 and 2037, and \$152.7 million of net operating losses available to be carried forward without expiration. Additionally, \$177.2 million of net operating losses are available to offset future taxable income for state income tax purposes and \$173.4 million for local income tax purposes that will expire between 2035 and 2040.

The following is a reconciliation of the statutory U.S. federal income tax rate to the Company's effective income tax rate:

	Yea	Year Ended December 31,			
	2021	2020	2019		
Statutory U.S. federal income tax rate	21.00 %	21.00 %	21.00 %		
Income passed through to noncontrolling interests	-2.88 %	-0.04 %	-14.68 %		
Nondeductible amortization of Partner Equity Units	14.73 %	3.24 %	108.30 %		
State and local income taxes	-23.13 %	4.13 %	69.91 %		
RSU excess deferred income tax write-off	-1.36 %	0.89 %	28.58 %		
Foreign income taxes	27.91 %	1.92 %	42.89 %		
Income not subject to entity level tax	— %	— %	-19.04 %		
Return-to-estimate adjustment	-0.14 %	0.03 %	-2.41 %		
Tax effects of income recorded to equity in connection with the Recapitalization	— %	— %	-11.80 %		
Nondeductible transaction costs	<u> </u>	— %	15.91 %		
Nondeductible interest expense	— %	0.70 %	21.54 %		
Foreign tax credits and deductions	-5.86 %	-0.35 %	-11.85 %		
Change in fair value of warrants	30.12 %	0.69 %	— %		
Disallowed executive compensation	11.88 %	0.39 %	— %		
Other, net	-0.69 %	0.13 %	0.15 %		
Effective Income Tax Rate	71.58 %	32.73 %	248.50 %		

The Company files income tax returns with the U.S. federal government and various state and local jurisdictions, as well as foreign jurisdictions. The income tax years under examination vary by jurisdiction. In general, the Company is not subject to U.S. federal, state and local, or foreign income tax examinations by tax authorities for years prior to 2018; however, certain subsidiaries are subject to income tax examinations starting in 2015 for state and local and 2007 for foreign jurisdictions.

The Company recognizes tax benefits for amounts that are "more likely than not" to be sustained upon examination by tax authorities. For uncertain tax positions in which the benefit to be realized does not meet the "more likely than not" threshold, the Company establishes a liability, which is included within other liabilities in the consolidated balance sheets.

## NOTES TO CONSOLIDATED FINANCIAL STATEMENTS

### **DECEMBER 31, 2021**

The following table is a reconciliation of the beginning and ending amounts of unrecognized tax benefits for the periods indicated:

	Year Ended December 31,					
	202	21	2020		2019	
			(dollars in	n thousands)		
Beginning balance	\$	8,250	\$	8,250	\$	7,000
Additions for tax benefits related to prior years		_		—		1,250
Ending balance	\$	8,250	\$	8,250	\$	8,250

The Company did not accrue interest or penalties related to uncertain tax positions. As of December 31, 2021, the Company does not believe that there will be a significant change to the uncertain tax positions during the next 12 months. The amount of the Company's total unrecognized tax benefits that, if recognized, would affect its effective tax rate was \$4.8 million as of December 31, 2021.

### 15. GENERAL, ADMINISTRATIVE AND OTHER

The following table presents the components of general, administrative and other expenses as reported in the consolidated statements of operations:

	Year Ended December 31,				
	2021	2020	2019		
		(dollars in thousands)			
Occupancy and equipment	\$ 32,09	0 \$ 30,267	\$ 30,281		
Information processing and communications	22,48	30 21,342	21,443		
Recurring placement and related service fees	19,58	18,502	14,034		
Professional services	17,79	22,902	42,370		
Impairment of right-of-use asset <sup>1</sup>	11,24	- 0	—		
Insurance	9,02	.7 8,525	8,658		
Business development	1,42	2,120	4,048		
Other expenses	7,5	9,162	10,027		
	121,2	0 112,820	130,861		
Legal provisions	-	- 119,367	19,100		
Total General, Administrative and Other	\$ 121,2	0 \$ 232,187	\$ 149,961		

(1) See Note 7 for additional details on impairment of right-of-use asset.

## 16. (LOSS) EARNINGS PER CLASS A SHARE

Basic (loss) earnings per Class A Share is computed by dividing the net (loss) income attributable to Class A Shareholders by the weighted-average number of Class A Shares outstanding for the period.

For the years ended December 31, 2021, 2020 and 2019, the Company included 165,300, 394,332, and 180,444 RSUs respectively, that have vested but have not been settled in Class A Shares in the weighted-average Class A Shares outstanding used to calculate basic and diluted (loss) earnings per Class A Share.

When calculating dilutive (loss) earnings per Class A Share, the Company applies the treasury stock method to outstanding warrants and unvested RSUs. At the Sculptor Operating Group Level, the Company applies the if-converted method to vested Group A Units and vested Group E Units. For unvested Group A Units and unvested Group E Units, the Company applies the treasury stock method first to determine the number of incremental units that would be issuable and then applies the if-converted method to those resulting incremental units. The Company did not include the RSAs, Group P Units or unvested PSUs in the calculation of dilutive (loss) earnings per Class A Share, as the applicable market performance conditions had not yet been met as of the end of each reporting period presented below. Certain PSUs vested in the second quarter of 2021 at which time they were converted into Class A Shares. The effect of dilutive securities on net (loss) income attributable to Class A Shareholders is presented net of tax.

The following tables present the computation of basic and diluted (loss) earnings per Class A Share:

Year Ended December 31, 2021	Attributable to Shareholders	Weighted- Average Class A Shares Outstanding	Loss Per Class A Sh	
		(dollars in thousands, ex	cept per share amounts)	
Basic	\$ (8,605)	24,951,871	\$ (0	.34)
Effect of dilutive securities:				
Group A Units	(14,114)	15,858,911		—
Group E Units				13,010,066
RSUs	_	—		3,434,137
Warrants	_			4,338,015
Diluted	\$ (22,719)	40,810,782	\$ (0	.56)

Year Ended December 31, 2020	come Attributable is A Shareholders	Weighted- Average Class A Shares Outstanding (dollars in thousands, ex	rnings Per Class A Share er share amounts)	Number of Antidilutive Units Excluded from Diluted Calculation
Basic	\$ 170,682	22,597,829	\$ 7.55	
Effect of dilutive securities:				
Group A Units	(20,850)	16,018,326		—
Group E Units	_	11,015,490		_
RSUs	_	240,433		—
Warrants	_	—		112,383
Diluted	\$ 149,832	49,872,078	\$ 3.00	

Year Ended December 31, 2019	Net Income Attributable to Class A Shareholders				Number of Antidilutive Units Excluded from Diluted Calculation	
			(dollars in thousands, ex	cept per	share amounts)	
Basic	\$	51,418	20,773,493	\$	2.48	
Effect of dilutive securities:						
Group A Units		21,469	16,976,983			—
Group E Units		—	7,817,696			_
RSUs		_	732,518			_
Diluted	\$	72,887	46,300,690	\$	1.57	

## **17. RELATED PARTY TRANSACTIONS**

### **Due from Related Parties**

Amounts due from related parties relate primarily to amounts due from the funds for expenses paid on their behalf. These amounts are reimbursed to the Company on an ongoing basis.

### Certain Amounts Related to Tax Receivable Agreement Liability

Amounts due to related parties relate primarily to future payments owed to certain former executive managing directors under the tax receivable agreement, as discussed further in Note 18. The tax receivable agreement liability was \$195.8 million as of December 31, 2021, and \$62.2 million of the balance was due to related parties. The Company made payments totaling \$7.2 million and \$18.2 million under the tax receivable agreement (inclusive of interest thereon) in the years ended December 31, 2021 and 2020, respectively, of which \$3.1 million and \$8.1 million were paid to related parties. No payments were made in the year ended December 31, 2019.

#### Management Fees and Incentive Income Earned from Related Parties and Waived Fees

The Company earns substantially all of its management fees and incentive income from the funds, which are considered related parties as the Company manages the operations of and makes investment decisions for these funds.

As of December 31, 2021 and 2020, respectively, approximately \$910.5 million and \$940.0 million of the Company's Assets Under Management represented investments by the Company, its executive managing directors, employees and certain other related parties in the Company's funds. As of December 31, 2021 and 2020, approximately 51% and 46%, respectively, of these Assets Under Management were not charged management fees or incentive income.

The following table presents management fees and incentive income charged on investments held by the Company's executive managing directors, employees and certain other related parties:

	 Year Ended December 31,					
	 2021		2020		2019	
	(dollars in thousands)					
Fees charged on investments held by related parties:						
Management fees	\$ 3,548	\$	4,200	\$	7,324	
Incentive income	\$ 3,410	\$	2,091	\$	8,749	

## Commitment to Purchase Interest in BharCap Sponsor LLC.

In March 2021, the Company committed to acquire a non-controlling membership interest of BharCap Sponsor LLC, an entity managed by a member of the Company's board of directors, in the amount of \$3.0 million and as of December 31, 2021, has funded \$210 thousand of the commitment. In connection with the anticipated initial public offering of BharCap Acquisition Corp., a newly organized blank check company, BharCap Sponsor LLC purchased shares of BharCap Acquisition Corp.'s Class B common stock and has committed to purchase warrants in a private placement that will close simultaneously with the closing of the initial public offering of BharCap Acquisition Corp.

#### Investment in SPAC

In a private placement concurrent with the initial public offering of the SPAC the Company sponsors, SAC I sold warrants to Sculptor Acquisition Sponsor I, LLC, a subsidiary of the Company, for total gross proceeds of \$11.2 million. Prior to the completion of a business combination, Sculptor Acquisition Sponsor I, LLC owns the majority of the Class B ordinary shares

outstanding of SAC I, and consolidates SAC I under the voting interest model, and therefore the private placement warrants and Class B ordinary shares held by the Company are eliminated on consolidation. Refer to Note 2 for additional details on the SPAC.

## **18. COMMITMENTS AND CONTINGENCIES**

#### **Tax Receivable Agreement**

The purchase of Group A Units from current and former executive managing directors and the Ziffs with the proceeds from the 2007 Offerings, and subsequent taxable exchanges by them of Partner Equity Units for Class A Shares on a one-for-one basis (or, at the Company's option, a cash equivalent), resulted, and, in the case of future exchanges, are anticipated to result, in an increase in the tax basis of the assets of the Sculptor Operating Group that would not otherwise have been available. The Company anticipates that any such tax basis adjustment resulting from an exchange will be allocated principally to certain intangible assets of the Sculptor Operating Group, and the Company will derive its tax benefits principally through amortization of these intangibles over a 15-year period. Consequently, these tax basis adjustments will increase, for tax purposes, the Company's depreciation and amortization expenses and will therefore reduce the amount of tax that Sculptor Corp and any other future corporate taxpaying entities that acquire Group B Units in connection with an exchange, if any, would otherwise be required to pay in the future. Accordingly, pursuant to the tax receivable agreement, such corporate taxpaying entities (including Sculptor Capital Management, Inc. once it became treated as a corporate taxpayer following the Company's conversion from a partnership to a corporation for U.S. federal income tax purposes, effective April 1, 2019 (the "Corporate Classification Change"), have agreed to pay the executive managing directors and the Ziffs a percentage of the amount of cash savings, if any, in federal, state and local income taxes in the U.S. that these entities actually realize related to their units as a result of such increases in tax basis. For tax years prior to 2019, such percentage was 85% of such annual cash savings under the tax receivable agreement.

In connection with the Recapitalization, the Company amended the tax receivable agreement to provide that, conditioned on Sculptor Capital Management, Inc. electing to be classified as, or converting into, a corporation for U.S. tax purposes, (i) no amounts are due or payable with respect to the 2017 tax year, (ii) only partial payments equal to 85% of the excess of such cash savings that would otherwise be due over 85% of such cash savings determined assuming that taxable income equals Economic Income are due and payable in respect of the 2018 tax year and (iii) the percentage of cash savings required to be paid with respect to the 2019 tax year and thereafter, as well as with respect to cash savings from subsequent exchanges, is reduced to 75%. The amendment to the tax receivable agreement was effective on April 1, 2019, the date on which the Registrant changed its tax classification from a partnership to a corporation. As a result of the amendment to the tax receivable agreement, the Company released \$67.2 million of previously accrued tax receivable agreement liability, which reduced its deferred income tax assets by \$16.3 million. The net impact of \$51.0 million was recognized as an increase to additional paid-in capital.

In connection with the departure of certain former executive managing directors since the 2007 Offerings, the right to receive payments under the tax receivable agreement by those former executive managing directors was contributed to the Sculptor Operating Group. As a result, the Company expects to pay to the other executive managing directors and the Ziffs approximately 69% of the amount of cash savings, if any, in federal, state and local income taxes in the U.S. that the Company realizes as a result of such increases in tax basis with respect to future tax years. To the extent that the Company does not realize any cash savings, it would not be required to make corresponding payments under the tax receivable agreement.

The Company recorded its initial estimate of future payments under the tax receivable agreement as a decrease to additional paid-in capital and an increase in the tax receivable agreement liability in the consolidated financial statements. Subsequent adjustments to the liability for future payments under the tax receivable agreement related to changes in estimated future tax rates or state income tax apportionment are recognized through current period earnings in the consolidated statements of operations.

The estimate of the timing and the amount of future payments under the tax receivable agreement involves several assumptions that do not account for the significant uncertainties associated with these potential payments, including an assumption that Sculptor Corp will have sufficient taxable income in the relevant tax years to utilize the tax benefits that would give rise to an obligation to make payments. The actual timing and amount of any actual payments under the tax receivable

agreement will vary based upon these and a number of other factors. As of December 31, 2021, the estimated future payment under the tax receivable agreement was \$195.8 million, which is recorded in the tax receivable agreement liability balance on the consolidated balance sheets.

The table below presents management's estimate as of December 31, 2021, of the maximum amounts that would be payable under the tax receivable agreement assuming that the Company will have sufficient taxable income each year to fully realize the expected tax savings. In light of the numerous factors affecting the Company's obligation to make such payments, the timing and amounts of any such actual payments may differ materially from those presented in the table. The impact of any net operating losses is included in the "Thereafter" amount in the table below.

		Potential Payments Under Tax Receivable Agreement	
	(dollar	(dollars in thousands)	
2022	\$	47,382	
2023		29,315	
2024		18,260	
2025		24,028	
2026		27,249	
Thereafter		49,518	
Total Payments	\$	195,752	

### Litigation

From time to time, the Company is involved in litigation and claims incidental to the conduct of the Company's business. The Company is also subject to extensive scrutiny by regulatory agencies globally that have, or may in the future have, regulatory authority over the Company and its business activities.

#### **Investment Commitments**

The Company has unfunded capital commitments of \$65.0 million to certain funds it manages. Approximately \$46.3 million of these commitments will be funded by contributions to the Company from certain employees and executive managing directors. The Company expects to fund these commitments over the approximately next six years. In addition, certain current and former executive managing directors of the Company, collectively, have unfunded capital commitments to funds managed by the Company of up to \$28.4 million. The Company has guaranteed these commitments in the event any executive managing director fails to fund any portion when called by the fund. The Company has historically not funded any of these commitments and does not expect to in the future, as these commitments are expected to be funded by the Company's executive managing directors individually.

In addition, in March 2021, the Company committed to acquire a non-controlling membership interest of BharCap Sponsor LLC., see Note 17 for additional details.

## **Other Contingencies**

In the normal course of business, the Company enters into contracts that provide a variety of general indemnifications. Such contracts include those with certain service providers, brokers and trading counterparties. Any exposure to the Company under these arrangements could involve future claims that may be made against the Company. Currently, no such claims exist or are expected to arise and, accordingly, the Company has not accrued any liability in connection with such indemnifications.

Additionally, the Company has agreements with certain of the funds it manages to reimburse certain expenses in excess of an agreed-upon cap. During the years ended December 31, 2021, 2020 and 2019 these amounts were not material.

## **19. SUBSEQUENT EVENTS**

### **Share Repurchase Program**

In February 2022, the Company's Board of Directors authorized the Company to repurchase up to \$100.0 million of its outstanding common stock. The repurchase program has no expiration date. The Company may purchase shares on a discretionary basis from time to time through open market purchases, privately negotiated transactions or other means, including through Rule 10b5-1 trading plans or through the use of other techniques such as accelerated share repurchases. The timing and amount of any transactions will be subject to the discretion of the Company based upon market conditions and other opportunities that the Company may have for the use or investment of its cash balances. The repurchase program does not require the purchase of any minimum number of shares and may be suspended, modified or discontinued at any time without prior notice.

#### THIRD AMENDMENT TO PARTNER AGREEMENT BETWEEN

## EACH OF SCULPTOR CAPITAL LP, SCULPTOR CAPITAL ADVISORS LP AND SCULPTOR CAPITAL ADVISORS II LP, AND JAMES LEVIN

This Amendment (this "Amendment") is entered into as of December 17, 2021 (the "Effective Date"), by and among James Levin (the "Limited Partner") and each of Sculptor Capital LP (f/k/a OZ Management LP), Sculptor Capital Advisors LP (f/k/a OZ Advisors LP) and Sculptor Capital Advisors II LP (f/k/a OZ Advisors II LP) (and, together with Sculptor Capital LP and Sculptor Capital Advisors LP, the "Operating Partnerships").

WHEREAS, reference is made to the Amended and Restated Partner Agreement between Sculptor Capital LP and the Limited Partner, dated as of February 16, 2018, the Amended and Restated Partner Agreement between Sculptor Capital Advisors LP and the Limited Partner, dated as of February 16, 2018, and the Amended and Restated Partner Agreement between Sculptor Capital Advisors II LP and the Limited Partner, dated as of February 16, 2018, and the Amended and Restated Partner Agreement between Sculptor Capital Advisors II LP and the Limited Partner, dated as of February 16, 2018, each as amended by the Omnibus Agreement entered into by and among the Limited Partner and the Operating Partnerships, dated as of February 7, 2019 (the "**Omnibus Agreement**"), the Amendment to the Partner Agreement between each of the Operating Partnerships, and James Levin, dated as of June 9, 2020 and the Second Amendment to the Partner Agreement between each of the Operating Partnerships, and James Levin, dated as of January 29, 2021 (collectively, the "**Partner Agreements**"); capitalized terms used and not otherwise defined herein shall have the meaning ascribed to them in the Partner Agreements.

WHEREAS, the Limited Partner and each of the Operating Partnerships desire to amend certain provisions of the Partner Agreements.

WHEREAS, under Section 26(c) of the Omnibus Agreement, during the Distribution Holiday, the Omnibus Agreement cannot be waived, amended supplemented or otherwise modified in any material respect without (i) the applicable Chief Executive Officer and Compensation Committee approvals; and (ii) the approval of at least five out of seven members of the Board supported by the advice of a third party compensation consultant.

WHEREAS, the parties hereto agree and acknowledge that this Amendment shall constitute and serve as a Company Extension Offer (as such term is defined in the Partner Agreements).

WHEREAS, the Chief Executive Officer, the Compensation Committee and at least five out of seven members of the Board have approved the provisions of this Amendment that amend the Omnibus Agreement after consulting with Semler Brossy, a third party compensation consultant retained by the Compensation Committee.

NOW, THEREFORE, in consideration of the mutual promises and agreements herein made and intending to be legally bound hereby, the parties hereto hereby agree to amend the Partner Agreements as follows, effective as of the Effective Date:

- 1. <u>Term</u>.
- a. Section 2 of each of the Partner Agreements is hereby deleted in its entirety and replaced with the following:

"2. <u>Term</u>. The "<u>Term</u>" commenced effective as of January 1, 2018 and shall continue through the date on which the Limited Partner ceases to be an Active Individual LP; <u>provided</u>, that the respective rights and obligations of the parties hereunder, to the extent expressly set forth herein, shall survive the expiration of the Term and shall be fully enforceable thereafter."

- b. Section 7(c) of each of the Partner Agreements is hereby deleted in its entirety and replaced with the following:
- "(c) [Reserved]"
- 2. Fund Performance Participation.

a. Annual Fund Performance Payment.

i. <u>Calculation of Annual Fund Performance Payment</u>. Section 4(a) of each of the Partner Agreements is hereby deleted in its entirety and replaced with the following:

"Effective as of Fiscal Year 2021, and subject to the provisions of Section 7(b) below and <u>Schedule A</u> hereto, during the Term, the Limited Partner shall receive a conditional total annual fund performance payment with respect to each Fiscal Year in an aggregate amount determined in accordance with <u>Schedule A</u> hereto, in all cases inclusive of the Quarterly Advances in respect of such Fiscal Year (the <u>Annual Fund Performance Payment</u>); <u>provided</u>, that no Annual Fund Performance Payment (other than the Quarterly Advances payable prior to any Withdrawal) shall be payable with respect to any Fiscal Year unless the Limited Partner is an Active Individual LP as of the last day of such Fiscal Year or as otherwise provided in Section 7(b) below."

ii. <u>Annual Fund Performance Payment</u>. The term "Annual Bonus" shall be replaced with "Annual Bonus (or, with respect to Fiscal Year 2021 and thereafter, Annual Fund Performance Payment)" wherever it appears in each of the Partner Agreements.

iii. <u>Schedule A</u>. Effective for any Annual Fund Performance Payment paid in respect of Fiscal Year 2021 or any later Fiscal Year, <u>Schedule A</u> of each of the Partner Agreements shall be deleted in its entirety and replaced with <u>Schedule A</u> attached hereto.

b. Carried Interest. The following new Sections 4B and 4C shall be added immediately after Section 4A of each of the Partner

#### Agreements:

"4B <u>Carried Interest</u>. The Limited Partner may be granted carried interest with respect to certain funds managed by an Operating Group Entity (or an Affiliate or Subsidiary thereof), subject to approval by the Compensation Committee, which carried interest shall be subject to the terms and conditions as set forth in the governing documents of the applicable entity granting such carried interest, and if applicable, any separate documentation evidencing the grant of such carried interest to the Limited Partner. The Limited Partner shall not be granted carried interest in any fund listed on <u>Schedule A</u> attached hereto.

-2-

"4C. <u>Discretionary Bonus</u>. The Compensation Committee recognizes that the Limited Partner's performance is important in all market environments, including when markets, or hedge funds generally experience losses. In such years, the Annual Fund Performance Payment as determined pursuant to <u>Schedule A</u> may be zero or a minimal amount relative to the value added by the Limited Partner to protect investor capital in challenging markets. As deemed appropriate, the Compensation Committee may (but is not required to) provide for the payment of a discretionary annual bonus to the Limited Partner taking into consideration, in addition to the Annual Fund Performance Payment (as described on <u>Schedule A</u>), if any, (i) the overall performance of the Company, (ii) fund investment performance and the quality of such performance, (iii) the overall performance of the Company relative to its peers and the market, (iv) the Company's ability to engage with clients and preserve adequate capital reserves and assets under management (i.e., AUM), particularly if achieved in context of negative market performance, (v) the Limited Partner's contributions to marketing and fund raising efforts for existing and new funds of the Company, (vi) the Limited Partner's management of costs and achievement of a reasonable annual budget, (vii) mentoring, developing, and retaining both investment and non-investment professionals, (viii) the Limited Partner's contribution in maintaining and enhancing a culture of collaboration, diversity and inclusion, (ix) the Limited Partner's adherence to Company policies, procedures and guidelines, and (x) any other factors or circumstances that the Compensation Committee, in good faith, deems relevant.

3. <u>Management Shareholder Value Creation Plan</u>. The following new Section 6B is hereby added after Section 6A of each of the Partner Agreements:

(a) <u>Performance-Based Restricted Shares</u>. The Operating Partnerships shall, on or promptly following the Effective Date, grant the Limited Partner (i) 2,100,000 performance-based restricted Class A Shares under the Plan (the "<u>Performance-Based Restricted Shares</u>"), such Performance-Based Restricted Shares to be granted subject to the terms and conditions as set forth in an award agreement substantially in the form attached hereto as <u>Schedule B</u>.

(b) <u>Class P-4 Common Units</u>. Pursuant to the provisions of Section 3.1(j) of the Limited Partnership Agreement, the General Partner of each Operating Partnership hereby designates a new series of Class P Units which shall be "<u>Class P-4 Common Units</u>". Each Operating Partnership shall, on or promptly following the Effective Date, grant the Limited Partner 2,800,000 Class P-4 Common Units under the Plan subject to the terms and conditions as set forth in an award agreement substantially in the form attached hereto as <u>Schedule C</u>.

(c) <u>Conversion of Retained P Units</u>. On the Effective Date, the Limited Partner shall have the opportunity to cancel his 1,000,000 Retained P Units and receive, on or promptly following the Effective Date, 214,286 Performance-Based Restricted Shares and 285,714 Class P-4 Common Units, in each case, as described in further detail in the election form attached hereto as <u>Schedule D</u>.

-3-

4. <u>Holding Requirements</u>. For a period of no less than seven (7) years following the date on which the Performance-Based Restricted Shares and Class P-4 Common Units are granted (or, if earlier, upon the Limited Partner's death or Disability), the Limited Partner will continue to hold at least 75% of the aggregate vested after-tax portion of such Performance-Based Restricted Shares and Class P-4 Common Units (or Class A Shares, to the extent the Class P-4 Common Units are exchanged for Class A Shares) ("<u>Covered Equity</u>"); provided, that the foregoing shall not prohibit the Transfer of any Covered Equity to (i) a transferee of the Limited Partner pursuant to the applicable laws of descent and distribution, (ii) a spouse or lineal descendant (whether natural or adopted) of the Limited Partner, or (iii) any Related Trust (as such term is defined in the Limited Partnership Agreement).

5. Severance Arrangements. In Section 7(b)(iii) of the Partner Agreements, the phrase "but prior to December 31, 2021" shall be deleted.

6. <u>Non-Competition and Non-Solicitation Provisions</u>. Section 8(a) of the Partner Agreements is hereby deleted in its entirety and replaced with the following:

"<u>Non-Competition and Non-Solicitation Covenants</u>. The Restricted Period with respect to the Limited Partner shall, for purposes of Section 2.13(b) of the Limited Partnership Agreement, conclude on the last day of the 24-month period immediately following the date of the Limited Partner's Special Withdrawal or Withdrawal, regardless of the reason for such termination of service with the Partnership (whether, for the avoidance of doubt, due to the failure of the Buyer to offer a Comparable Position or otherwise in connection with or following a Change of Control, and in any such case irrespective of whether the Limited Partner remains in service in a Comparable Position through the COC Vesting Period); provided, that solely for purposes of Section 2.13(b)(i) of the Limited Partnership Agreement, the Restricted Period shall conclude on the last day of the 12-month period immediately following the date of a Special Withdrawal or Withdrawal described in the first paragraph of Section 7(b), unless the General Partner timely elects to make, and timely makes, the cash payment described in Section 7(b)(iii). For the avoidance of doubt, the Restricted Period shall in all other cases continue for a 24-month period, including, without limitation, for purposes of the non-solicitation provisions in Section 2.13(b) (ii) of the Limited Partnership Agreement."

7. <u>Consequences of Breach</u>. Section 8(b)(i) is hereby deleted in its entirety and replaced with the following:

"on or after the date of such breach, all outstanding 2013 RSUs, 2017 RSUs, Bonus Equity, Deferred Cash Interests, Performance-Based Restricted Shares, and P-4 Units, shall be forfeited and cancelled;"

8. Compensation Clawback Policy. The following shall be added to the end of Section 15:

"Without limitation to the foregoing, the Limited Partner hereby consents to comply with all of the terms and conditions of the Clawback Policy attached hereto as <u>Schedule E</u>, and also agrees to perform all further acts and execute, acknowledge and deliver any documents and to take any further action required by the Company to give effect to the foregoing."

-4-

9. <u>Amendment</u>. The second sentence of Section 20(b) shall be amended to add ", the Performance-Based Restricted Shares, Class P-4 Common Units" after the words "Bonus Equity".

10. <u>Company Extension Offer</u>. The Limited Partner acknowledges and agrees that, notwithstanding anything to the contrary in the Partner Agreements, this Amendment serves as and constitutes a Company Extension Offer, and that, following the Limited Partner's entering into this Amendment, neither the Operating Partnerships nor the Company shall be obligated to make any other Company Extension Offer.

#### 11. Miscellaneous.

a. Except as expressly modified by the terms of this Amendment, each Partner Agreement will continue in full force and effect and be binding on the parties in accordance with its terms.

b. This Amendment shall be subject to the governing law, jurisdiction and dispute resolution provisions set forth in the Limited Partnership Agreement of each Operating Partnership.

c. If any provision of this Amendment shall be deemed invalid or unenforceable as written, it shall be construed, to the greatest extent possible, in a manner which shall render it valid and enforceable, and any limitations on the scope or duration of any such provision necessary to make it valid and enforceable shall be deemed to be part thereto, and no invalidity or unenforceability of any provision shall affect any other portion of this Amendment unless the provision deemed to be so invalid or unenforceable is a material element of this Amendment, taken as a whole.

d. The Limited Partner acknowledges that he has been given the opportunity to ask questions of the Operating Partnerships and has consulted with counsel concerning this Amendment to the extent the Limited Partner deems necessary in order to be fully informed with respect thereto.

e. In the event of a conflict between the provisions of this Amendment and any Partner Agreement, the provisions of this Amendment shall control.

f. Headings to sections and subsections in this Amendment are for the convenience of the Parties only and are not intended to be a part of or to affect the meaning or interpretation hereof.

g. This Amendment shall be binding as to (i) executors, administrators, estates, heirs and legal successors, or nominees or representatives, of the Limited Partner, and (ii) the successors and assigns of the Operating Partnerships, and may be executed in several counterparts with the same effect as if the parties executing the several counterparts had all executed one counterpart.

-5-

IN WITNESS WHEREOF, this Amendment is executed and delivered as of the date first written above by the undersigned, and the undersigned do hereby agree to be bound by the terms and provisions set forth in this Amendment.

#### **Sculptor Capital LP**

By: Sculptor Capital Holding Corporation, its general partner

By: /s/ Dava Ritchea

Name: Dava Ritchea Title: Chief Financial Officer

#### **Sculptor Capital Advisors LP**

By: Sculptor Capital Holding Corporation, its general partner

By: /s/ Dava Ritchea Name: Dava Ritchea Title: Chief Financial Officer

## **Sculptor Capital Advisors II LP**

By: Sculptor Capital Holding Corporation, its general partner

By: /s/ Dava Ritchea

Name: Dava Ritchea Title: Chief Financial Officer

-6-

# THE LIMITED PARTNER

By: /s/ James Levin Name: James Levin

#### Schedule A

#### **Calculation of Annual Fund Performance Payment**

The Limited Partner shall receive a conditional total annual fund performance payment with respect to each Fiscal Year (inclusive of the Quarterly Advances in respect of such Fiscal Year, the "<u>Annual Fund Performance Payment</u>") calculated as the sum of (i) the product of (x) the Effective Participation Ratio *multiplied by* (y) Gross P&L for such Fiscal Year, and (ii) the REC 1 Payment.

#### **Effective Participation Ratio**

The "Effective Participation Ratio" is equal to the sum of (x) the Base Participation Ratio and (y) the Multiplier Ratio.

The "Base Participation Ratio" is equal to 2.75%

The "<u>Multiplier Ratio</u>" is equal to the product obtained by multiplying (x) the Maximum Participation Ratio less the Base Participation Ratio by (y) the Return Ratio; provided that the Multiplier Ratio shall be no less than 0%.

The "Maximum Participation Ratio" is equal to the Base Participation Ratio multiplied by the Maximum Multiplier.

The "Maximum Multiplier" is equal to 190%.

The "<u>Return Ratio</u>" is equal to the quotient obtained by dividing (x) Weighted Average Net Return by (y) 12.50%; provided, that, the Return Ratio shall in no event be greater than 1.0x.

The "<u>Weighted Average Net Return</u>" is the average net return for (i) Sculptor Master Fund, Ltd., (ii) Sculptor Enhanced Master Fund, Ltd., (iii) Sculptor Credit Opportunities Master Fund, Ltd. (iv) Sculptor SC L.P., (v) Sculptor SC II, L.P, and (v) any other funds agreed to by the Limited Partner and the Compensation Committee, from time to time, on a weighted average basis, based on the average net asset value of the funds, during the relevant Fiscal Year.

## Gross P&L

The Gross P&L will be the gross P&L for the Sculptor FPP Eligible Funds (as defined below) based on the marked value beginning January 1, 2021. The Gross P&L for any Fiscal Year shall mean the total net realized and unrealized capital appreciation and/or depreciation generated by the Sculptor FPP Eligible Funds, calculated as the simple arithmetic sum of the aggregate annual gross P&Ls for each Sculptor FPP Eligible Fund, in respect of such Fiscal Year, taking into account all allocated costs, fees, expenses, taxes (including taxes incurred at intermediary corporate entities within the ownership structure of any Sculptor FPP Eligible Fund), liabilities and losses, including currency, commodity and other hedging gains or losses and any other transaction-related costs, without deduction for any fees paid to the Company or its Affiliates

-8-

consistent with the methodology generally used in determining the annual compensation for investment professionals (the "Unadjusted Gross P&L"), as such amount may be reduced in accordance with the High Water Mark Adjustment described below. For the avoidance of doubt, Gross P&L shall include realized and unrealized net capital appreciation and/or depreciation in respect of any investment of the Sculptor FPP Eligible Funds that is designated as a "Special Investment" (as defined in the governing documents of each applicable Sculptor Fund) and all investments held by any Sculptor FPP Eligible Funds that are private equity-style funds.

# High Water Mark Adjustment

Following a Fiscal Year with a negative Gross P&L, the Gross P&L for the subsequent Fiscal Year will be calculated as the sum of: (A) 50% of the Unadjusted Gross P&L for such subsequent Fiscal Year and (B) the excess, if any, of (x) 50% of the Unadjusted Gross P&L for such Fiscal Year over (y) 100% of Unadjusted Gross P&L for the prior Fiscal Year.

## The "Sculptor FPP Eligible Funds" are:

- 1. Sculptor Master Fund Ltd.
- 2. Sculptor Enhanced Master Fund, Ltd.
- 3. Sculptor Credit Opportunities Master Fund, Ltd.
- 4. Sculptor Global Special Investments Master Fund, L.P.
- 5. Sculptor SC, L.P.
- 6. Sculptor SC II, L.P.
- 7. Sculptor NJ Private Opportunities L.P.
- 8. Sculptor NJ Real Estate Opportunities L.P.
- 9. Sculptor Real Estate Credit Fund, L.P.
- 10. Sculptor EA LP
- 11. Sculptor Europe Master Fund, Ltd.
- 12. Sculptor Asia Master Fund, Ltd.
- 13. Sculptor Structured Products Domestic Partners, L.P.
- 14. Sculptor Structured Products Overseas Fund II, L.P.
- 15. Sculptor Structured Products Domestic Partners II, L.P.
- 16. Sculptor Structured Products Overseas Fund II, L.P.

- 17. Sculptor ASRS Aviation Finance Fund, L.P.
- 18. Sculptor Real Estate Tax Advantaged Credit Fund L.P.
- 19. Certain Co-Investments

Additional comingled funds, funds-of-one, investment management agreements, co-investment funds or other arrangements shall be added to the list of Sculptor FPP Eligible Funds, and existing Sculptor FPP Eligible Funds may be removed as Sculptor FPP Eligible Funds, in either case, to the extent mutually agreed between the Limited Partner and the Compensation Committee from time to time.

# **REC 1 Payment**

The Limited Partner shall receive a payment with respect to each Fiscal Year calculated as the product of (x) 1.75% *multiplied by* (y) the gross profit & losses for such Fiscal Year of Sculptor Real Estate Credit Parallel Fund A, L.P. and Sculptor Real Estate Credit Parallel Fund B, L.P (the "<u>REC 1</u> <u>Payment</u>").

-10-

## MANAGEMENT SHAREHOLDER VALUE CREATION PLAN PERFORMANCE-BASED RESTRICTED SHARE AWARD AGREEMENT

This CLASS A PERFORMANCE-BASED RESTRICTED SHARE AWARD AGREEMENT (this "<u>Award Agreement</u>"), dated as of December 17, 2021 (the "<u>Date of Grant</u>"), is made by and between Sculptor Capital, LP ("<u>SC</u>"), Sculptor Capital Advisors LP ("<u>SCA</u>"), and Sculptor Capital Advisors II LP ("<u>SCAII</u>," and together with SC and SCA, the "<u>Operating Partnerships</u>"), and James Levin (the "<u>Participant</u>"). Capitalized terms not defined herein shall have the meaning ascribed to them in the Och-Ziff Capital Management Group LLC 2013 Incentive Plan (the "<u>Plan</u>") or, if not defined therein, the Amended and Restated Agreement of Limited Partnership of the applicable Operating Partnership dated as of February 7, 2019 (as amended, modified, supplemented or restated from time to time, the "<u>Partnership Agreements</u>"). Where the context permits, references to any Operating Partnership shall include any successor to such Operating Partnership.

#### 1. Grant of Performance Shares.

(a) Subject to all of the terms and conditions of this Award Agreement, the Plan, and the Partner Agreement (as defined below), the Operating Partnerships hereby grant to the Participant 2,100,000 Class A performance-based Restricted Shares (the "<u>Performance Shares</u>") in Sculptor Capital Management, Inc. (the "<u>Company</u>").

(b) For purposes of this Award Agreement, "<u>Partner Agreement</u>" means the Amended and Restated Partner Agreement between each Operating Partnership and the Participant, dated as of February 16, 2018 and effective as of January 1, 2018, as amended by the Omnibus Agreement entered into by and among the Participant and the Operating Partnerships, dated as of February 7, 2019, the Amendment to the Partner Agreement between each Operating Partnership and the Participant, dated as of June 9, 2020, the Second Amendment to the Partner Agreement between each Operating Partnership and the Participant, dated as of January 29, 2021, and the Third Amendment to the Partner Agreement between each Operating Partnership and the Participant, dated as of December 17, 2021, as may be further amended, supplemented or restated from time to time.

### 2. Vesting of the Performance Shares; Dividends.

(a) The term "<u>vest</u>" as used herein with respect to any Performance Share means the lapsing of the restrictions described herein with respect to such Performance Share. Unless earlier terminated, forfeited, relinquished or expired, the Performance Shares will vest in accordance with the vesting schedule set forth in <u>Exhibit A</u> hereto (the "<u>Vesting Schedule</u>").

(b) Any Performance Shares that have satisfied a Performance Condition (as such term is defined in the Vesting Schedule) shall have such rights with respect to dividends declared by the Company on Class A Shares ("<u>Distributions</u>") as are

carried by other Class A Shares; <u>provided</u> that any Distributions payable with respect to such Performance Shares that have not met the Service Condition (as such term is defined in the Vesting Schedule) ("<u>Eligible Shares</u>") at the time of the payment of such Distributions shall be paid to the Participant by issuing to him a number of Class A Shares equal to (x) the aggregate Distributions payable with respect to the Eligible Shares divided by (y) the Fair Market Value of a Class A Share on the date (or the immediately preceding trading day as determined by the Administrator in its discretion) on which Distributions are otherwise paid to holders of vested Class A Shares (any such newly issued Class A Shares, "<u>Dividend Equivalent Shares</u>"). Dividend Equivalent Shares will be subject to the same Service Conditions as the Eligible Shares and shall only become vested if, when and to the extent such underlying Eligible Shares vest. No Performance Share shall have rights to Distributions declared prior to the date on which such Performance Share has satisfied a Performance Condition.

# 3. Evidence of Ownership of Shares; Restrictions.

(a) Any share certificate or other evidence of ownership of the Performance Shares will be in the name of the Participant but will be held by the Operating Partnerships until such time (if ever) that the Performance Shares vest. The Participant agrees that, upon request of the Operating Partnerships, he will deliver to the Operating Partnerships share powers or other instruments of transfer or assignment, duly endorsed in blank with signature guaranteed, corresponding to each certificate for Performance Shares or distributions thereon. If the Participant shall fail to provide the Operating Partnerships with any such share power or other instrument of transfer or assignment, the Participant hereby irrevocably appoints the Chief Legal Officer of the Operating Partnerships as his attorney-in-fact, which appointment shall be deemed coupled with an interest, to execute and deliver any such power or other instrument which may be necessary to effectuate the transfer of the Performance Shares (or assignment of distributions thereon) on the books and records of the Operating Partnerships.

(b) The Performance Shares may not be sold, assigned, transferred, pledged, hypothecated or otherwise disposed of or encumbered, and shall be subject to a risk of forfeiture until vested in accordance with the terms of the Vesting Schedule and until any additional requirements or restrictions contained in this Award Agreement, the Plan and the Partner Agreement have been otherwise satisfied, terminated or expressly waived by the Operating Partnerships in writing; <u>provided</u>, <u>however</u>, that the foregoing shall not prohibit the assignment or transfer of any Performance Shares to (i) a transferee of the Participant pursuant to the applicable laws of descent and distribution, (ii) a spouse or lineal descendant (whether natural or adopted) of the Participant, or (iii) any Related Trust (as such term is defined in the Partnership Agreements), in each case subject to a risk of forfeiture until vested in accordance with the terms of the Vesting Schedule and until any additional requirements or restrictions contained in this Award Agreement, the Plan and the Partner Agreement have been otherwise satisfied, terminated or expressly waived by the Operating Partnerships in writing.

#### 4. Tax Matters.

(a) As a condition to the grant and vesting of the Performance Shares, the Participant acknowledges and agrees that he is responsible for the payment of all income and employment taxes (and any other applicable taxes) payable in connection with the grant or vesting of, or otherwise in connection with, the Performance Shares. Each Operating Partnership shall have the power and the right to require the Participant to remit to such Operating Partnership such amount as is determined by the Operating Partnership to satisfy all applicable federal, state, and local taxes required by law or regulation to be withheld with respect to any taxable event arising as a result of this Award Agreement. The Participant authorizes each Operating Partnership and its Subsidiaries to withhold such amounts due hereunder from any payments otherwise owed to the Participant, but nothing in this sentence shall be construed as relieving the Participant of any liability for satisfying his obligations under the preceding provisions of this Section.

(b) The Participant acknowledges and agrees that he shall not file, or cause to be filed, an election pursuant to Section 83(b) of the Code with respect to the grant of the Performance Shares.

(c) Promptly following any Vesting Date (as defined below), or earlier date when both the Service Condition and Performance Condition are met (or deemed met), the Operating Partnerships, or the Company, shall have the right to acquire from the Participant Performance Shares at Fair Market Value equal in value to the United States federal, state and local taxes expected to be incurred by the Participant with respect to the vesting of the Performance Shares (upon delivery by the Participant to the Operating Partnerships of such documentation supporting the amount so owed as the Operating Partnerships may reasonably request).

5. <u>Award Agreement Subject to Plan and Partner Agreement</u>. This Award Agreement is made pursuant to all of the provisions of the Plan, which is incorporated herein by this reference, and is intended, and shall be interpreted in a manner, to comply therewith. In the event of any conflict between the provisions of this Award Agreement, the Plan and the provisions of the Partner Agreement, the provisions of this Award Agreement shall govern.

6. <u>No Rights to Continuation of Active Service</u>. Nothing in the Plan or this Award Agreement shall confer upon the Participant any right to continue as a limited partner of, or otherwise in the employ or service of, an Operating Partnership or any of its Subsidiaries or Affiliates, or shall interfere with or restrict the right of an Operating Partnership or its Subsidiaries or Affiliates, as the case may be, to terminate the Participant's active involvement at any time for any reason whatsoever, with or without cause.

7. <u>Governing Law; Submission to Jurisdiction</u>. This Award Agreement shall be governed by, interpreted under, and construed and enforced in accordance with the internal laws, and not the laws pertaining to conflicts or choices of laws, of the State of Delaware applicable to agreements made and to be performed wholly within the State of Delaware. The Participant hereby submits to and accepts for

himself and in respect of his property, generally and unconditionally, the exclusive jurisdiction of the state and federal courts of the State of Delaware for any dispute arising out of or relating to this Award Agreement or the breach, termination or validity thereof. The Participant further irrevocably consents to the service of process out of any of the aforementioned courts in any such action or proceeding by the mailing of copies thereof by certified or registered mail return receipt requested or by receipted courier service to the Participant at the address for the Participant in the books and records of each Operating Partnership.

8. <u>Award Agreement Binding on Successors</u>. The terms of this Award Agreement shall be binding upon the Participant and upon the Participant's heirs, executors, administrators, personal representatives, permitted transferees, assignees and successors in interest, and upon the Operating Partnerships and their respective successors and assignees, subject to the terms of the Plan.

9. <u>No Assignment</u>. Except as expressly set forth in this Award Agreement, neither this Award Agreement nor any rights granted herein shall be assignable by the Participant.

10. <u>Necessary Acts</u>. The Participant hereby agrees to perform all acts, and to execute and deliver any documents that may be reasonably necessary to carry out the provisions of this Award Agreement or that may reasonably be required of the Participant by the Operating Partnerships, including but not limited to all acts and documents related to compliance with federal and/or state securities and/or tax laws.

11. Severability. Should any provision of this Award Agreement be held by a court of competent jurisdiction to be unenforceable, or enforceable only if modified, such holding shall not affect the validity of the remainder of this Award Agreement, the balance of which shall continue to be binding upon the parties hereto with any such modification (if any) to become a part hereof and treated as though contained in this original Award Agreement. Moreover, if one or more of the provisions contained in this Award Agreement shall for any reason be held to be excessively broad as to scope, activity, subject or otherwise so as to be unenforceable, in lieu of severing such unenforceable provision, such provision or provisions shall be construed by the appropriate judicial body by limiting or reducing it or them, so as to be enforceable to the maximum extent compatible with the applicable law as it shall then appear, and such determination by such judicial body shall not affect the enforceability of such provisions or provisions in any other jurisdiction.

12. <u>Entire Award Agreement</u>. This Award Agreement, the Plan and the Partner Agreement contain the entire agreement and understanding among the parties as to the subject matter hereof.

13. <u>Headings</u>. Section headings (including those in <u>Exhibit A</u> attached hereto) are used solely for the convenience of the parties and shall not be deemed to be a limitation upon or descriptive of the contents of any such Section.

14. <u>Counterparts</u>. This Award Agreement may be executed in any number of counterparts, each of which shall be deemed to be an original and all of which together shall be deemed to be one and the same instrument.

15. <u>Amendment</u>. Except as specifically provided in the Partner Agreement, no amendment or modification hereof shall be valid unless it shall be in writing and signed by all parties hereto.

# [SIGNATURE PAGE TO FOLLOW]

# SCULPTOR CAPITAL LP

By: Sculptor Capital Holding Corporation, its General Partner

By:

Name: Dava Ritchea Title: Chief Financial Officer

# SCULPTOR CAPITAL ADVISORS LP

By: Sculptor Capital Holding Corporation, its General Partner

By:

Name: Dava Ritchea

Title: Chief Financial Officer

# SCULPTOR CAPITAL ADVISORS II LP

By: Sculptor Capital Holding Corporation, its General Partner

By:

Name: Dava Ritchea Title: Chief Financial Officer

The undersigned hereby accepts and agrees to all the terms and provisions of the foregoing Award Agreement.

# PARTICIPANT

Signature	
Name:	James Levin
Address:	

## MANAGEMENT SHAREHOLDER VALUE CREATION PLAN PERFORMANCE-BASED RESTRICTED SHARE AWARD AGREEMENT EXHIBIT A

# 1. General Vesting Schedule.

a. <u>Vesting</u>. The Performance Shares shall vest as specified below upon the satisfaction of both the Service Condition and the applicable Performance Condition (each as defined below) (each date on which both the Service Condition and the applicable Performance Condition have been met with respect to any Performance Share, a "<u>Vesting Date</u>"); <u>provided</u>, that, subject to Section 2 below, the Participant remains an Active Individual LP (as defined in the Partner Agreement) through the applicable Vesting Date (and has not resigned or provided notice of his resignation on or before such date); <u>provided</u>, <u>further</u>, that any Performance Share that has not vested as of the seventh anniversary of the Date of Grant (the period from the Date of Grant through the seventh anniversary thereof, the "<u>Performance Period</u>") shall be forfeited automatically. The Performance Condition may be satisfied at any time prior to the end of the Performance Period (including, for the avoidance of doubt, prior to the Service Condition being satisfied).

b. <u>Service Condition</u>. The "<u>Service Condition</u>" shall be satisfied as to one-third of the Performance Shares on each of the third, fourth and fifth anniversaries of the Date of Grant (each date, a "<u>Service Condition Date</u>") (with the number of Performance Shares pursuant to which the Service Condition is satisfied on the first two Service Condition Dates being rounded to the nearest whole share and the Service Condition being satisfied as to 100% of the Performance Shares on the fifth anniversary of the Date of Grant); <u>provided</u>, that, subject to Section 2 below, the Participant remains an Active Individual LP (as defined in the Partner Agreement) through the applicable Service Condition Date (and has not resigned or provided notice of his resignation on or before such date).

c. <u>Performance Condition</u>. The "<u>Performance Condition</u>" shall be satisfied as to the percentage of Performance Shares set forth below on the date on which the threshold Total Shareholder Return specified below has been achieved during the Performance Period.

Total Shareholder Return Threshold	Percentage of Performance Shares
25%	33.3%
39%	33.3%
53%	33.4%

#### d. Definitions.

i. "<u>Average Share Price</u>" for any period shall mean the average closing price of a Class A Share reported on the New York Stock Exchange (or any other national securities exchange on which the Class A Shares are then listed) for the trading days that occur during such period.

ii. "<u>Reference Price</u>" for a Class A Share means the greater of (A) twenty-four dollars (\$24) and (B) the Average Share Price for the trading days between January 1, 2021 and the Date of Grant.

iii. <u>"Total Shareholder Return</u>" for a Class A Share as of any date means a fraction, (i) the numerator of which is the sum of (A) the increase in the Average Share Price for the previous 60 calendar days compared to the Reference Price as of the Date of Grant and (B) the aggregate amount of distributions made in respect of one Class A Share on or after the Date of Grant, and (ii) the denominator of which is the Reference Price as of the Date of Grant, subject to any equitable adjustments for stock splits and other capitalization changes. The "Total Shareholder Return" for any Class A Share shall not take into account more than \$4.00 (subject to any equitable adjustments for stock splits and other capitalization changes) of aggregate distributions per Class A Share during the period beginning on the Date of Grant until the end of the Distribution Holiday (as defined in the Partner Agreement).

2. <u>Termination upon Withdrawal</u>. Upon a Withdrawal for any reason, (x) all Performance Shares that have met the Service Condition and the Performance Condition shall be retained by the Participant and (y) any unvested Performance shares shall be treated as follows:

a. *Withdrawal for Cause; Withdrawal due to Resignation.* If the Participant is subject to a Withdrawal for Cause or a Withdrawal due to Resignation (as such terms are defined in the Partner Agreement), all of the then-unvested Performance Shares then held by the Participant shall be forfeited as of the date of such Withdrawal.

b. *Withdrawal without Cause*. If the Participant is subject to a Withdrawal without Cause (as defined in the Partner Agreement), the Service Condition shall be deemed to be satisfied with respect to a number of additional Performance Shares equal to (x) the number of Performance Shares (*i.e.*, 2,100,000), multiplied by the number of months from the Date of Grant through the date of such Withdrawal, divided by sixty (60) (the "<u>Covered Shares</u>"), plus (y) the number of Performance Shares less the number of Covered Shares, which difference is then multiplied by 50%, less (z) the number of Performance Shares that had, prior to such Withdrawal, satisfied the Service Condition. The portion of the Performance Shares that have satisfied, or been deemed to have satisfied, the Service Condition (but have not yet satisfied the Performance Condition) as of the date of such Withdrawal shall remain outstanding and eligible to vest upon satisfaction of the Performance Condition until the second anniversary of the effective date of such Withdrawal; provided, that any unvested Performance Shares that have not satisfied the Performance Condition on or prior to the earlier of (A) such second anniversary or (B) the last day of the Performance Period shall be forfeited.

c. *Death or Disability*. In the event the Participant ceases to be an Active Individual LP due to his death or Disability (as defined in the Partnership Agreements), the Service Condition shall be waived and the Performance Shares shall remain outstanding and eligible to vest upon satisfaction of the Performance Condition until the second anniversary of the date of such death or Disability; <u>provided</u>, that any unvested Performance Shares that have not satisfied the Performance Condition on or prior to the earlier of (A) such second anniversary or (B) the last day of the Performance Period shall be forfeited.

3. <u>Change of Control</u>. The provisions of Section 11 of the Plan shall not apply to the Performance Shares. Rather, in the event of a Change of Control (as such term is defined in the Partnership Agreements), (x) all Performance Shares that have met the Service Condition and the Performance Condition shall be retained by the Participant and (y) with respect to any unvested Performance Shares, the Service Condition shall be waived and the Performance Condition shall be satisfied to the extent that such Change of Control results in achievement of the applicable Total Shareholder Return Threshold set forth in the table above. If the Total Shareholder Return achieved in a Change of Control is determined to be between any of the Total Shareholder Return Thresholds set forth in the table above, the determination of the number of Performance Shares that become vested in such Change of Control shall be determined by applying linear interpolation. With respect to any portion of the unvested Performance Shares (including any equity received in exchange of such Performance Shares) that do not satisfy the applicable Performance Condition in such Change of Control (referred to herein as the "<u>Carryover Shares</u>"), (i) 25% of such Carryover Shares shall be deemed to have satisfied the applicable Performance Condition immediately prior to such Change of Control and become fully vested and (ii) 75% of the Carryover Shares will remain outstanding and eligible to vest on the same terms and conditions as the Performance Shares.

4. <u>Continued Compliance with Restrictive Covenants; Release</u>. The Participant's rights to any payments or other benefits under this Award Agreement, including the acceleration or continuation of any vesting of any Performance Shares under this Award Agreement, to be paid or provided after the Participant has ceased to be an Active Individual LP for any reason, are conditioned upon (i) the Participant's execution and non-revocation of a general release agreement in the form attached as <u>Exhibit A</u> to the Partnership Agreements, subject only to revisions necessary to reflect changes in applicable law, and (ii) the Participant complying in all respects with the Partnership Agreements (as modified by the Partner Agreement) including, without limitation, the restrictions regarding Confidentiality, Intellectual Property, Non-Competition, Non-Solicitation, Non-Disparagement, Non-Interference, Short Selling, Hedging Transactions, and Compliance with Policies, set forth in Sections 2.12, 2.13, 2.18, and 2.19 of the Partnership Agreements. If the general release is not executed and effective no later than fifty-three (53) days following the Participant's Withdrawal or Special Withdrawal pursuant to Section 8.3(g) of the Partnership Agreements, or if the Participant timely revokes his execution thereof, the Operating Partnerships shall have no further obligations under this Award Agreement to the Participant, and all Performance Shares then held by the Participant, if any, shall be forfeited.

## **Class P-4 Common Unit Award Agreement**

December 17, 2021

To James Levin:

Dear James:

We are pleased to confirm that you have been awarded a conditional grant of Class P-4 Common Units (the "<u>Class P-4 Units</u>") in each of Sculptor Capital, LP ("<u>SC</u>"), Sculptor Capital Advisors LP ("<u>SCA</u>"), and Sculptor Capital Advisors II LP ("<u>SCAII</u>," and together with SC and SCA, the "<u>Partnerships</u>"), in each case, pursuant to the limited partnership agreement of the applicable Partnership (such limited partnership agreements, the "<u>LPAs</u>") (your "<u>Class P-4 Grants</u>"). Capitalized terms used in this Award Agreement (this "<u>Award Agreement</u>") and not defined herein will have the meaning assigned to them in the LPAs.

Your Class P-4 Grants shall be conditionally issued to you by the Partnerships in the numbers specified below and effective as of the date of grant specified below:

## **Class P-4 Grants:**

(1) SC Class P-4 Units: 2,800,000 Class P-4 Units in SC

(2) SCA Class P-4 Units: 2,800,000 Class P-4 Units in SCA

(3) SCAII Class P-4 Units: 2,800,000 Class P-4 Units in SCAII

Date of Grant: December 17, 2021

#### **Certain Defined Terms**

Notwithstanding anything to the contrary in the LPAs, the following defined terms shall apply to your Class P-4 Units:

"Cause" for purposes of these Class P-4 Units shall have the meaning ascribed to such term in the 2018 Partner Agreement.

"<u>Class P Service Condition</u>" or "<u>Service Condition</u>" shall be satisfied as to one-third of the Class P-4 Units on each of the third, fourth and fifth anniversaries of the Date of Grant (each date, a "<u>Service Condition Date</u>") (with the number of Class P-4 Units pursuant to which the Service Condition is satisfied on the first two Service Condition Dates being rounded to the nearest whole unit and the Service Condition being satisfied as to 100% of the Class P-4 Units on the fifth anniversary of the Date of Grant); <u>provided</u>, that, except as otherwise contemplated in this Award Agreement, you remain an Active Individual LP through the applicable Service Condition Date (and you have not resigned or provided notice of your resignation on or before such date).

"<u>Class P Performance Condition</u>" or "<u>Performance Condition</u>" shall be satisfied as to the percentage of Class P-4 Units set forth below on the date on which the Total Shareholder Return specified below has been achieved during the Class P Performance Period.

Total Shareholder Return Threshold	Percentage of Class P-4 Units
66%	25%
80%	25%
94%	25%
108%	25%

"Class P Performance Period" means the period beginning on the Date of Grant and ending on the seventh anniversary of the Date of Grant.

"<u>Reference Price</u>" means the greater of (x) twenty-four dollars (\$24) and (y) the Average Share Price for the trading days between January 1, 2021 and the Date of Grant.

"Total Shareholder Return" means, as of any date, a fraction, (i) the numerator of which is the sum of (A) the increase in the Average Share Price for the previous 60 calendar days compared to the Reference Price as of the Date of Grant and (B) the aggregate amount of distributions made in respect of one Class A Share after the Date of Grant, and (ii) the denominator of which is the Reference Price, subject to any equitable adjustments for stock splits and other capitalization changes. The "Total Shareholder Return" for any Class P-4 Unit shall not take into account more than \$4.00 (subject to any equitable adjustments for stock splits and other capitalization changes) of aggregate distributions per Class A Share during the period beginning on the Recapitalization Date until the end of the Distribution Holiday.

"2018 Partner Agreement" shall mean the Amended and Restated Partner Agreement between each Partnership and the Participant, dated as of February 16, 2018 and effective as of January 1, 2018, as amended by the Omnibus Agreement entered into by and among the Participant and the Partnerships, dated as of February 7, 2019, the Amendment to the Partner Agreement between each Partnership and the Participant, dated as of June 9, 2020 and the Second Amendment to the Partner Agreement between each Partnership and the Participant, dated as of January 29, 2021, and the Third Amendment to the Partner Agreement between each Partnership and the Participant, dated as of January 29, 2021, and the Third Amendment to the Partner Agreement between each Partnership and the Participant, dated as of December 17, 2021, as may be further amended, supplemented or restated from time to time.

# **Interim Distributions**

Any Class P-4 Unit that has satisfied a Class P Performance Condition but not yet met the Class P Service Condition (as such terms are defined above) ("Eligible Units") shall have a notional right to any distributions made on Class A Units ("Distributions"); provided, that any

Distributions payable with respect to such Class P-4 Units shall be paid to the Participant by issuing to him a number of Class P-4 Units equal to (x) the aggregate Distributions payable with respect to the Eligible Units divided by (y) the Fair Market Value of a Class A Share on the date (or the immediately preceding trading day as determined by the Partnerships in their discretion) on which Distributions are otherwise paid to holders of Class A Units (any such newly issued Class P-4 Units, "Dividend Equivalent P Units"). Dividend Equivalent P Units will be subject to the same Class P Service Conditions as the Eligible Units and shall only become vested if, when and to the extent such underlying Eligible Units vest. No Class P-4 Units shall have rights to Distributions with a record date prior to the date on which such Class P-4 Units have satisfied a Class P Performance Condition.

# Vesting (General)

The Class P-4 Units shall vest as specified above upon the satisfaction of both the Class P Service Condition and the applicable Class P Performance Condition (each date on which both the Class P Service Condition and the applicable Class P Performance Condition have been met with respect to any Class P-4 Unit, a "Vesting Date"; provided, that, except as otherwise set forth in this Award Agreement, you remain an Active Individual LP through the applicable Vesting Date (and have not resigned or provided notice of your resignation on or before such date); provided, further, that any Class P-4 Unit that has not vested as of last day of the Class P Performance Period shall be forfeited automatically. Notwithstanding anything to the contrary in the LPAs, the Performance Condition of the Class P-4 Units may be satisfied at any time (including, for the avoidance of doubt, prior to the Service Condition being satisfied).

## **Treatment upon Withdrawal**

Notwithstanding anything to the contrary in the LPAs, (x) upon a Withdrawal for any reason, you shall retain all Class P-4 Units that have met the Service Condition and Performance Condition and (y) any unvested Class P-4 Units shall be treated as follows:

- *Withdrawal for Cause; Withdrawal due to Resignation.* If you are subject to a Withdrawal for Cause or a Withdrawal due to Resignation (as such terms are defined in the 2018 Partner Agreement), all of the then-unvested Class P-4 Units shall be forfeited and cancelled as of the date of such Withdrawal.
- Withdrawal without Cause. If you are subject to a Withdrawal without Cause (as defined in the 2018 Partner Agreement), the Service
  Condition shall be deemed to be satisfied with respect to a number of additional Class P-4 Unit equal to (x) the number of Class P-4 Units,
  multiplied by the number of months from the Date of Grant through the date of such Withdrawal, divided by sixty (60) (the "Covered Units"),
  plus (y) the number of Class P-4 Units less the number of Covered Units, which difference is then multiplied by fifty percent (50%), less
  (z) the number of Class P-4 Units that had, prior to such Withdrawal, satisfied the Service Condition. The portion of the Class P-4 Units that
  have satisfied, or been deemed to have satisfied, the Service Condition (but not yet satisfied the Performance

Condition) as of the date of such Withdrawal shall remain outstanding and eligible to vest upon satisfaction of the Performance Condition until the second anniversary of the effective date of such Withdrawal; <u>provided</u>, that any unvested Class P-4 Units that have not satisfied the Performance Condition on or prior to the earlier of (A) such second anniversary or (B) the last day of the Performance Period shall be forfeited.

Death or Disability. In the event you cease to be an Active Individual LP due to your death or Disability, the Service Condition shall be
waived and the Class P-4 Units shall remain outstanding and eligible to vest upon satisfaction of the Performance Condition until the second
anniversary of the date of such death or Disability; provided, that any unvested Class P-4 Units that have not satisfied the Performance
Condition on or prior to the earlier of (A) such second anniversary or (B) the last day of the Performance Period shall be forfeited.

### **Treatment upon Change of Control**

In the event of a Change of Control (as such term is defined in the LPAs), (x) all Class P-4 Units that have met the Service Condition and Performance Condition shall be retained by you and (y) with respect to any unvested Class P-4 Units, the Service Condition shall be waived and the Performance Condition shall be satisfied to the extent that such Change of Control results in achievement of the applicable Total Shareholder Return Threshold set forth in the table above. If the Total Shareholder Return achieved in a Change of Control is determined to be between any of the Total Shareholder Return Thresholds set forth in the table above, the determination of the number of Class P-4 Units that become vested in such Change of Control shall be determined by applying linear interpolation. With respect to any portion of the unvested Class P-4 Units (including any equity received in exchange of such Class P-4 Units) that do not satisfy the applicable Performance Condition in such Change of Control (referred to herein as the "<u>Carryover</u> <u>Units</u>"), (i) 25% of such Carryover Units shall be deemed to have satisfied the applicable Performance Condition immediately prior to such Change of Control and (ii) 75% of the Carryover Units will remain outstanding and eligible to vest on the same terms and conditions as the Class P-4 Units.

#### **Condition to Vesting**

Your rights to any payments or other benefits under this Award Agreement, including the acceleration or waiver of vesting or continued eligibility to become vested in any Class P-4 Units under this Award Agreement, to be paid or provided after you have ceased to be an Active Individual LP for any reason, are conditioned upon (i) your execution and non-revocation of a general release agreement in the form attached as <u>Exhibit A</u> to the LPAs, subject only to revisions necessary to reflect changes in applicable law, and (ii) your complying in all respects with the LPAs (as modified by the 2018 Partner Agreement) including, without limitation, the restrictions regarding Confidentiality, Intellectual Property, Non-Competition, Non-Solicitation, Non-Disparagement, Non-Interference, Short Selling, Hedging Transactions, and Compliance with Policies, set forth in Sections 2.12, 2.13, 2.18, and 2.19 of the LPAs. If the general release is not

executed and effective no later than fifty-three (53) days following your Withdrawal or Special Withdrawal, or if you timely revoke your execution thereof, the Partnerships shall have no further obligations under this Award Agreement, and all Class P-4 Units to the extent not yet vested, if any, shall be forfeited.

## **Other Conditions**

The Class P-4 Units constituting each of your Class P-4 Grants is subject to, and conditional on, your compliance with the conditions specified in the LPAs and, by signing this Award Agreement, you acknowledge (i) your receipt of your Class P Unit Grants described above, (ii) your receipt of the LPAs, and (iii) that the Class P-4 Units are subject to the terms and conditions of the LPAs (as modified by this Award Agreement). For the avoidance of doubt, Class P-4 Common Units will (i) constitute Och-Ziff Operating Group P Units (as such term is defined in the Exchange Agreement, dated as of March 1, 2017, by and among Sculptor Capital Management Inc. and the other parties thereto) and (ii) be entitled to rights set forth in Section 3.1(j)(ii) through 3.1(j) (v) of the LPAs, in each case subject to the terms and conditions as set forth therein.

This Award Agreement may be signed in counterparts and all signed copies of this Award Agreement will together constitute one original. This Award Agreement shall be a "Partner Agreement" (as defined in the LPAs).

\* \* \*

Please sign this Award Agreement in the space provided below to confirm your Class P-4 Unit and return a copy at your earliest convenience.

Acknowledge and agreed:

James Levin

Sculptor Capital LP

By: Sculptor Capital Holding Corporation, *its general partner* 

Name: Dava Ritchea Title: Chief Financial Officer

Sculptor Capital Advisors LP

By: Sculptor Capital Holding Corporation, *its general partner* 

Name: Dava Ritchea Title: Chief Financial Officer

Sculptor Capital Advisors II LP

By: Sculptor Capital Holding Corporation, *its general partner* 

Name: Dava Ritchea Title: Chief Financial Officer

Signature Page to Class P Award Agreement

#### Re: Election re Class P Common Unit

#### Dear Mr. James Levin,

Reference is made to the Amended and Restated Partner Agreement between Sculptor Capital LP and the James Levin (the "Limited Partner,"), dated as of February 16, 2018, the Amended and Restated Partner Agreement between Sculptor Capital Advisors LP and the Limited Partner, dated as of February 16, 2018, and the Amended and Restated Partner Agreement between Sculptor Capital Advisors II LP and the Limited Partner, dated as of February 16, 2018, each as amended by the Omnibus Agreement entered into by and among the Limited Partner and Sculptor Capital LP, Sculptor Capital Advisors LP and Sculptor Capital Advisors II LP (together with Sculptor Capital LP and Sculptor Capital Advisors LP, the "Operating Partnerships"), the Amendment to the Partner Agreement between each of the Operating Partnerships and the Limited Partner, dated as of January 29, 2021 and the Third Amendment to the Partner Agreement between each Operating Partnership and the Limited Partner, dated as of December 17, 2021, as may be further amended, supplemented or restated from time to time (collectively, the "Partner Agreements"). Capitalized terms not otherwise defined herein shall have the meaning ascribed to such term in the Amended and Restated Agreements of Limited Partnership of the Operating Partnerships (collectively, the "LPAS")).

You are being provided with an opportunity to cancel the 1,000,000 existing Class P Units issued to you in 2017 pursuant to the Partner Agreements and receive the following:

- 214,286 performance-based restricted Class A shares of Sculptor Capital Management, Inc. ("<u>Performance Shares</u>"), which award shall be subject to the terms and conditions of a Performance-Based Restricted Share Award Agreement in substantially the form attached hereto as <u>Exhibit A</u>; and
- 285,714 Class P-4 Common Units in each of the Partnerships, which award shall be subject to the terms and conditions of a Class P-4 Common Unit Award Agreement in substantially the form attached hereto as <u>Exhibit B</u>.

If you elect to receive the Performance Shares and Class P-4 Common Units as described above, the previously granted Class P Common Units shall be forfeited for no consideration and the Performance Shares and Class P-4 Common Units will be granted to you on December 17, 2021. If you elect to not receive the Performance Shares and Class P-4 Common Units, you will retain your existing Class P Common Units, which shall remain subject to the terms and conditions applicable to such award. For the avoidance of doubt, Class P-4 Common Units will (i) constitute Och-Ziff Operating Group P Units (as such term is defined in the Exchange Agreement, dated as of March 1, 2017 (with an award consistent with the terms of the Partner Agreements), by and among Sculptor Capital Management Inc., and the other parties thereto) and (ii) be entitled to rights set forth in Section 3.1(j)(ii) through 3.1(j)(v) of the LPAs, in each case subject to the terms and conditions as set forth therein.

I wish to forfeit my existing Class P Common Units and receive Performance Shares and Class P-4 Common Units described above.

□ I wish to retain my existing Class P Common Units.

This letter agreement embodies the entire agreement between the parties with respect to the election described herein and supersedes all prior communications, agreements and understandings, whether written or oral, with respect to the same. This letter agreement may be executed in one or more counterparts, each of which shall be deemed to be an original, but all of which taken together shall constitute one and the same instrument, and may only be amended or modified by a written instrument signed by each of the parties hereunder. This letter agreement shall be governed by Section 10.4 of each of the LPAs (Applicable Law; Submission to Jurisdiction; Severability).

[Signature page follows]

Please confirm whether you wish to either (x) retain your existing Class P Common Units or (y) forfeit your existing Class P Common Units and receive the Performance Shares and Class P-4 Common Units by completing the above election and returning a copy of this letter agreement to the Operating Partnerships by no later than December 17, 2021. If you do not timely return this letter agreement, you shall be deemed to have elected to retain your existing Class P Common Units.

Acknowledge and agreed:

/s/ James Levin

James Levin

Sculptor Capital LP

By: Sculptor Capital Holding Corporation, *its general partner* 

/s/ Dava Ritchea

Name: Dava Ritchea Title: Chief Financial Officer

Sculptor Capital Advisors LP

By: Sculptor Capital Holding Corporation, *its general partner* 

/s/ Dava Ritchea

Name: Dava Ritchea Title: Chief Financial Officer

Sculptor Capital Advisors II LP

By: Sculptor Capital Holding Corporation, *its general partner* 

/s/ Dava Ritchea

Name: Dava Ritchea Title: Chief Financial Officer

[Signature Page to Class P Election]

#### Exhibit A

# MANAGEMENT SHAREHOLDER VALUE CREATION PLAN PERFORMANCE-BASED RESTRICTED SHARE AWARD AGREEMENT

This CLASS A PERFORMANCE-BASED RESTRICTED SHARE AWARD AGREEMENT (this "<u>Award Agreement</u>"), dated as of December 17, 2021 (the "<u>Date of Grant</u>"), is made by and between Sculptor Capital, LP ("<u>SC</u>"), Sculptor Capital Advisors LP ("<u>SCA</u>"), and Sculptor Capital Advisors II LP ("<u>SCAII</u>," and together with SC and SCA, the "<u>Operating Partnerships</u>"), and James Levin (the "<u>Participant</u>"). Capitalized terms not defined herein shall have the meaning ascribed to them in the Och-Ziff Capital Management Group LLC 2013 Incentive Plan (the "<u>Plan</u>") or, if not defined therein, the Amended and Restated Agreement of Limited Partnership of the applicable Operating Partnership dated as of February 7, 2019 (as amended, modified, supplemented or restated from time to time, the "<u>Partnership Agreements</u>"). Where the context permits, references to any Operating Partnership shall include any successor to such Operating Partnership.

### 1. Grant of Performance Shares.

(a) Subject to all of the terms and conditions of this Award Agreement, the Plan, and the Partner Agreement (as defined below), the Operating Partnerships hereby grant to the Participant 214,286 Class A performance-based Restricted Shares (the "<u>Performance Shares</u>") in Sculptor Capital Management, Inc. (the "<u>Company</u>").

(b) For purposes of this Award Agreement, "<u>Partner Agreement</u>" means the Amended and Restated Partner Agreement between each Operating Partnership and the Participant, dated as of February 16, 2018 and effective as of January 1, 2018, as amended by the Omnibus Agreement entered into by and among the Participant and the Operating Partnerships, dated as of February 7, 2019, the Amendment to the Partner Agreement between each Operating Partnership and the Participant, dated as of June 9, 2020, the Second Amendment to the Partner Agreement between each Operating Partnership and the Participant, dated as of January 29, 2021, and the Third Amendment to the Partner Agreement between each Operating Partnership and the Participant, dated as of December 17, 2021, as may be further amended, supplemented or restated from time to time.

## 2. Vesting of the Performance Shares; Dividends.

(a) The term "<u>vest</u>" as used herein with respect to any Performance Share means the lapsing of the restrictions described herein with respect to such Performance Share. Unless earlier terminated, forfeited, relinquished or expired, the Performance Shares will vest in accordance with the vesting schedule set forth in <u>Exhibit A</u> hereto (the "<u>Vesting Schedule</u>").

(b) Any Performance Shares that have satisfied a Performance Condition (as such term is defined in the Vesting Schedule) shall have such rights with respect to dividends declared by the Company on Class A Shares ("<u>Distributions</u>") as are carried by other Class A Shares; <u>provided</u> that any Distributions payable with respect to

such Performance Shares that have not met the Service Condition (as such term is defined in the Vesting Schedule) ("<u>Eligible Shares</u>") at the time of the payment of such Distributions shall be paid to the Participant by issuing to him a number of Class A Shares equal to (x) the aggregate Distributions payable with respect to the Eligible Shares divided by (y) the Fair Market Value of a Class A Share on the date (or the immediately preceding trading day as determined by the Administrator in its discretion) on which Distributions are otherwise paid to holders of vested Class A Shares (any such newly issued Class A Shares, "<u>Dividend Equivalent Shares</u>"). Dividend Equivalent Shares will be subject to the same Service Conditions as the Eligible Shares and shall only become vested if, when and to the extent such underlying Eligible Shares vest. No Performance Share shall have rights to Distributions declared prior to the date on which such Performance Share has satisfied a Performance Condition.

## 3. Evidence of Ownership of Shares; Restrictions.

(a) Any share certificate or other evidence of ownership of the Performance Shares will be in the name of the Participant but will be held by the Operating Partnerships until such time (if ever) that the Performance Shares vest. The Participant agrees that, upon request of the Operating Partnerships, he will deliver to the Operating Partnerships share powers or other instruments of transfer or assignment, duly endorsed in blank with signature guaranteed, corresponding to each certificate for Performance Shares or distributions thereon. If the Participant shall fail to provide the Operating Partnerships with any such share power or other instrument of transfer or assignment, the Participant hereby irrevocably appoints the Chief Legal Officer of the Operating Partnerships as his attorney-in-fact, which appointment shall be deemed coupled with an interest, to execute and deliver any such power or other instrument which may be necessary to effectuate the transfer of the Performance Shares (or assignment of distributions thereon) on the books and records of the Operating Partnerships.

(b) The Performance Shares may not be sold, assigned, transferred, pledged, hypothecated or otherwise disposed of or encumbered, and shall be subject to a risk of forfeiture until vested in accordance with the terms of the Vesting Schedule and until any additional requirements or restrictions contained in this Award Agreement, the Plan and the Partner Agreement have been otherwise satisfied, terminated or expressly waived by the Operating Partnerships in writing; provided, however, that the foregoing shall not prohibit the assignment or transfer of any Performance Shares to (i) a transferee of the Participant pursuant to the applicable laws of descent and distribution, (ii) a spouse or lineal descendant (whether natural or adopted) of the Participant, or (iii) any Related Trust (as such term is defined in the Partnership Agreements), in each case subject to a risk of forfeiture until vested in accordance with the terms of the Vesting Schedule and until any additional requirements or restrictions contained in this Award Agreement, the Plan and the Partner Agreement have been otherwise satisfied, terminated or expressly waived by the Operating Partnerships in writing.

#### 4. Tax Matters.

(a) As a condition to the grant and vesting of the Performance Shares, the Participant acknowledges and agrees that he is responsible for the payment of all income and employment taxes (and any other applicable taxes) payable in connection with the grant or vesting of, or otherwise in connection with, the Performance Shares. Each Operating Partnership shall have the power and the right to require the Participant to remit to such Operating Partnership such amount as is determined by the Operating Partnership to satisfy all applicable federal, state, and local taxes required by law or regulation to be withheld with respect to any taxable event arising as a result of this Award Agreement. The Participant authorizes each Operating Partnership and its Subsidiaries to withhold such amounts due hereunder from any payments otherwise owed to the Participant, but nothing in this sentence shall be construed as relieving the Participant of any liability for satisfying his obligations under the preceding provisions of this Section.

(b) The Participant acknowledges and agrees that he shall not file, or cause to be filed, an election pursuant to Section 83(b) of the Code with respect to the grant of the Performance Shares.

(c) Promptly following any Vesting Date (as defined below), or earlier date when both the Service Condition and Performance Condition are met (or deemed met), the Operating Partnerships, or the Company, shall have the right to acquire from the Participant Performance Shares at Fair Market Value equal in value to the United States federal, state and local taxes expected to be incurred by the Participant with respect to the vesting of the Performance Shares (upon delivery by the Participant to the Operating Partnerships of such documentation supporting the amount so owed as the Operating Partnerships may reasonably request).

5. <u>Award Agreement Subject to Plan and Partner Agreement</u>. This Award Agreement is made pursuant to all of the provisions of the Plan, which is incorporated herein by this reference, and is intended, and shall be interpreted in a manner, to comply therewith. In the event of any conflict between the provisions of this Award Agreement, the Plan and the provisions of the Partner Agreement, the provisions of this Award Agreement shall govern.

6. <u>No Rights to Continuation of Active Service</u>. Nothing in the Plan or this Award Agreement shall confer upon the Participant any right to continue as a limited partner of, or otherwise in the employ or service of, an Operating Partnership or any of its Subsidiaries or Affiliates, or shall interfere with or restrict the right of an Operating Partnership or its Subsidiaries or Affiliates, as the case may be, to terminate the Participant's active involvement at any time for any reason whatsoever, with or without cause.

7. <u>Governing Law; Submission to Jurisdiction</u>. This Award Agreement shall be governed by, interpreted under, and construed and enforced in accordance with the internal laws, and not the laws pertaining to conflicts or choices of laws, of the State of Delaware applicable to agreements made and to be performed wholly within the State of Delaware. The Participant hereby submits to and accepts for himself and in respect of his property, generally and unconditionally, the exclusive jurisdiction of

the state and federal courts of the State of Delaware for any dispute arising out of or relating to this Award Agreement or the breach, termination or validity thereof. The Participant further irrevocably consents to the service of process out of any of the aforementioned courts in any such action or proceeding by the mailing of copies thereof by certified or registered mail return receipt requested or by receipted courier service to the Participant at the address for the Participant in the books and records of each Operating Partnership.

8. <u>Award Agreement Binding on Successors</u>. The terms of this Award Agreement shall be binding upon the Participant and upon the Participant's heirs, executors, administrators, personal representatives, permitted transferees, assignees and successors in interest, and upon the Operating Partnerships and their respective successors and assignees, subject to the terms of the Plan.

9. <u>No Assignment</u>. Except as expressly set forth in this Award Agreement, neither this Award Agreement nor any rights granted herein shall be assignable by the Participant.

10. <u>Necessary Acts</u>. The Participant hereby agrees to perform all acts, and to execute and deliver any documents that may be reasonably necessary to carry out the provisions of this Award Agreement or that may reasonably be required of the Participant by the Operating Partnerships, including but not limited to all acts and documents related to compliance with federal and/or state securities and/or tax laws.

11. Severability. Should any provision of this Award Agreement be held by a court of competent jurisdiction to be unenforceable, or enforceable only if modified, such holding shall not affect the validity of the remainder of this Award Agreement, the balance of which shall continue to be binding upon the parties hereto with any such modification (if any) to become a part hereof and treated as though contained in this original Award Agreement. Moreover, if one or more of the provisions contained in this Award Agreement shall for any reason be held to be excessively broad as to scope, activity, subject or otherwise so as to be unenforceable, in lieu of severing such unenforceable provision, such provision or provisions shall be construed by the appropriate judicial body by limiting or reducing it or them, so as to be enforceable to the maximum extent compatible with the applicable law as it shall then appear, and such determination by such judicial body shall not affect the enforceability of such provisions or provisions in any other jurisdiction.

12. <u>Entire Award Agreement</u>. This Award Agreement, the Plan and the Partner Agreement contain the entire agreement and understanding among the parties as to the subject matter hereof.

13. <u>Headings</u>. Section headings (including those in <u>Exhibit A</u> attached hereto) are used solely for the convenience of the parties and shall not be deemed to be a limitation upon or descriptive of the contents of any such Section.

14. <u>Counterparts</u>. This Award Agreement may be executed in any number of counterparts, each of which shall be deemed to be an original and all of which together shall be deemed to be one and the same instrument.

15. <u>Amendment</u>. Except as specifically provided in the Partner Agreement, no amendment or modification hereof shall be valid unless it shall be in writing and signed by all parties hereto.

# [SIGNATURE PAGE TO FOLLOW]

# SCULPTOR CAPITAL LP

By: Sculptor Capital Holding Corporation, its General Partner

By:

Name: Dava Ritchea

Title: Chief Financial Officer

## SCULPTOR CAPITAL ADVISORS LP

By: Sculptor Capital Holding Corporation, its General Partner

By:

Name: Dava Ritchea

Title: Chief Financial Officer

# SCULPTOR CAPITAL ADVISORS II LP

By: Sculptor Capital Holding Corporation, its General Partner

By:

Name: Dava Ritchea

Title: Chief Financial Officer

The undersigned hereby accepts and agrees to all the terms and provisions of the foregoing Award Agreement.

# PARTICIPANT

Signature

Name: James Levin

Address:



# MANAGEMENT SHAREHOLDER VALUE CREATION PLAN PERFORMANCE-BASED RESTRICTED SHARE AWARD AGREEMENT EXHIBIT A

# 1. General Vesting Schedule.

a. <u>Vesting</u>. The Performance Shares shall vest as specified below upon the satisfaction of both the Service Condition and the applicable Performance Condition (each as defined below) (each date on which both the Service Condition and the applicable Performance Condition have been met with respect to any Performance Share, a "<u>Vesting Date</u>"); provided, that, subject to Section 2 below, the Participant remains an Active Individual LP (as defined in the Partner Agreement) through the applicable Vesting Date (and has not resigned or provided notice of his resignation on or before such date); provided, further, that any Performance Share that has not vested as of the seventh anniversary of the Date of Grant (the period from the Date of Grant through the seventh anniversary thereof, the "Performance Period") shall be forfeited automatically. The Performance Condition may be satisfied at any time prior to the end of the Performance Period (including, for the avoidance of doubt, prior to the Service Condition being satisfied).

b. <u>Service Condition</u>. The "<u>Service Condition</u>" shall be satisfied as to one-third of the Performance Shares on each of the third, fourth and fifth anniversaries of the Date of Grant (each date, a "<u>Service Condition Date</u>") (with the number of Performance Shares pursuant to which the Service Condition is satisfied on the first two Service Condition Dates being rounded to the nearest whole share and the Service Condition being satisfied as to 100% of the Performance Shares on the fifth anniversary of the Date of Grant); <u>provided</u>, that, subject to Section 2 below, the Participant remains an Active Individual LP (as defined in the Partner Agreement) through the applicable Service Condition Date (and has not resigned or provided notice of his resignation on or before such date).

c. <u>Performance Condition</u>. The "<u>Performance Condition</u>" shall be satisfied as to the percentage of Performance Shares set forth below on the date on which the threshold Total Shareholder Return specified below has been achieved during the Performance Period.

Total Shareholder <u>Return Threshold</u>	Percentage of Performance Shares
25%	33.3%
39%	33.3%
53%	33.4%

## d. Definitions.

i. "<u>Average Share Price</u>" for any period shall mean the average closing price of a Class A Share reported on the New York Stock Exchange (or any other national securities exchange on which the Class A Shares are then listed) for the trading days that occur during such period. ii. "<u>Reference Price</u>" for a Class A Share means the greater of (A) twenty-four dollars (\$24) and (B) the Average Share Price for the trading days between January 1, 2021 and the Date of Grant.

iii. "<u>Total Shareholder Return</u>" for a Class A Share as of any date means a fraction, (i) the numerator of which is the sum of (A) the increase in the Average Share Price for the previous 60 calendar days compared to the Reference Price as of the Date of Grant and (B) the aggregate amount of distributions made in respect of one Class A Share after the Date of Grant, and (ii) the denominator of which is the Reference Price as of the Date of Grant, subject to any equitable adjustments for stock splits and other capitalization changes. The "Total Shareholder Return" for any Class A Share shall not take into account more than \$4.00 (subject to any equitable adjustments for stock splits and other capitalization changes) of aggregate distributions per Class A Share during the period beginning on the Date of Grant until the end of the Distribution Holiday (as defined in the Partner Agreement).

2. <u>Termination upon Withdrawal</u>. Upon a Withdrawal for any reason, (x) all Performance Shares that have met the Service Condition and the Performance Condition shall be retained by the Participant and (y) any unvested Performance shares shall be treated as follows:

a. *Withdrawal for Cause; Withdrawal due to Resignation*. If the Participant is subject to a Withdrawal for Cause or a Withdrawal due to Resignation (as such terms are defined in the Partner Agreement), all of the then-unvested Performance Shares then held by the Participant shall be forfeited as of the date of such Withdrawal.

b. *Withdrawal without Cause*. If the Participant is subject to a Withdrawal without Cause (as defined in the Partner Agreement), the Service Condition shall be deemed to be satisfied with respect to a number of additional Performance Shares equal to (x) the number of Performance Shares (*i.e.*, 214,286), multiplied by the number of months from the Date of Grant through the date of such Withdrawal, divided by sixty (60) (the "<u>Covered Shares</u>"), plus (y) the number of Performance Shares less the number of Covered Shares, which difference is then multiplied by 50%, less (z) the number of Performance Shares that had, prior to such Withdrawal, satisfied the Service Condition. The portion of the Performance Shares that have satisfied, or been deemed to have satisfied, the Service Condition (but have not yet satisfied the Performance Condition) as of the date of such Withdrawal shall remain outstanding and eligible to vest upon satisfaction of the Performance Condition until the second anniversary of the effective date of such Withdrawal; <u>provided</u>, that any unvested Performance Shares that have not satisfied the Performance Condition on or prior to the earlier of (A) such second anniversary or (B) the last day of the Performance Period shall be forfeited.

c. *Death or Disability*. In the event the Participant ceases to be an Active Individual LP due to his death or Disability (as defined in the Partnership Agreements), the Service Condition shall be waived and the Performance Shares shall remain outstanding and eligible to vest upon satisfaction of the Performance Condition until the second anniversary of the date of

such death or Disability; provided, that any unvested Performance Shares that have not satisfied the Performance Condition on or prior to the earlier of (A) such second anniversary or (B) the last day of the Performance Period shall be forfeited.

3. <u>Change of Control</u>. The provisions of Section 11 of the Plan shall not apply to the Performance Shares. Rather, in the event of a Change of Control (as such term is defined in the Partnership Agreements), (x) all Performance Shares that have met the Service Condition and the Performance Condition shall be retained by the Participant and (y) with respect to any unvested Performance Shares, the Service Condition shall be waived and the Performance Condition shall be satisfied to the extent that such Change of Control results in achievement of the applicable Total Shareholder Return Threshold set forth in the table above. If the Total Shareholder Return achieved in a Change of Control is determined to be between any of the Total Shareholder Return Thresholds set forth in the table above, the determination of the number of Performance Shares that become vested in such Change of Control shall be determined by applying linear interpolation. With respect to any portion of the unvested Performance Shares (including any equity received in exchange of such Performance Shares) that do not satisfy the applicable Performance Condition in such Change of Control (referred to herein as the "<u>Carryover Shares</u>"), (i) 25% of such Carryover Shares shall be deemed to have satisfied the applicable Performance Condition immediately prior to such Change of Control and become fully vested and (ii) 75% of the Carryover Shares will remain outstanding and eligible to vest on the same terms and conditions as the Performance Shares.

4. <u>Continued Compliance with Restrictive Covenants; Release</u>. The Participant's rights to any payments or other benefits under this Award Agreement, including the acceleration or continuation of any vesting of any Performance Shares under this Award Agreement, to be paid or provided after the Participant has ceased to be an Active Individual LP for any reason, are conditioned upon (i) the Participant's execution and non-revocation of a general release agreement in the form attached as <u>Exhibit A</u> to the Partnership Agreements, subject only to revisions necessary to reflect changes in applicable law, and (ii) the Participant complying in all respects with the Partnership Agreements (as modified by the Partner Agreement) including, without limitation, the restrictions regarding Confidentiality, Intellectual Property, Non-Competition, Non-Solicitation, Non-Disparagement, Non-Interference, Short Selling, Hedging Transactions, and Compliance with Policies, set forth in Sections 2.12, 2.13, 2.18, and 2.19 of the Partnership Agreements. If the general release is not executed and effective no later than fifty-three (53) days following the Participant's Withdrawal or Special Withdrawal pursuant to Section 8.3(g) of the Partnership Agreements, or if the Participant timely revokes his execution thereof, the Operating Partnerships shall have no further obligations under this Award Agreement to the Participant, and all Performance Shares then held by the Participant, if any, shall be forfeited.

### Exhibit B

### Form of Class P-4 Common Units

### **Class P-4 Common Unit Award Agreement**

December 17, 2021

To James Levin:

Dear James:

We are pleased to confirm that you have been awarded a conditional grant of Class P-4 Common Units (the "<u>Class P-4 Units</u>") in each of Sculptor Capital, LP ("<u>SCA</u>"), Sculptor Capital Advisors LP ("<u>SCA</u>"), and Sculptor Capital Advisors II LP ("<u>SCAII</u>," and together with SC and SCA, the "<u>Partnerships</u>"), in each case, pursuant to the limited partnership agreement of the applicable Partnership (such limited partnership agreements, the "<u>LPAs</u>") (your "<u>Class P-4 Grants</u>"). Capitalized terms used in this Award Agreement (this "<u>Award Agreement</u>") and not defined herein will have the meaning assigned to them in the LPAs.

Your Class P-4 Grants shall be conditionally issued to you by the Partnerships in the numbers specified below and effective as of the date of grant specified below:

### **Class P-4 Grants:**

(1) SC Class P-4 Units: 285,714 Class P-4 Units in SC

(2) SCA Class P-4 Units: 285,714 Class P-4 Units in SCA

(3) SCAII Class P-4 Units: 285,714 Class P-4 Units in SCAII

Date of Grant: December 17, 2021

### **Certain Defined Terms**

Notwithstanding anything to the contrary in the LPAs, the following defined terms shall apply to your Class P-4 Units:

"Cause" for purposes of these Class P-4 Units shall have the meaning ascribed to such term in the 2018 Partner Agreement.

"<u>Class P Service Condition</u>" or "<u>Service Condition</u>" shall be satisfied as to one-third of the Class P-4 Units on each of the third, fourth and fifth anniversaries of the Date of Grant (each date, a "<u>Service Condition Date</u>") (with the number of Class P-4 Units pursuant to which the Service Condition is satisfied on the first two Service Condition Dates being rounded to the nearest whole unit and the Service Condition being satisfied as to 100% of the Class P-4 Units on the fifth anniversary of the Date of Grant); <u>provided</u>, that, except as otherwise contemplated in this Award Agreement, you remain an Active Individual LP through the applicable Service Condition Date (and you have not resigned or provided notice of your resignation on or before such date). "Class P Performance Condition" or "Performance Condition" shall be satisfied as to the percentage of Class P-4 Units set forth below on the date on which the Total Shareholder Return specified below has been achieved during the Class P Performance Period.

Total Shareholder Return Threshold	Percentage of Class P-4 Units
66%	25%
80%	25%
94%	25%
108%	25%

"Class P Performance Period" means the period beginning on the Date of Grant and ending on the seventh anniversary of the Date of Grant.

"<u>Reference Price</u>" means the greater of (x) twenty-four dollars (\$24) and (y) the Average Share Price for the trading days between January 1, 2021 and the Date of Grant.

"Total Shareholder Return" means, as of any date, a fraction, (i) the numerator of which is the sum of (A) the increase in the Average Share Price for the previous 60 calendar days compared to the Reference Price as of the Date of Grant and (B) the aggregate amount of distributions made in respect of one Class A Share after the Date of Grant, and (ii) the denominator of which is the Reference Price, subject to any equitable adjustments for stock splits and other capitalization changes. The "Total Shareholder Return" for any Class P-4 Unit shall not take into account more than \$4.00 (subject to any equitable adjustments for stock splits and other capitalization changes) of aggregate distributions per Class A Share during the period beginning on the Recapitalization Date until the end of the Distribution Holiday.

"2018 Partner Agreement" shall mean the Amended and Restated Partner Agreement between each Partnership and the Participant, dated as of February 16, 2018 and effective as of January 1, 2018, as amended by the Omnibus Agreement entered into by and among the Participant and the Partnerships, dated as of February 7, 2019, the Amendment to the Partner Agreement between each Partnership and the Participant, dated as of June 9, 2020 and the Second Amendment to the Partner Agreement between each Partnership and the Participant, dated as of January 29, 2021, and the Third Amendment to the Partner Agreement between each Partnership and the Participant, 2011, as may be further amended, supplemented or restated from time to time.

### **Interim Distributions**

Any Class P-4 Unit that has satisfied a Class P Performance Condition but not yet met the Class P Service Condition (as such terms are defined above) ("<u>Eligible Units</u>") shall have a notional right to any distributions made on Class A Units ("<u>Distributions</u>"); <u>provided</u>, that any Distributions payable with respect to such Class P-4 Units shall be paid to the Participant by issuing to him a number of Class P-4 Units equal to (x) the aggregate Distributions payable with respect to the Eligible Units divided by (y) the Fair Market Value of a Class A Share on the date (or the immediately preceding trading day as determined by the Partnerships in their discretion) on which Distributions are otherwise paid to holders of Class A Units (any such newly issued Class P-4 Units, "<u>Dividend Equivalent P Units</u>"). Dividend Equivalent P Units will be subject to the same Class P Service Conditions as the Eligible Units and shall only become vested if, when and to the extent such underlying Eligible Units vest. No Class P-4 Units shall have rights to Distributions with a record date prior to the date on which Service Condition.

## Vesting (General)

The Class P-4 Units shall vest as specified above upon the satisfaction of both the Class P Service Condition and the applicable Class P Performance Condition (each date on which both the Class P Service Condition and the applicable Class P Performance Condition have been met with respect to any Class P-4 Unit, a "Vesting Date"; provided, that, except as otherwise set forth in this Award Agreement, you remain an Active Individual LP through the applicable Vesting Date (and have not resigned or provided notice of your resignation on or before such date); provided, further, that any Class P-4 Unit that has not vested as of last day of the Class P Performance Period shall be forfeited automatically. Notwithstanding anything to the contrary in the LPAs, the Performance Condition of the Class P-4 Units may be satisfied at any time (including, for the avoidance of doubt, prior to the Service Condition being satisfied).

## **Treatment upon Withdrawal**

Notwithstanding anything to the contrary in the LPAs, (x) upon a Withdrawal for any reason, you shall retain all Class P-4 Units that have met the Service Condition and Performance Condition and (y) any unvested Class P-4 Units shall be treated as follows:

- *Withdrawal for Cause; Withdrawal due to Resignation.* If you are subject to a Withdrawal for Cause or a Withdrawal due to Resignation (as such terms are defined in the 2018 Partner Agreement), all of the then-unvested Class P-4 Units shall be forfeited and cancelled as of the date of such Withdrawal.
- *Withdrawal without Cause*. If you are subject to a Withdrawal without Cause (as defined in the 2018 Partner Agreement), the Service Condition shall be deemed to be satisfied with respect to a number of additional Class P-4 Unit equal to (x) the number of Class P-4 Units, multiplied by the number of months from the Date of Grant through the date of such Withdrawal, divided by sixty (60) (the "<u>Covered Units</u>"), plus (y) the number of Class P-4

Units less the number of Covered Units, which difference is then multiplied by fifty percent (50%), less (z) the number of Class P-4 Units that had, prior to such Withdrawal, satisfied the Service Condition. The portion of the Class P-4 Units that have satisfied, or been deemed to have satisfied, the Service Condition (but not yet satisfied the Performance Condition) as of the date of such Withdrawal shall remain outstanding and eligible to vest upon satisfaction of the Performance Condition until the second anniversary of the effective date of such Withdrawal; provided, that any unvested Class P-4 Units that have not satisfied the Performance Condition on or prior to the earlier of (A) such second anniversary or (B) the last day of the Performance Period shall be forfeited.

*Death or Disability.* In the event you cease to be an Active Individual LP due to your death or Disability, the Service Condition shall be waived and the Class P-4 Units shall remain outstanding and eligible to vest upon satisfaction of the Performance Condition until the second anniversary of the date of such death or Disability; <u>provided</u>, that any unvested Class P-4 Units that have not satisfied the Performance Condition on or prior to the earlier of (A) such second anniversary or (B) the last day of the Performance Period shall be forfeited.

### **Treatment upon Change of Control**

In the event of a Change of Control (as such term is defined in the LPAs), (x) all Class P-4 Units that have met the Service Condition and Performance Condition shall be retained by you and (y) with respect to any unvested Class P-4 Units, the Service Condition shall be waived and the Performance Condition shall be satisfied to the extent that such Change of Control results in achievement of the applicable Total Shareholder Return Threshold set forth in the table above. If the Total Shareholder Return achieved in a Change of Control is determined to be between any of the Total Shareholder Return Thresholds set forth in the table above, the determination of the number of Class P-4 Units that become vested in such Change of Control shall be determined by applying linear interpolation. With respect to any portion of the unvested Class P-4 Units (including any equity received in exchange of such Class P-4 Units) that do not satisfy the applicable Performance Condition in such Change of Control (referred to herein as the "<u>Carryover Units</u>"), (i) 25% of such Carryover Units shall be deemed to have satisfied the applicable Performance Condition immediately prior to such Change of Control and (ii) 75% of the Carryover Units will remain outstanding and eligible to vest on the same terms and conditions as the Class P-4 Units.

## **Condition to Vesting**

Your rights to any payments or other benefits under this Award Agreement, including the acceleration or waiver of vesting or continued eligibility to become vested in any Class P-4 Units under this Award Agreement, to be paid or provided after you have ceased to be an Active Individual LP for any reason, are conditioned upon (i) your execution and non-revocation of a general release agreement in the form attached as <u>Exhibit A</u> to the LPAs, subject only to revisions necessary to reflect changes in applicable law, and (ii) your complying in all respects with the

LPAs (as modified by the 2018 Partner Agreement) including, without limitation, the restrictions regarding Confidentiality, Intellectual Property, Non-Competition, Non-Solicitation, Non-Disparagement, Non-Interference, Short Selling, Hedging Transactions, and Compliance with Policies, set forth in Sections 2.12, 2.13, 2.18, and 2.19 of the LPAs. If the general release is not executed and effective no later than fifty-three (53) days following your Withdrawal or Special Withdrawal, or if you timely revoke your execution thereof, the Partnerships shall have no further obligations under this Award Agreement, and all Class P-4 Units to the extent not yet vested, if any, shall be forfeited.

## **Other Conditions**

The Class P-4 Units constituting each of your Class P-4 Grants is subject to, and conditional on, your compliance with the conditions specified in the LPAs and, by signing this Award Agreement, you acknowledge (i) your receipt of your Class P Unit Grants described above, (ii) your receipt of the LPAs, and (iii) that the Class P-4 Units are subject to the terms and conditions of the LPAs (as modified by this Award Agreement). For the avoidance of doubt, Class P-4 Common Units will (i) constitute Och-Ziff Operating Group P Units (as such term is defined in the Exchange Agreement, dated as of March 1, 2017, by and among Sculptor Capital Management Inc. and the other parties thereto) and (ii) be entitled to rights set forth in Section 3.1(j)(ii) through 3.1(j) (v) of the LPAs, in each case subject to the terms and conditions as set forth therein.

This Award Agreement may be signed in counterparts and all signed copies of this Award Agreement will together constitute one original. This Award Agreement shall be a "Partner Agreement" (as defined in the LPAs).

\* \* \*

Please sign this Award Agreement in the space provided below to confirm your Class P-4 Unit and return a copy at your earliest convenience.

Acknowledge and agreed:

## James Levin

Sculptor Capital LP

By: Sculptor Capital Holding Corporation, *its general partner* 

Name: Dava Ritchea Title: Chief Financial Officer

Sculptor Capital Advisors LP

By: Sculptor Capital Holding Corporation, *its general partner* 

Name: Dava Ritchea Title: Chief Financial Officer

Sculptor Capital Advisors II LP

By: Sculptor Capital Holding Corporation, *its general partner* 

Name: Dava Ritchea Title: Chief Financial Officer

## Sculptor Capital Management, Inc. Clawback Policy

If any "covered person" is found by a majority of the Board of Directors to have either (1) engaged in willful misconduct (by act or omission) or (2) failed to take action with respect to willful misconduct of others of which they were or reasonably should have been aware, that resulted in a level of achievement of a performance-based compensation measure being met, the Board may recover from such person(s) the amount of performance-based compensation awarded over what should have been awared absent the willful misconduct. A majority of the Board, in consultation with any experts as the Board deems necessary, is similarly required to determine the amount subject to clawback.

"Covered person" shall be deemed to be all EMDs.

This policy supplements (1) application of the clawback provisions found in Sarbanes-Oxley Section 404 and any other applicable laws and regulatory rules, (2) clawback provisions in company governing documents applicable to breaches of restrictive covenants, and (3) any clawback provisions that exist in any particular employment agreement.

# Subsidiaries of the Registrant\*

The following were significant subsidiaries of the Registrant as of December 31, 2021:

Name	Jurisdiction of Incorporation or Organization
Sculptor Capital Holding Corporation	Delaware
Sculptor Capital LP	Delaware
Sculptor Capital Advisors LP	Delaware
Sculptor Capital Advisors II LP	Delaware
Sculptor Capital II LP	Delaware
Sculptor Credit Opportunities Overseas Fund GP, LP	Cayman Islands
Sculptor SC GP, LP	Delaware
Sculptor Loan Management LP	Delaware
Sculptor Europe Loan Management Limited	United Kingdom
Sculptor Capital Management Europe Limited	United Kingdom
Sculptor Credit Opportunities Fund GP, LP	Delaware
Sculptor Real Estate Advisors LP	Delaware
Sculptor Real Estate Capital II LP	Delaware
Sculptor CLO Management LLC	Delaware
Sculptor Real Estate Capital III LP	Delaware
Sculptor Real Estate Credit Capital LP	Delaware
Sculptor Structured Products Overseas Fund II GP, LP	Cayman Islands
Sculptor Structured Products Fund II GP, LP	Delaware
Sculptor Real Estate LP	Delaware
Sculptor Capital Management Hong Kong Limited	Hong Kong

\* The Names of additional subsidiaries have been omitted because the unnamed subsidiaries, considered in the aggregate as a single subsidiary, would not constitute a significant subsidiary.

## **Consent of Independent Registered Public Accounting Firm**

We consent to the incorporation by reference in the following Registration Statements:

- 1. Registration Statement (Form S-8 No. 333-147356) pertaining to the Och-Ziff Capital Management Group LLC 2007 Equity Incentive Plan,
- 2. Registration Statement (Form S-8 No. 333-217819) pertaining to the Och-Ziff Capital Management Group LLC 2013 Incentive Plan,
- 3. Registration Statement (Form S-8 No. 333-188461) pertaining to the Och-Ziff Capital Management Group LLC 2013 Incentive Plan,
- 4. Registration Statement (Form S-8 No. 333-188459) pertaining to the Och-Ziff Capital Management Group LLC Amended and Restated 2007 Equity Incentive Plan,
- 5. Registration Statement (Form S-8 No. 333-155315) pertaining to the Och-Ziff Capital Management Group LLC Amended and Restated 2007 Equity Incentive Plan,
- 6. Registration Statement (Form S-8 No. 333-231458) pertaining to the Och-Ziff Capital Management Group Inc. 2013 Incentive Plan, as amended, and
- 7. Registration Statement (Form S-3 No. 333-238477) of Sculptor Capital Management, Inc.;

of our reports dated February 25, 2022, with respect to the consolidated financial statements of Sculptor Capital Management, Inc. and the effectiveness of internal control over financial reporting of Sculptor Capital Management, Inc. included in this Annual Report (Form 10-K) of Sculptor Capital Management, Inc. for the year ended December 31, 2021.

New York, New York February 25, 2022 /s/ Ernst & Young LLP

### Certificate of Chief Executive Officer pursuant to Rule 13a-14(a)/Rule 15d-14(a) under the Securities Exchange Act of 1934.

#### I, James S. Levin, certify that:

- 1. I have reviewed this Annual Report on Form 10-K of Sculptor Capital Management, Inc.;
- 2. Based on my knowledge, this report does not contain any untrue statement of a material fact or omit to state a material fact necessary to make the statements made, in light of the circumstances under which such statements were made, not misleading with respect to the period covered by this report;
- 3. Based on my knowledge, the financial statements, and other financial information included in this report, fairly present in all material respects the financial condition, results of operations and cash flows of the registrant as of, and for, the periods presented in this report;
- 4. The registrant's other certifying officer(s) and I are responsible for establishing and maintaining disclosure controls and procedures (as defined in Exchange Act Rules 13a-15(e) and 15d-15(e)) and internal control over financial reporting (as defined in Exchange Act Rules 13a-15(f) and 15d-15(f)) for the registrant and have:
  - Designed such disclosure controls and procedures, or caused such disclosure controls and procedures to be designed under our supervision, to ensure that material information relating to the registrant, including its consolidated subsidiaries, is made known to us by others within those entities, particularly during the period in which this report is being prepared;
  - b. Designed such internal control over financial reporting, or caused such internal control over financial reporting to be designed under our supervision, to provide reasonable assurance regarding the reliability of financial reporting and the preparation of financial statements for external purposes in accordance with generally accepted accounting principles;
  - c. Evaluated the effectiveness of the registrant's disclosure controls and procedures and presented in this report our conclusions about the effectiveness of the disclosure controls and procedures, as of the end of the period covered by this report based on such evaluation; and
  - d. Disclosed in this report any change in the registrant's internal control over financial reporting that occurred during the registrant's most recent fiscal quarter (the registrant's fourth fiscal quarter in the case of an annual report) that has materially affected, or is reasonably likely to materially affect, the registrant's internal control over financial reporting; and
- 5. The registrant's other certifying officer(s) and I have disclosed, based on our most recent evaluation of internal control over financial reporting, to the registrant's auditors and the audit committee of the registrant's board of directors (or persons performing the equivalent functions):
  - a. All significant deficiencies and material weaknesses in the design or operation of internal control over financial reporting which are reasonably likely to adversely affect the registrant's ability to record, process, summarize and report financial information; and
  - b. Any fraud, whether or not material, that involves management or other employees who have a significant role in the registrant's internal control over financial reporting.

Date: February 25, 2022

/s/ James S. Levin		
Name:	James S. Levin	
Title:	Chief Executive Officer, Chief Investment Officer,	

Executive Managing Director and Director

### Certificate of Chief Financial Officer pursuant to Rule 13a-14(a)/Rule 15d-14(a) under the Securities Exchange Act of 1934.

## I, Dava Ritchea, certify that:

- 1. I have reviewed this Annual Report on Form 10-K of Sculptor Capital Management, Inc.;
- 2. Based on my knowledge, this report does not contain any untrue statement of a material fact or omit to state a material fact necessary to make the statements made, in light of the circumstances under which such statements were made, not misleading with respect to the period covered by this report;
- 3. Based on my knowledge, the financial statements, and other financial information included in this report, fairly present in all material respects the financial condition, results of operations and cash flows of the registrant as of, and for, the periods presented in this report;
- 4. The registrant's other certifying officer(s) and I are responsible for establishing and maintaining disclosure controls and procedures (as defined in Exchange Act Rules 13a-15(e) and 15d-15(e)) and internal control over financial reporting (as defined in Exchange Act Rules 13a-15(f) and 15d-15(f)) for the registrant and have:
  - a. Designed such disclosure controls and procedures, or caused such disclosure controls and procedures to be designed under our supervision, to ensure that material information relating to the registrant, including its consolidated subsidiaries, is made known to us by others within those entities, particularly during the period in which this report is being prepared;
  - b. Designed such internal control over financial reporting, or caused such internal control over financial reporting to be designed under our supervision, to provide reasonable assurance regarding the reliability of financial reporting and the preparation of financial statements for external purposes in accordance with generally accepted accounting principles;
  - c. Evaluated the effectiveness of the registrant's disclosure controls and procedures and presented in this report our conclusions about the effectiveness of the disclosure controls and procedures, as of the end of the period covered by this report based on such evaluation; and
  - d. Disclosed in this report any change in the registrant's internal control over financial reporting that occurred during the registrant's most recent fiscal quarter (the registrant's fourth fiscal quarter in the case of an annual report) that has materially affected, or is reasonably likely to materially affect, the registrant's internal control over financial reporting; and
- 5. The registrant's other certifying officer(s) and I have disclosed, based on our most recent evaluation of internal control over financial reporting, to the registrant's auditors and the audit committee of the registrant's board of directors (or persons performing the equivalent functions):
  - a. All significant deficiencies and material weaknesses in the design or operation of internal control over financial reporting which are reasonably likely to adversely affect the registrant's ability to record, process, summarize and report financial information; and
  - b. Any fraud, whether or not material, that involves management or other employees who have a significant role in the registrant's internal control over financial reporting.

Date: February 25, 2022

/s/ Dava Ritchea	
Name:	Dava Ritchea
Title:	Chief Financial Officer and
	Executive Managing
	Director

Certification pursuant to 18 U.S.C. Section 1350, as adopted pursuant to Section 906 of the Sarbanes-Oxley Act of 2002.

This certification is provided pursuant to 18 U.S.C. Section 1350, as adopted pursuant to Section 906 of the Sarbanes-Oxley Act of 2002, and accompanies the Annual Report on Form 10-K (the "Form 10-K") for the year ended December 31, 2021, of Sculptor Capital Management, Inc. (the "Company").

We, James S. Levin and Dava Ritchea, the Chief Executive Officer and Chief Financial Officer, respectively, of the Company certify that, to the best of our knowledge:

- i. The Form 10-K fully complies with the requirements of Section 13(a) or Section 15(d) of the Securities Exchange Act of 1934 (15 U.S.C. 78m(a) or 78o(d)); and
- ii. The information contained in the Form 10-K fairly presents, in all material respects, the financial condition and results of operations of the Company.
- Date: February 25, 2022

Date: February 25, 2022

/s/ James	S. Levin
Name:	James S. Levin
Title:	Chief Executive Officer, Chief Investment Officer, Executive Managing Director and Director
/s/ Dava	Ritchea
Name:	Dava Ritchea
Title:	Chief Financial Officer and Executive Managing Director

The foregoing certification is being furnished solely pursuant to 18 U.S.C. § 1350 and is not being filed as part of the Form 10-K or as a separate disclosure document.